



OLA



Overall



Vehicle Type



Revenue



Cancellation



Ratings

Date

7/1/2024



7/30/2024



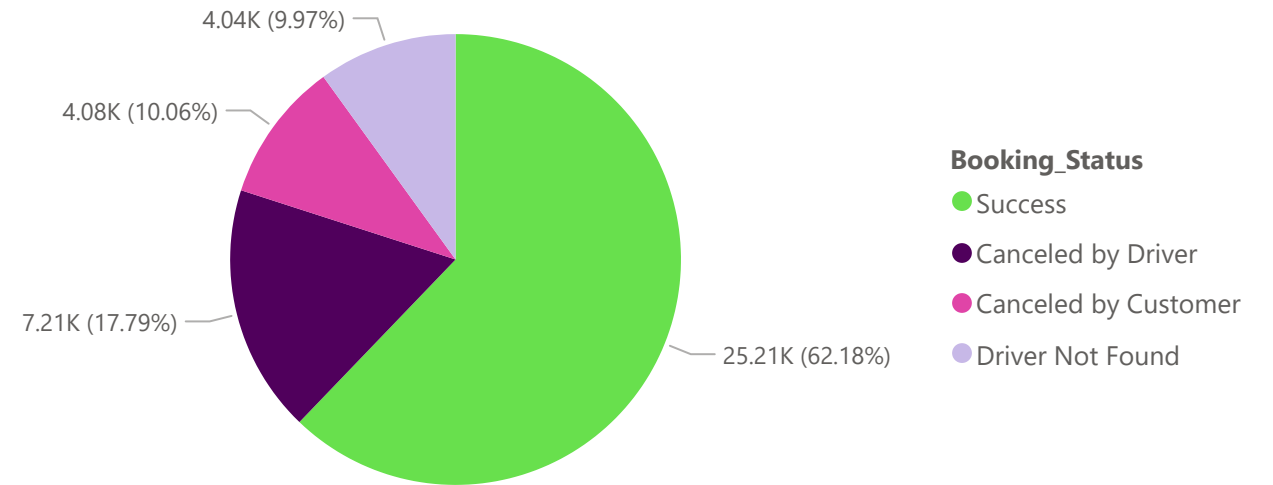
Total Bookings

40539

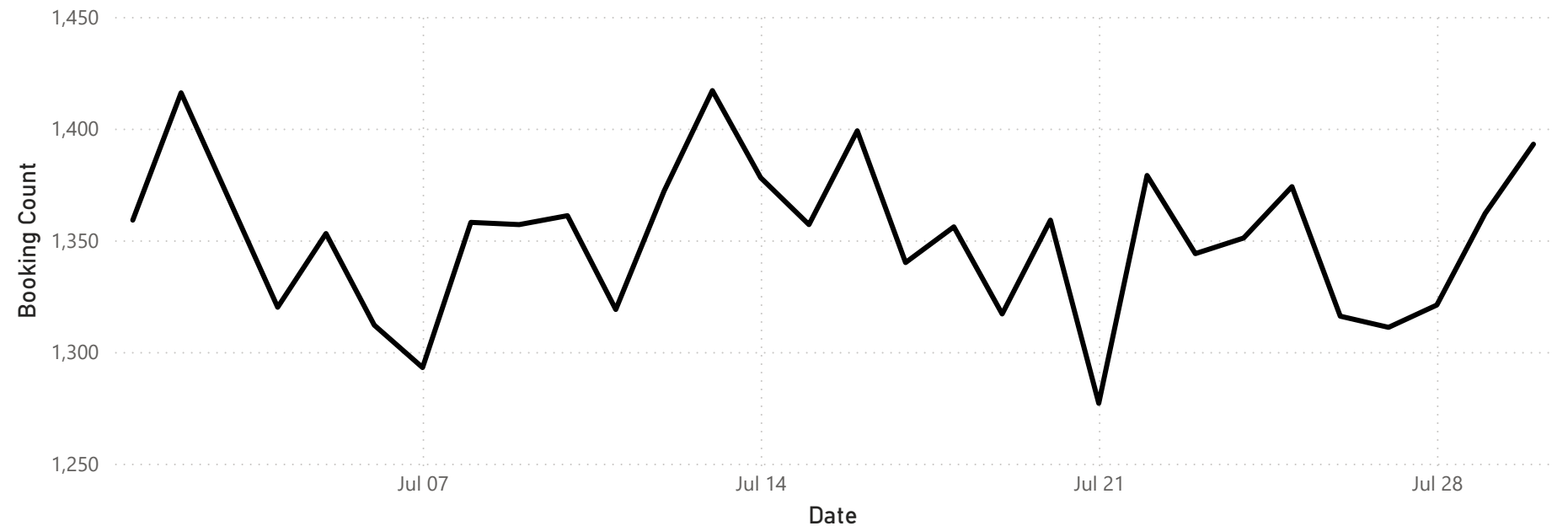
Total Booking Value

14M

Booking Status Breakdown



Ride Voulme Over Time





Overall



Vehicle Type



Revenue



Cancellation



Ratings

7/2/2024



7/30/2024



Vehicle Type	Total Booking Value	Success Booking Value	Avg. Distance Travelled	Total Distance Travelled
 Prime Sedan	3.18M	1.98M	24.71	87K
 Prime SUV	3.07M	3.07M	15.28	87K
 Prime Plus	3.00M	1.85M	24.84	83K
 Mini	2.97M	1.84M	24.88	84K
 Auto	3.01M	1.89M	10.02	35K
 Bike	3.10M	1.94M	25.25	90K
 E-Bike	3.10M	1.91M	25.07	90K



OLA



Overall



Vehicle Type



Revenue

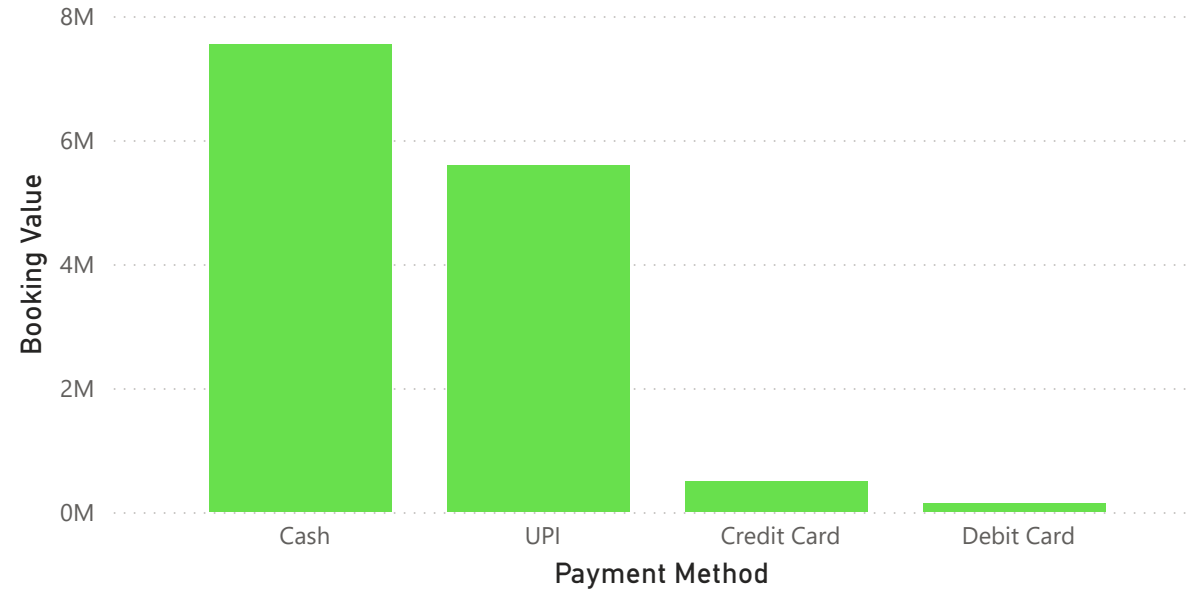


Cancellation



Ratings

Revenue by Payment Method



Date

7/1/2024



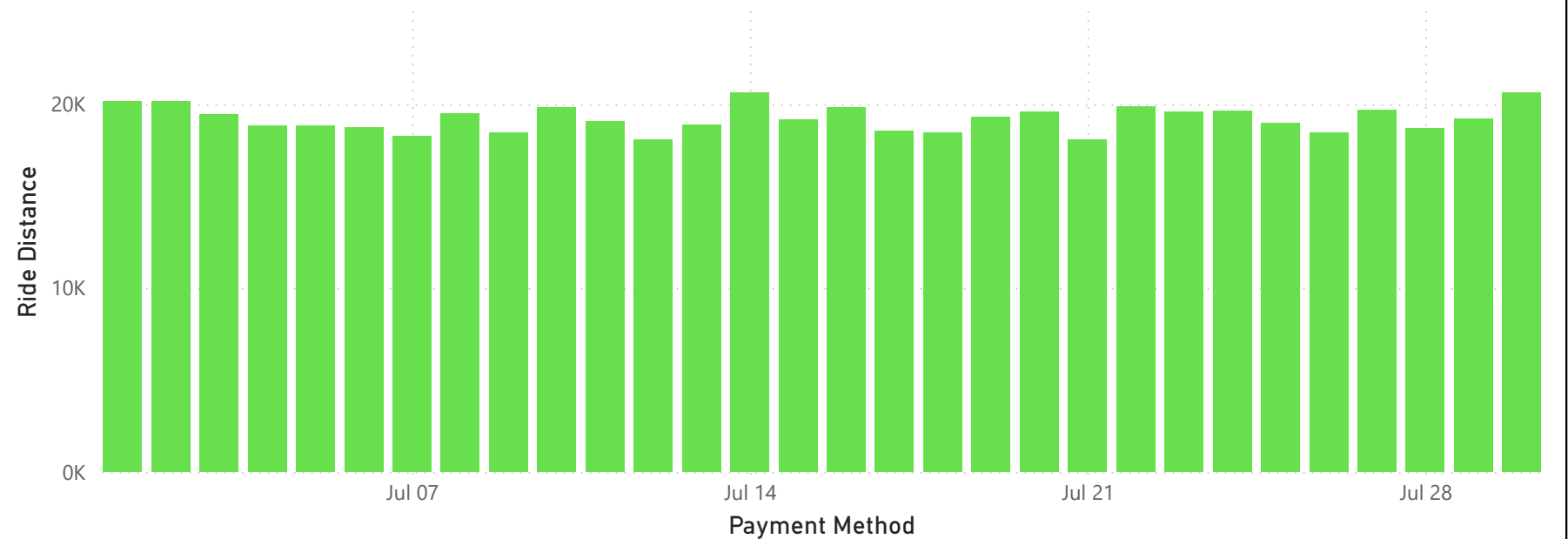
7/30/2024

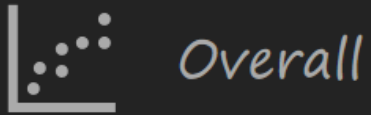


Top 5 Customers

Customer_ID	Sum of Booking_Value
CID159493	3748
CID219102	3783
CID688426	3760
CID792698	4457
CID836942	3757
Total	19505

Revenue by Payment Method





Overall



Vehicle Type



Revenue



Cancellation



Ratings

Date

7/1/2024



7/30/2024



Total Bookings

40539

Succeded Bookings

25207

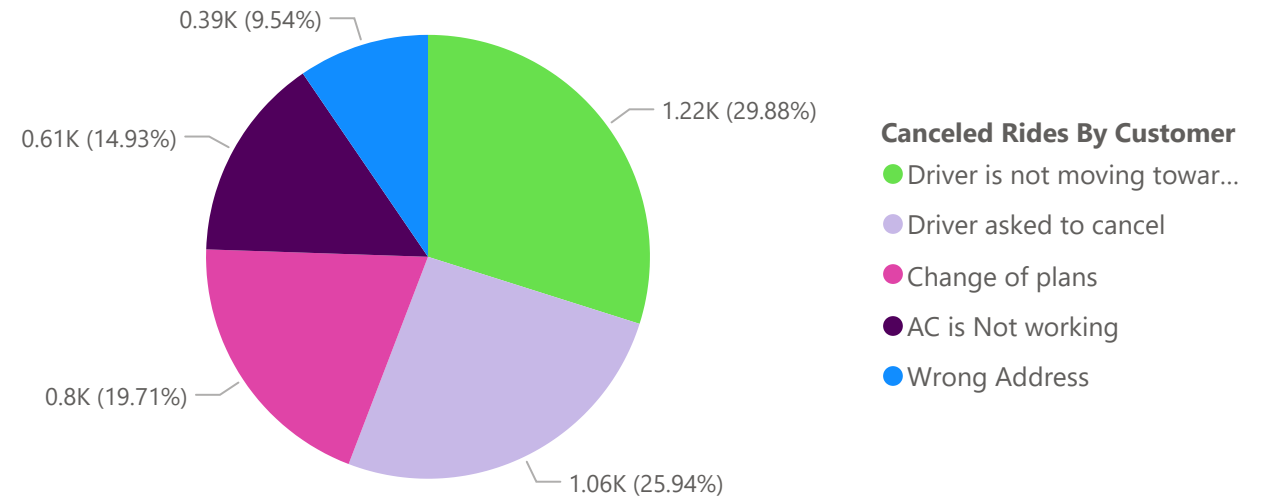
Cancelled Bookings

11291

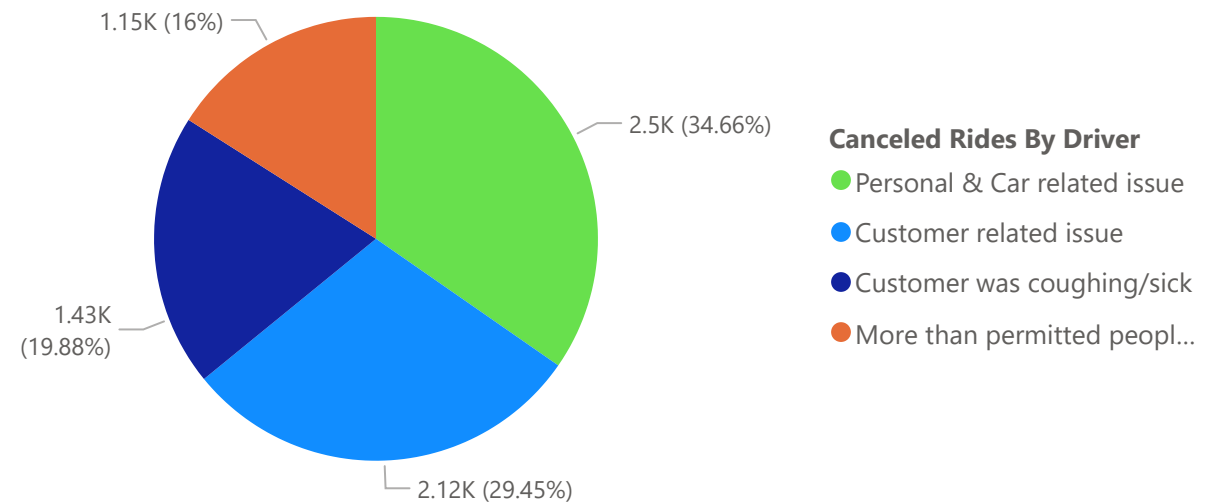
Cancellation Rate

27.85

Cancelled Rides By Customers



Cancelled Rides By Drivers





Overall



Vehicle Type



Revenue



Cancellation



Ratings

Date

7/1/2024



7/30/2024



Driver Ratings

 Prime Sedan	 Prime SUV	 Prime Plus	 Mini	 Auto	 Bike	 E-Bike
4.00	4.01	4.01	3.99	3.99	3.98	4.02

Customer Ratings

 Prime Sedan	 Prime SUV	 Prime Plus	 Mini	 Auto	 Bike	 E-Bike
3.99	3.99	4.00	4.01	4.00	3.98	3.99