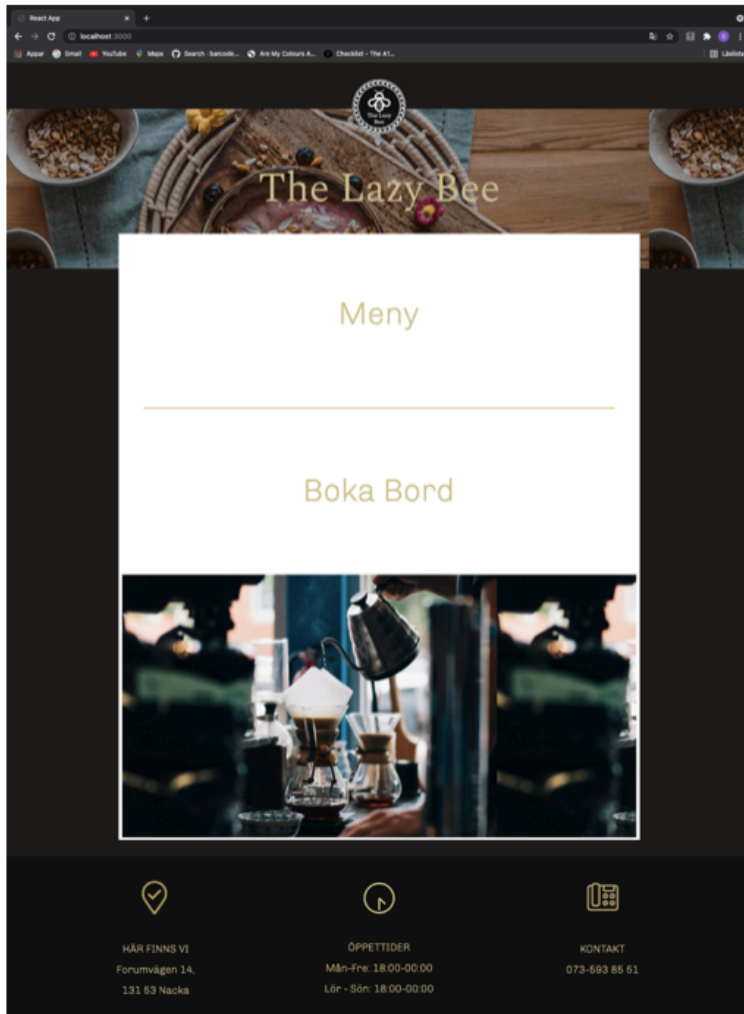
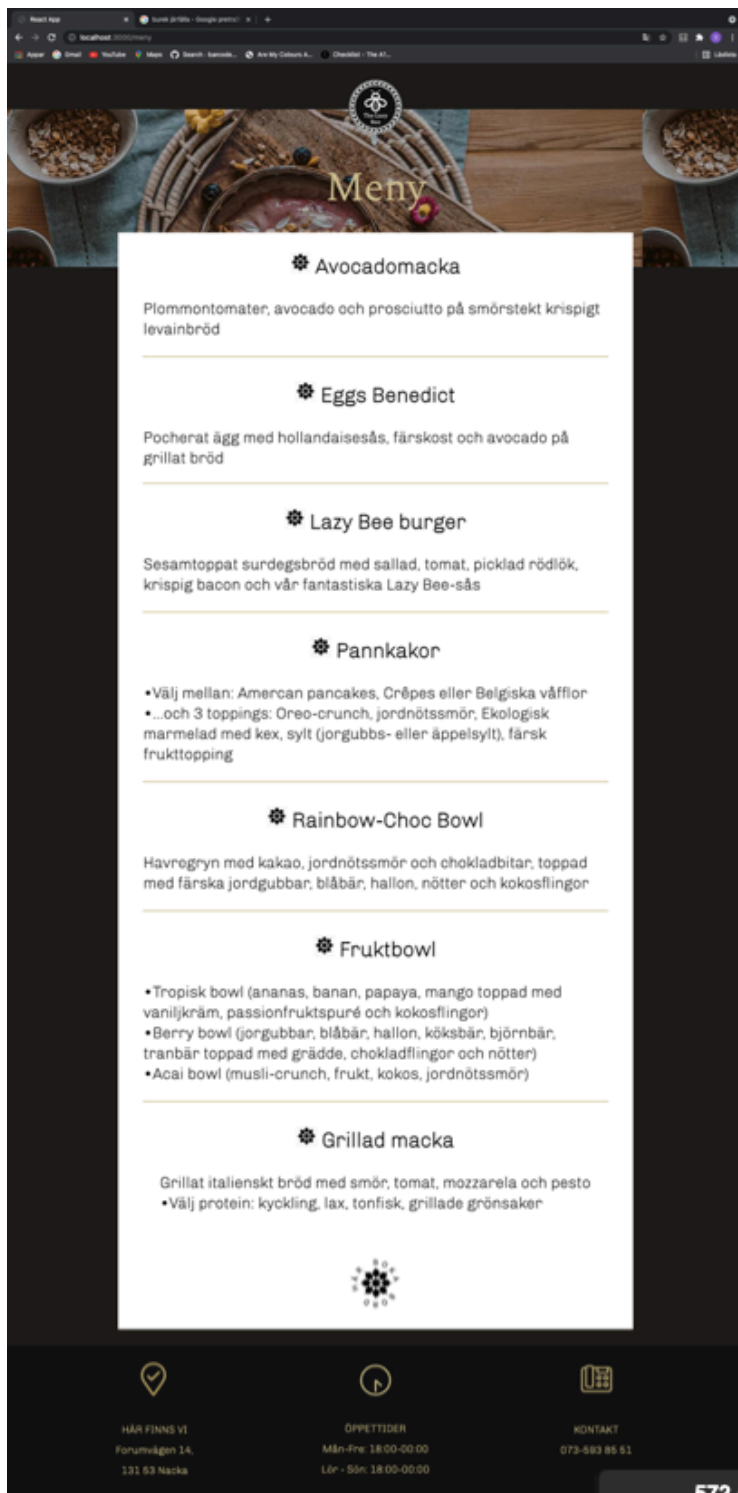


Code documentation for The Lazy Bee project



LANDINGPAGE

This is The Lazy Bee landing page where you will see The Lazy Bee logo that is spinning when touched and it is even link that leads to this main page from all the other pages in this application(see examples below). Meny and Boka Bord buttons are links that lead you to the Menu and Table booking as they describe. You can also see the header that is same at all pages and dynamic so it just changes name of page you are looking at. Footer is at the end of page and shows information about the restaurant: where you can find it, its open hours and contact number.



MENU PAGE

When you click on Meny button on start page you will come to a page where you can read the menu as well as click on spinning button that will lead you to page for table booking.

TABLE BOOKING PAGE

This is a table booking page. Button to go on to confirmation of booking table is disabled until guest doesn't choose number of guests, date and time of arrival.

When guest chooses number of persons that are visiting, date and time, button becomes darker and starts spinning when touched. In this moment guest can click the button that will lead him to page for confirmation of booking where he can enter his personal information.

Antal: 3 Datum: 2021-09-17 Tid: 18:00

Förnamn*

Efternamn*

Email*

Telefon*

Allergener/Önskemål

*Vänligen fyll i alla obligatoriska fält

HÄR FINNS VI
 Forumvägen 14,
 131 63 Nacka

ÖPPETTIDER
 Mån-Fre: 18:00-00:00
 Lör - Sön: 18:00-00:00

KONTAKT
 073-593 85 61

GUEST INFO BOOKING PAGE

On this page guest can fill out the form where he can write his name, last name, email, phone number, and any message or allergy notice he has. Confirm booking button is disabled until guest doesn't fill in all fields in valid form.

Antal: 3 Datum: 2021-09-17 Tid: 18:00

Förnamn*

Efternamn*

 Please enter your lastname

Email*

 Invalid email address

Telefon*

 Invalid phone number

Allergener/Önskemål

*Vänligen fyll i alla obligatoriska fält

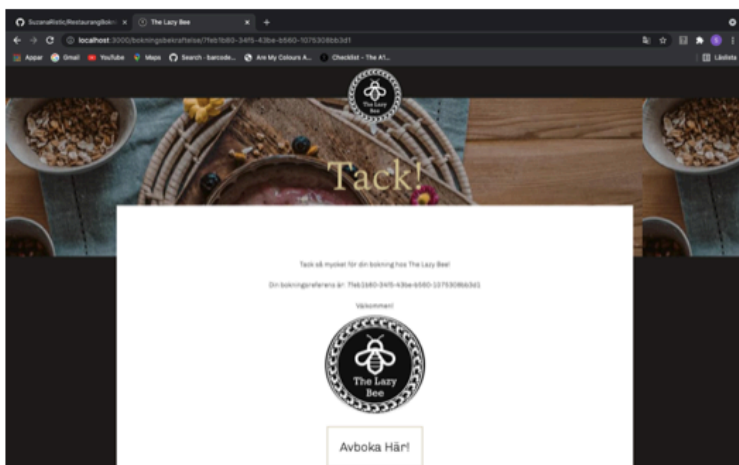
HÄR FINNS VI
 Forumvägen 14,
 131 63 Nacka

ÖPPETTIDER
 Mån-Fre: 18:00-00:00
 Lör - Sön: 18:00-00:00

KONTAKT
 073-593 85 61

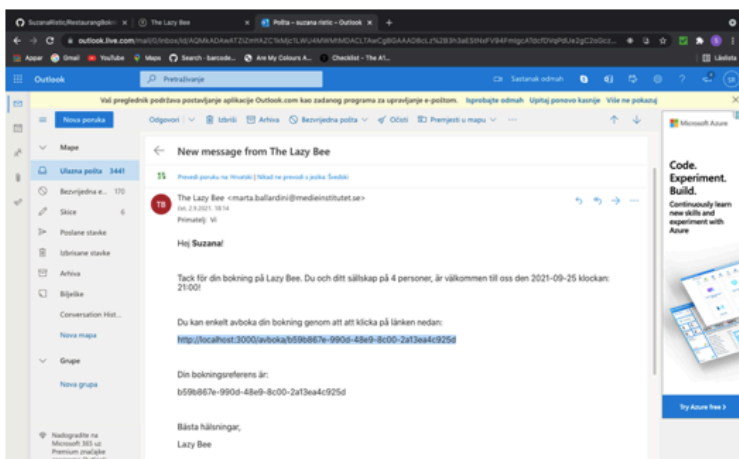
Validation can be seen if guest fills invalid information to given fields. Button is still disabled until all required field are filled correctly.

When all required fields are filled with needed information then button becomes black and starts spinning when touched which gives you opportunity to confirm booking. When this button is pressed booking is saved into database and can be seen by admin.



CONFIRMATION PAGE

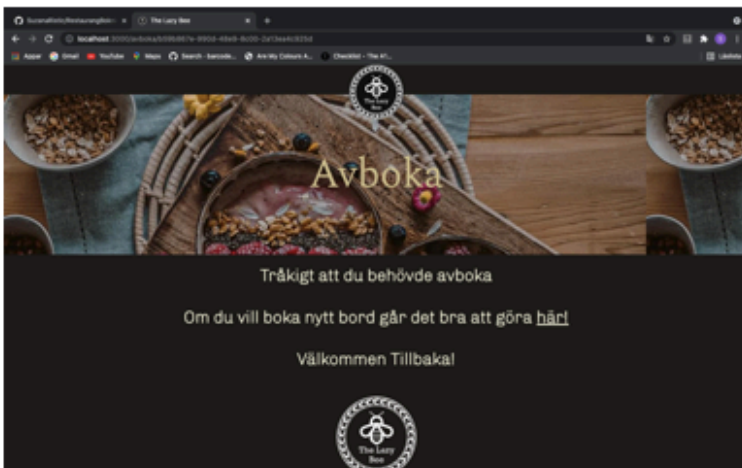
This is a confirmation page where guest can see confirmation for his booking which he gets at his mail as well(see picture below). Guest can both cancel booking by pressing "Avboka här" button as well as following link that he got at his email. Both "Avboka här" button and link will lead him to page where he confirms cancellation of booking



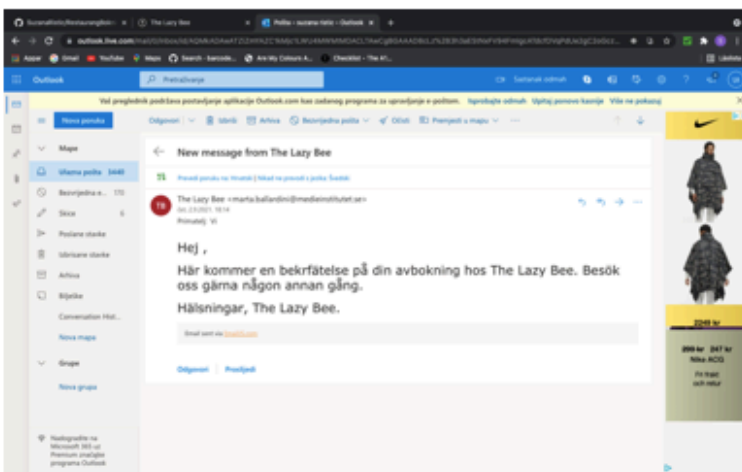


CONFIRM CANCELATION PAGE

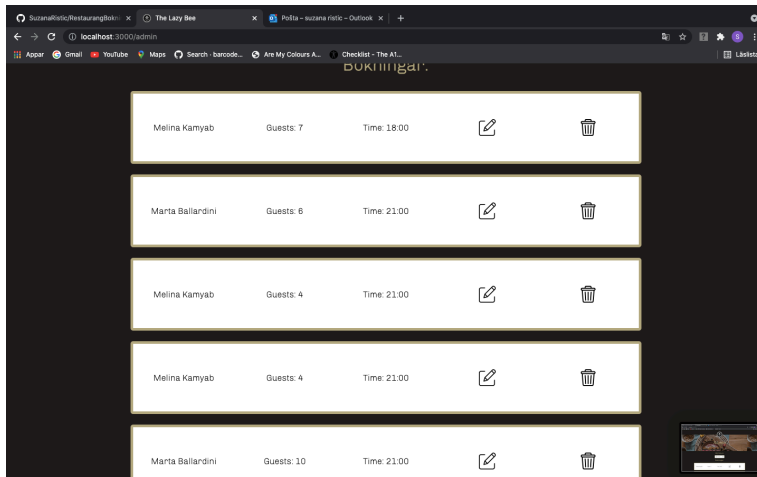
At this point guest can choose if he wants to cancel booking. If pressed no (nej) he will be led to start page, and if pressed yes he will get email that confirms cancellation as well as message for that on the screen. See pictures below.



If pressed here(här) link guest will be led to table booking page.

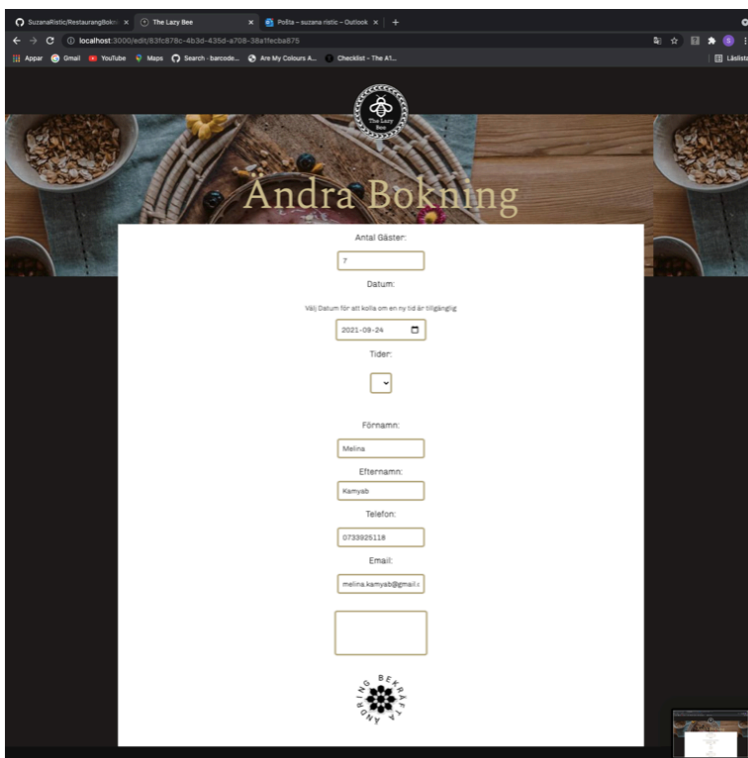


Email that confirms cancellation



ADMIN ROUTE PAGE

To get to this page you need to go to the admin route. Here you can see all the bookings that are saved on database. You can also choose to go do edit booking page by clicking on edit button or to delete booking completely. These buttons also directly update bookings in database.



EDIT BOOKING AS ADMIN PAGE

At this page you can edit booking as admin, and change everything from number of people, date, time and information about guest. By clicking confirm changes 'bekr�fta �ndring' you save new information to database.