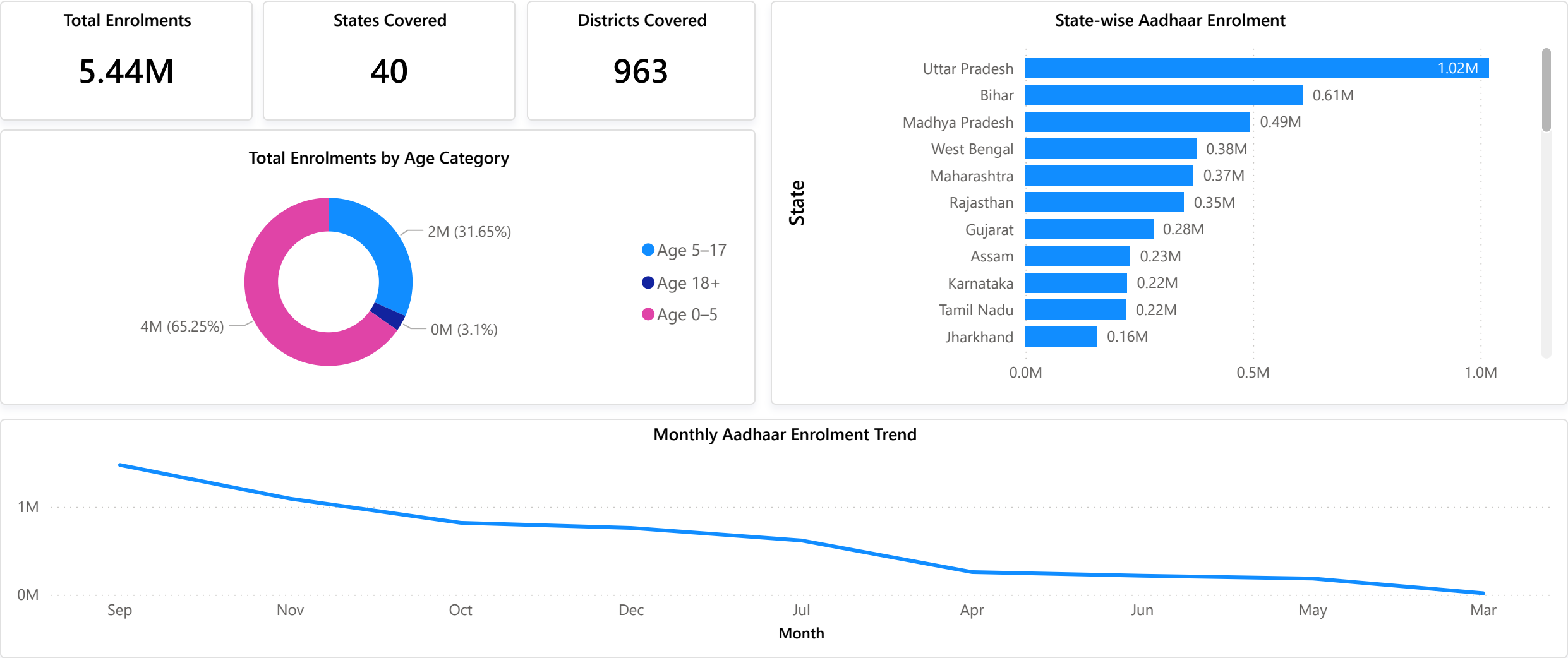




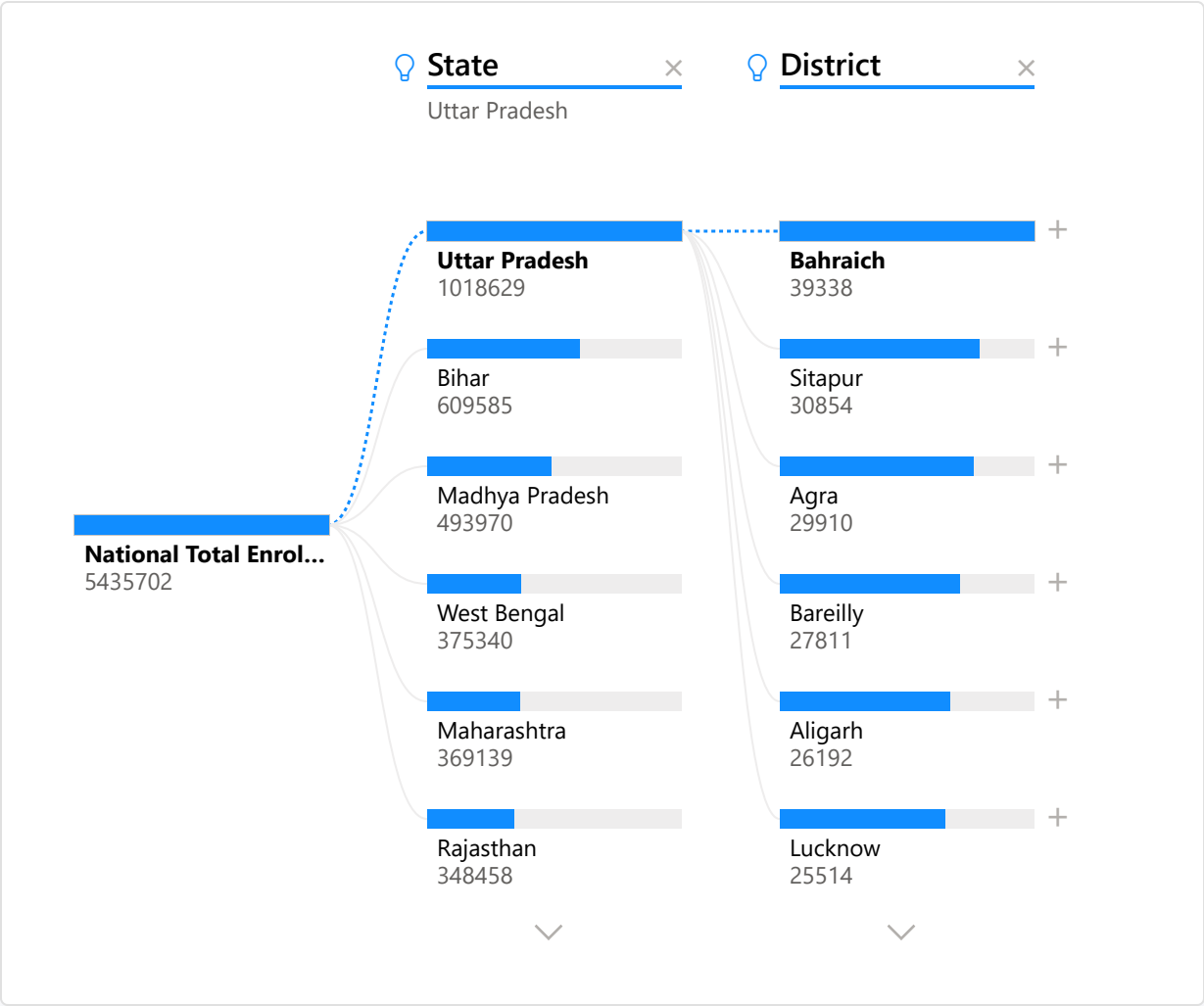
Aadhaar Enrolment – Executive Summary Dashboard



- ★ **Key Insights**
- **5.44M enrolments** across **49 states & 963 districts**
 - **0-5 age group leads** registrations
 - **Uttar Pradesh** is the top-performing state.
 - **Large regional variation** observed
 - **Enrolments decline** from Sep to Mar.

Data Source: UIDAI Aadhaar Data
Prepared by: Sahil Vats | Power BI

Regional Performance – State & District-wise Aadhaar Enrolment

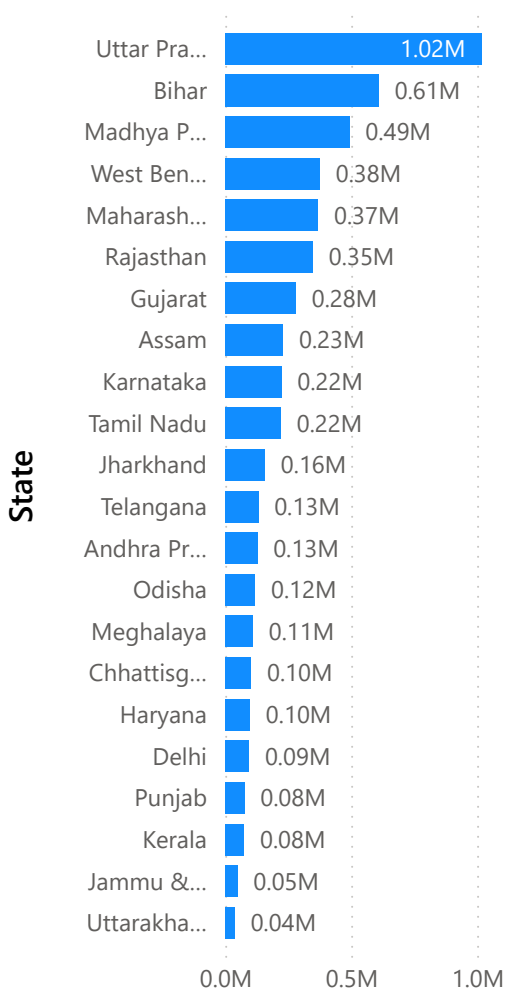


Key Regional Insights:

- Uttar Pradesh leads national enrolments.
- The top 5 states contribute the majority of registrations.
- Significant district-level variation observed
- Targeted interventions needed in low-performing districts

State: All District: All

Top 10 States by Aadhaar Enrolment



District-wise Enrolment Details

| District | Total Enrolment |
|-------------------|-----------------|
| Thane | 43688 |
| Sitamarhi | 42232 |
| Bahraich | 39338 |
| Murshidabad | 35911 |
| South 24 Parganas | 33542 |
| Pune | 31763 |
| Jaipur | 31146 |
| Bengaluru | 30980 |
| Sitapur | 30854 |
| Hyderabad | 30830 |
| West Champaran | 30438 |
| Agra | 29910 |
| East Champaran | 29323 |
| Muzaffarpur | 28855 |
| East Khasi Hills | 28812 |
| North 24 Parganas | 28606 |
| Bareilly | 27811 |
| Aurangabad | 27563 |
| Gaya | 27401 |
| Uttar Dinajpur | 26892 |
| Aligarh | 26192 |
| Madhubani | 25930 |
| Lucknow | 25514 |
| Surat | 25469 |
| Ahmedabad | 25274 |
| Hardoi | 25193 |
| Kanpur Nagar | 24708 |
| Total | 5435702 |

Demographic Analysis – Age-wise Aadhaar Enrolment

4M

Child Enrolment (0-5)

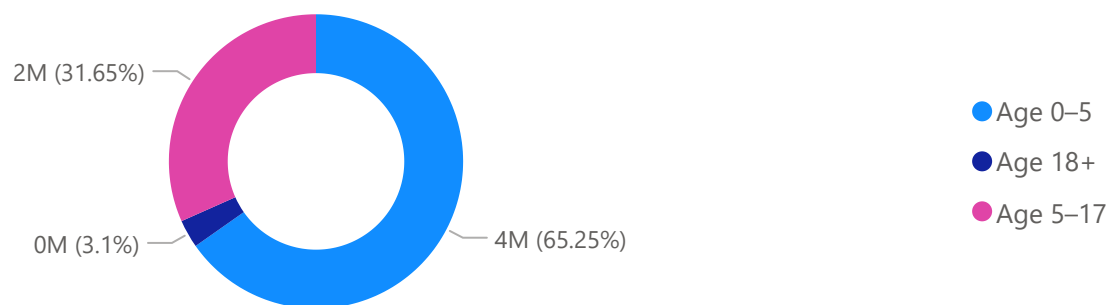
2M

Youth Enrolment (5-17)

168K

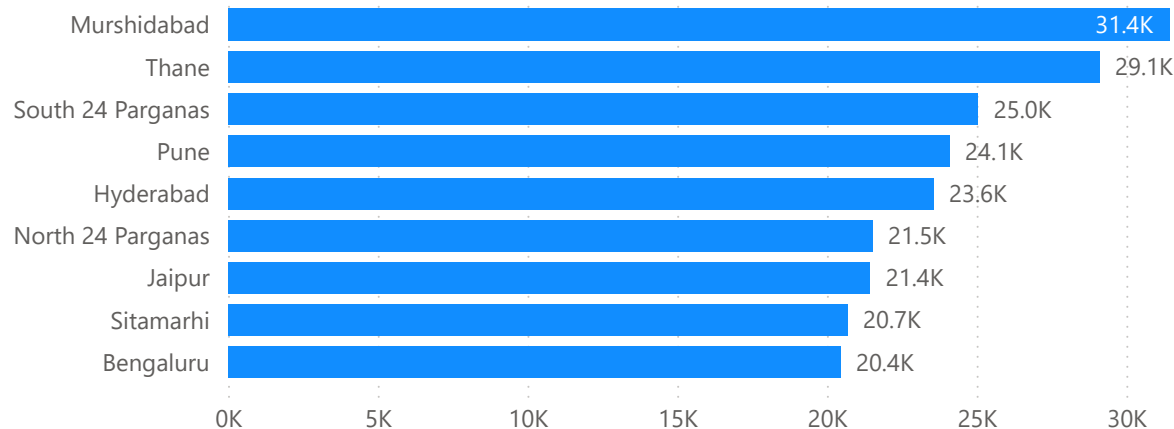
Adult Enrolment (18+)

Aadhaar Enrolment by Age Group

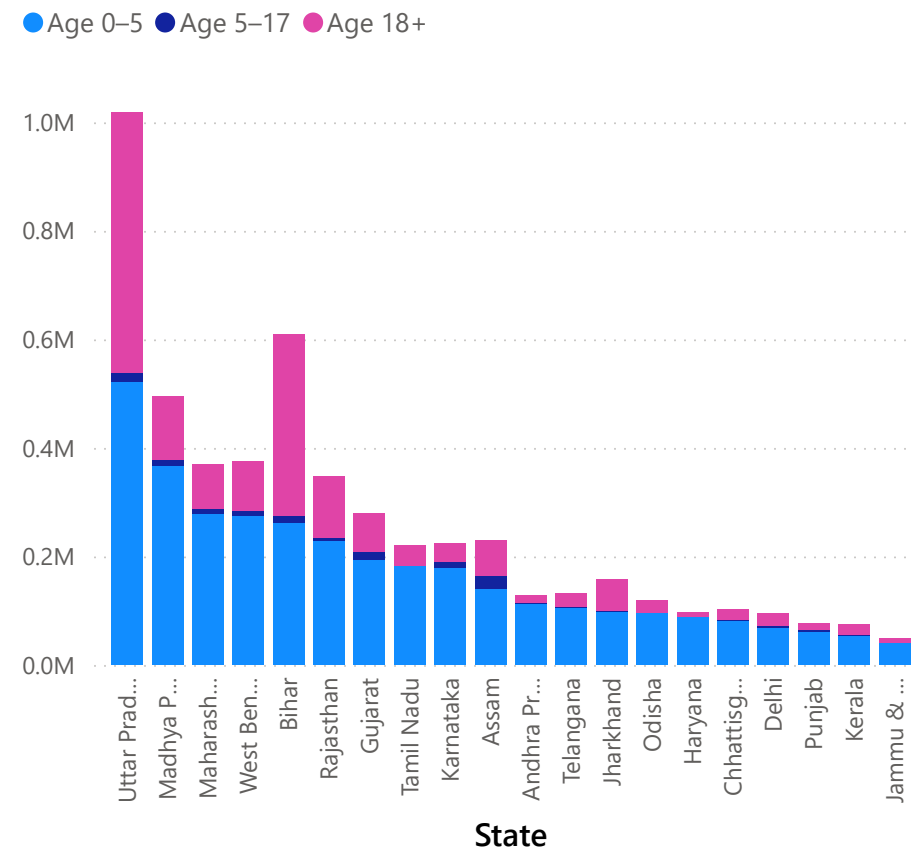


Top Districts – Child (0-5) Aadhaar Enrolment

District



State-wise Age Group Distribution



Key Demographic Insights

- Child (0-5) enrolments form a major share of Aadhaar registrations
- Significant variation exists in child enrolment across districts
- Adult enrolments are comparatively lower, indicating scope for focused drives
- Urban districts dominate high child registrations