

## Lok Sabha Analysis 2019

Gender: Null, FEMALE, Education: Null, 5th Pass, 8th Pa, Total Electors, Top n: 10, Winner: 25, 78, Party: AAM, AAP, ABGP

### Sum of Winner

Total Winners  
539

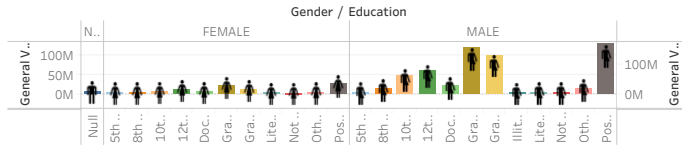
### Count of Criminal Cases

Total Criminal Cases  
2,018

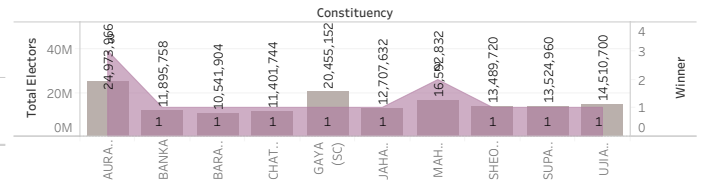
### Sum of Total Votes

Total Voters  
594,240,703

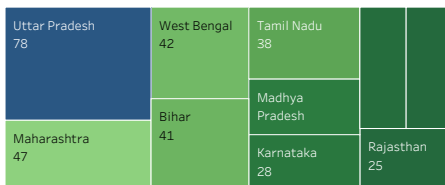
### Sum of General Votes and sum of General Votes for each Education broken down by Gender



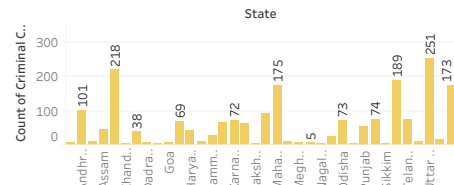
### Total Electors and Winner for each Constituency




### State and sum of Winner



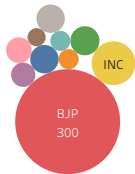
### Count of Criminal Cases for each State



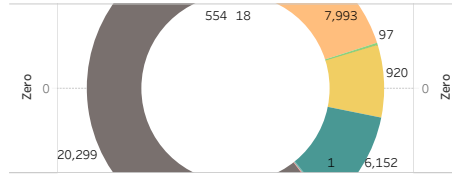
### Sum of General Votes, sum of Zero and sum of Postal Votes for each State



### Party and sum of Winner



### Sum of Zero and sum of Zero



### Sum of Winner broken down by Education vs. Category

Category	Education											
	N..	St..	8t..	1..	1..	D..	G..	Gr..	Ill..	Li..	N..	O..
Null	0											
GENERAL	2	8	35	49	17	##	73	1	1	0	14	96
SC	1	3	8	10	6	18	12	0	1	0	1	25
ST	1	1	2	10	0	11	14	0	0	0	2	14