



AtliQ technologies : HR Analytics

Month

April, 2022

May, 2022

June, 2022

91.83%

Presence%

10.00%

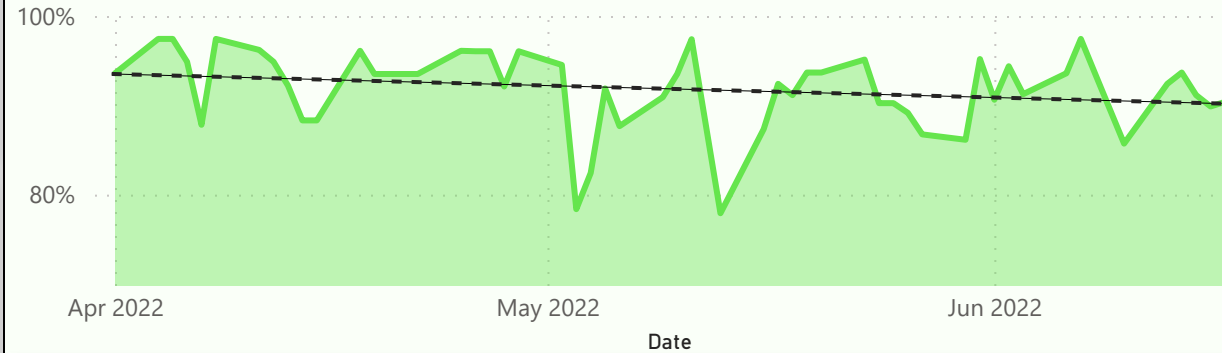
WFH%

1.10%

SL%

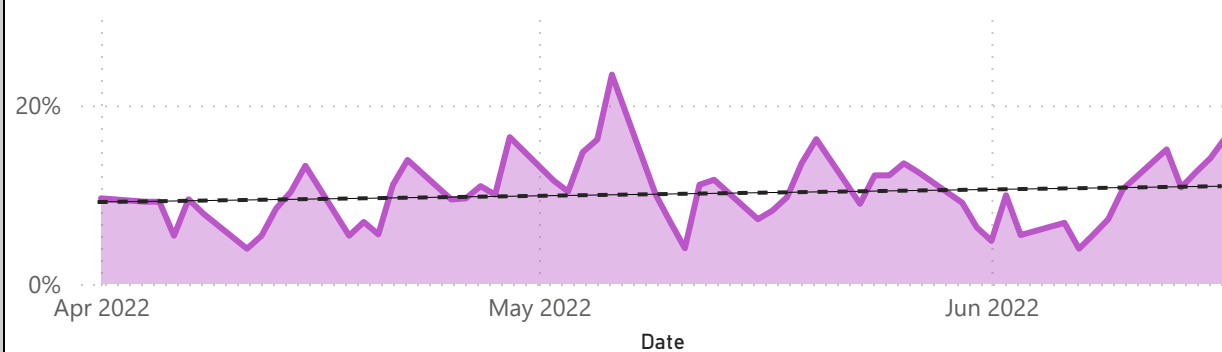
Name	Presence%	WFH%	SL%
Aditya Walls	93.33%	7.14%	0.00%
Adriel Pace	98.21%	5.45%	0.00%
Adyson Moyer	98.21%	10.91%	0.00%
Alexander Davenport	100.00%	100.00%	0.00%
Alyson Huber	100.00%	0.00%	0.00%
Ana Little	76.36%	0.00%	1.82%
Andrew Cummings	95.24%	40.00%	0.00%
April Ayers	96.43%	0.00%	1.79%
Athena Rios	90.00%	7.41%	0.00%
Ayanna Atkins	58.93%	9.09%	10.71%
Bo Cordova	83.93%	23.40%	1.79%
Boston Morse	96.43%	0.00%	0.00%
Briley Orr	92.86%	5.77%	0.00%
Cason David	92.86%	1.92%	2.68%
Caylee Meadows	92.00%	13.04%	0.00%
Chad Macias	93.02%	17.50%	0.00%
Charity Singleton	100.00%	0.00%	0.00%
Total	91.83%	10.00%	1.10%

Presence% by Date



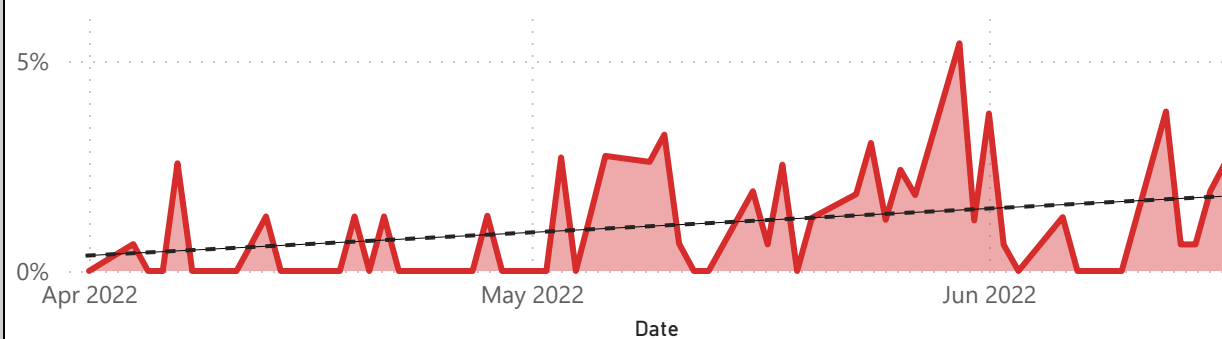
Day_of_week	Presence%
Fri	90.19%
Mon	93.21%
Thu	90.72%
Tue	93.03%
Wed	92.11%
Total	91.83%

WFH% by Date



Day_of_week	WFH%
Fri	13.01%
Thu	11.51%
Mon	8.77%
Wed	8.43%
Tue	8.11%
Total	10.00%

SL% by Date



Day_of_week	SL%
Mon	1.62%
Tue	1.22%
Thu	1.05%
Wed	0.93%
Fri	0.70%
Total	1.10%

