

Credit Card Customer Report

Q4

Q3

Q2

Q1

week_start_date

All

Total Revenue

55.3M

Total Interest

7.8M

Total Income

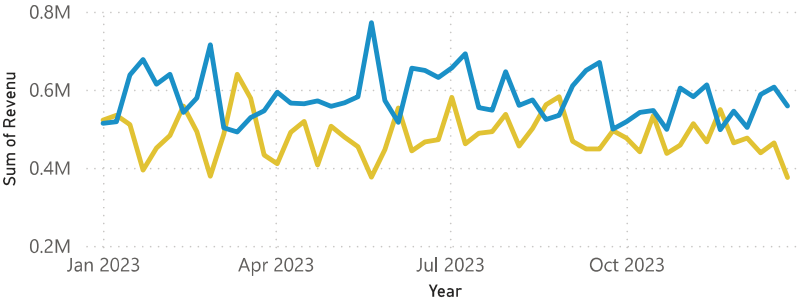
575.9M

Transaction
Count

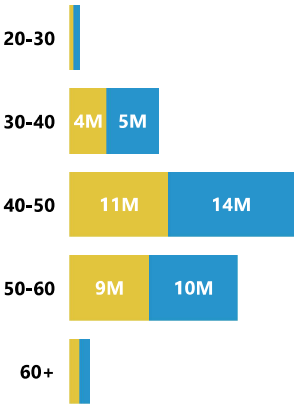
3.19

Revenue vs Gender

gender ● F ● M



Age Group



M

30M

F

25M

Silver

Blue

Gold

Platin...

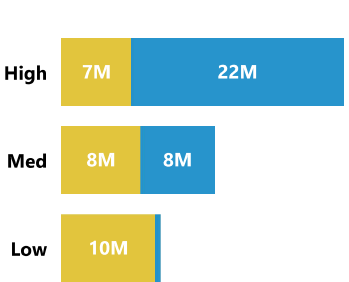
Swipe

Online

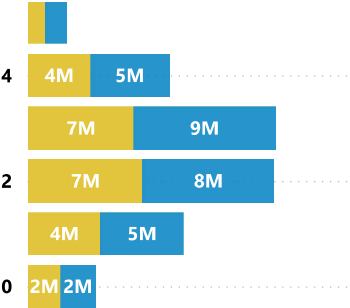
Chip

customer_job	Sum of Revenu	Sum of income	Sum of interest_earned
Businessman	1,73,87,832.31	186959919	25,39,390
White-collar	1,01,14,655.93	103930055	14,41,074
Selfemployeed	82,61,757.81	75313288	11,19,742
Govt	81,11,701.37	88773989	11,60,016
Blue-collar	69,04,278.57	72262158	9,52,801
Retirees	45,35,184.24	48675030	6,30,359
Total	5,53,15,410.23	575914439	78,43,382

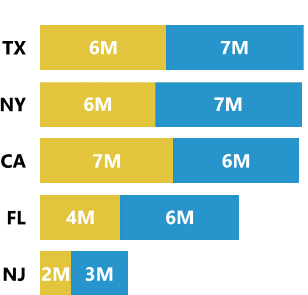
Salary Group



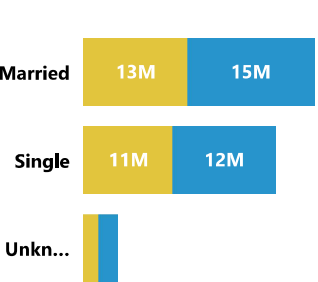
Dependent Count



Top 5 States



Marital Status



Education Level

