

# Credit Card Transaction Report

Q4

Q3

Q2

Q1

Gold

Silver

Blue

Platin...

Revenue

57M

Interest

7.98M

Tranc Count

667K

Tranc Amount

46M

Week Start Date

All

F

M

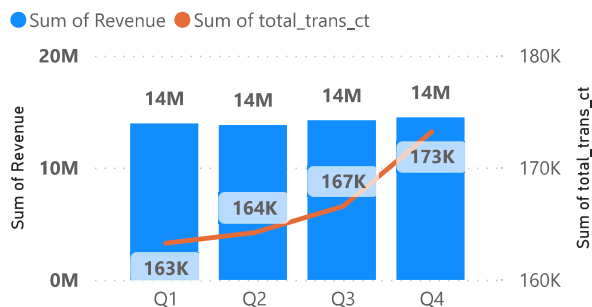
Low

Med

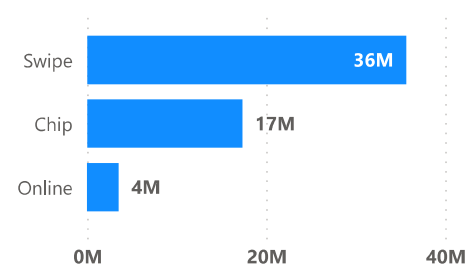
High

card_category	Sum of Revenue	Sum of total_trans_amt	Sum of interest_earned
Blue	47188612	37840749	66,14,172.62
Gold	2533682	2091362	3,84,755.16
Platinum	1135608	953314	1,61,629.05
Silver	5659109	4647596	8,21,922.98
<b>Total</b>	<b>56517011</b>	<b>45533021</b>	<b>79,82,479.81</b>

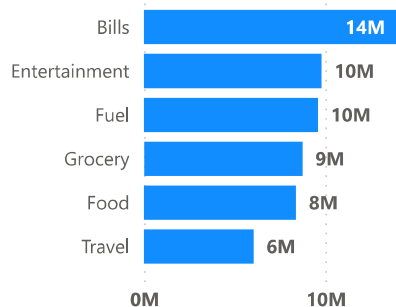
QTR Revenue and total trans count



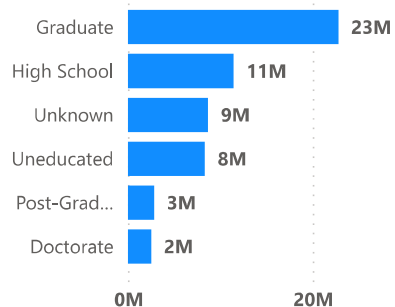
Revenue by Job



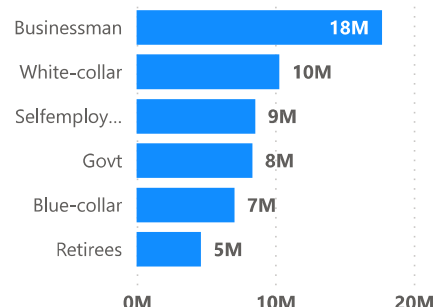
Revenue by Expenditure type



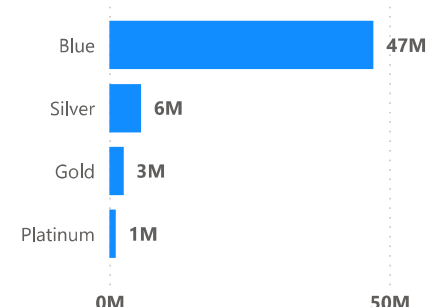
Revenue by Education



Revenue by Job



Revenue by Card Category

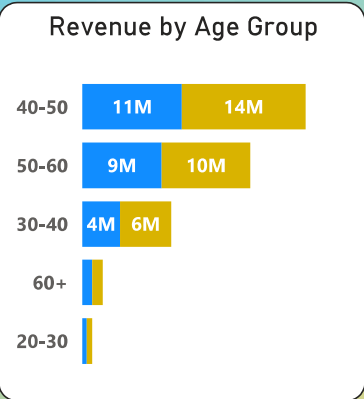
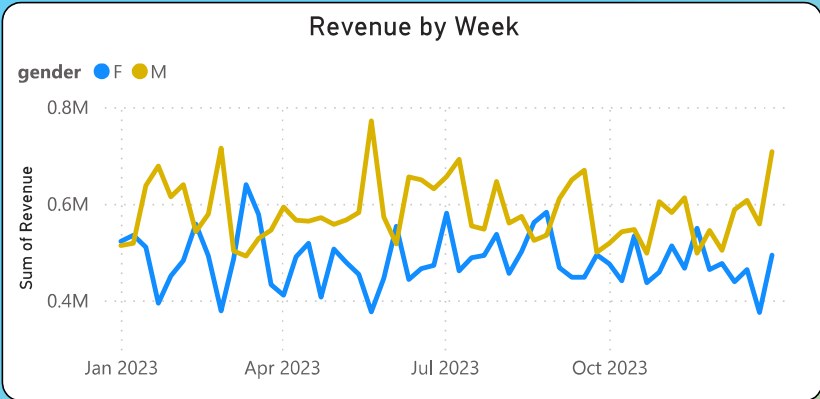
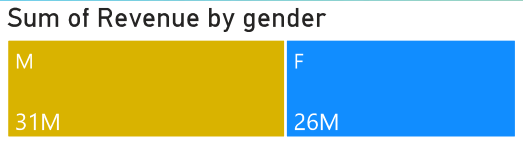
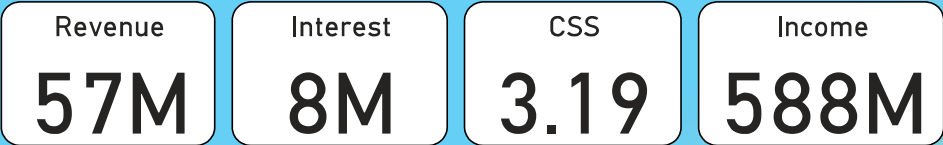


# Credit Card Customer Report



Week Start Date

All



customer_job	Sum of Revenue	Sum of interest_earned	Sum of income
Blue-collar	7040606	9,67,751.42	73516911
Businessman	17697472	25,84,604.01	190350431
Govt	8335534	11,82,230.84	90834727
Retirees	4617448	6,41,692.22	49619308
Selfemployeed	8542826	11,41,510.40	77659931
White-collar	10283124	14,64,690.92	105618475
Total	56517011	79,82,479.81	587599783

