

MADHAV ECOMMERCE SALES DASHBOARD

438K

Sum of Amount

5615

Sum of Quantity

37K

Sum of Profit

121K

Sum of AOV

Qtr 1

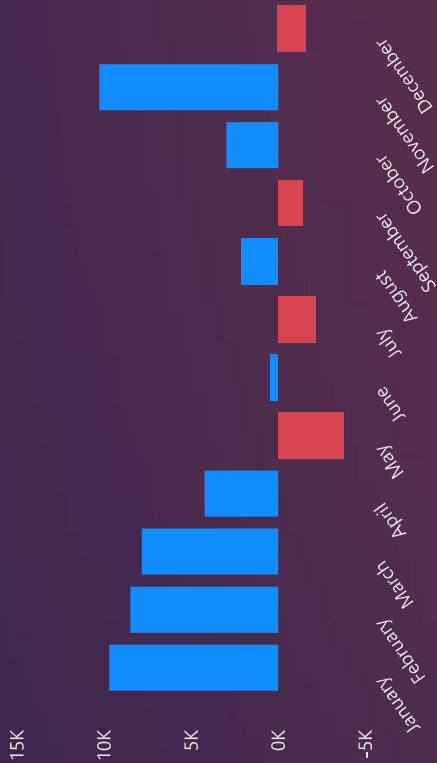
Qtr 2

Qtr 3

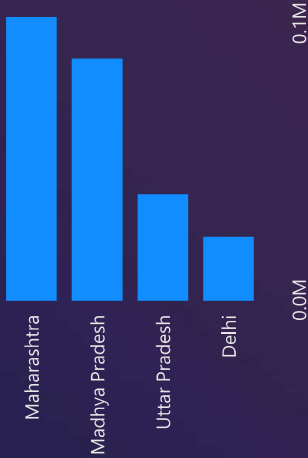
Qtr 4

All

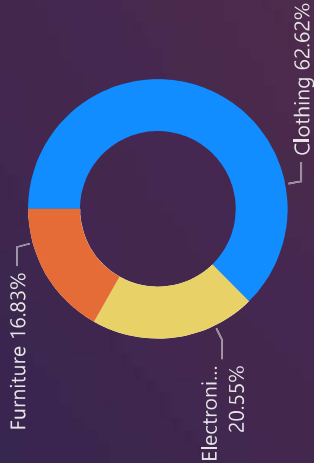
Profit by Month




Sum of Amount by State



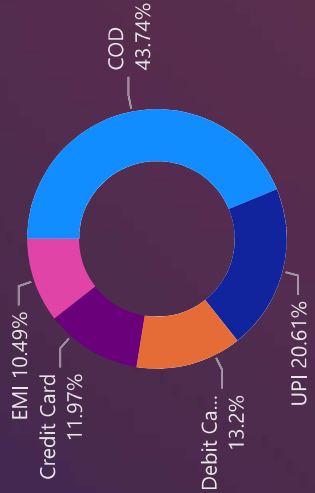
Sum of Quantity by Category



Sum of Amount by CustomerName



Sum of Quantity by PaymentMode



Sum of Profit by Sub-Category

