



Filter Panel

Clear Filter



2021

High

Tier 1

2022

Medium

Tier 2

2023

Small

Tier 3

2024

Total_Sales

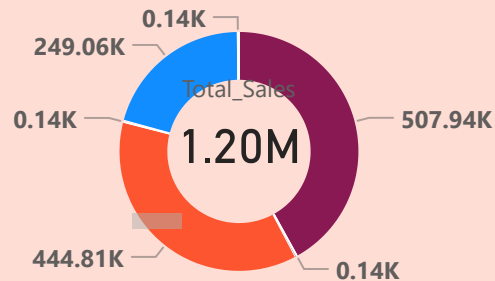
Avg_Sales

Total_Order

Avg_Rating

Total_Sales, Avg_Sales, Total_Order and Avg_Rating by Shop Size

Shop Size ● Medium ● Small ● High



Total_Sales

1.20M



Avg_Sales

141.01



Total_Order

8.52K

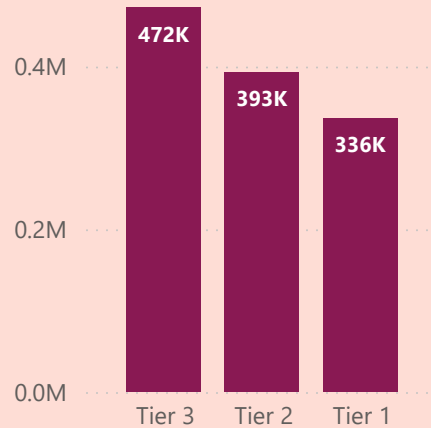


Avg_Rating

3.92

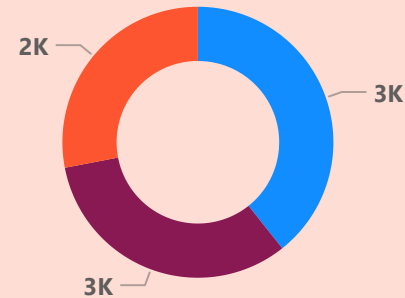


Total_Sales by City Type

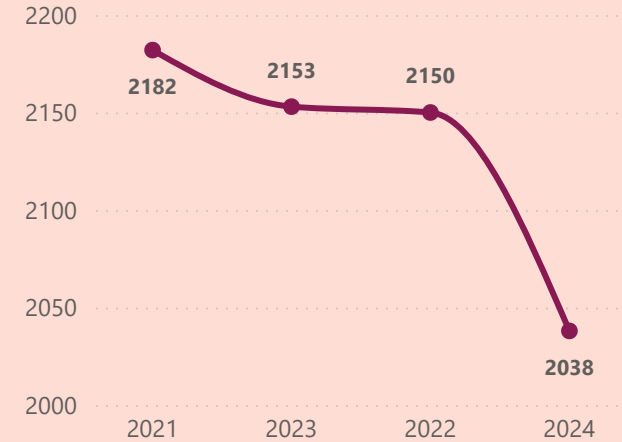


Total_Order by City Type

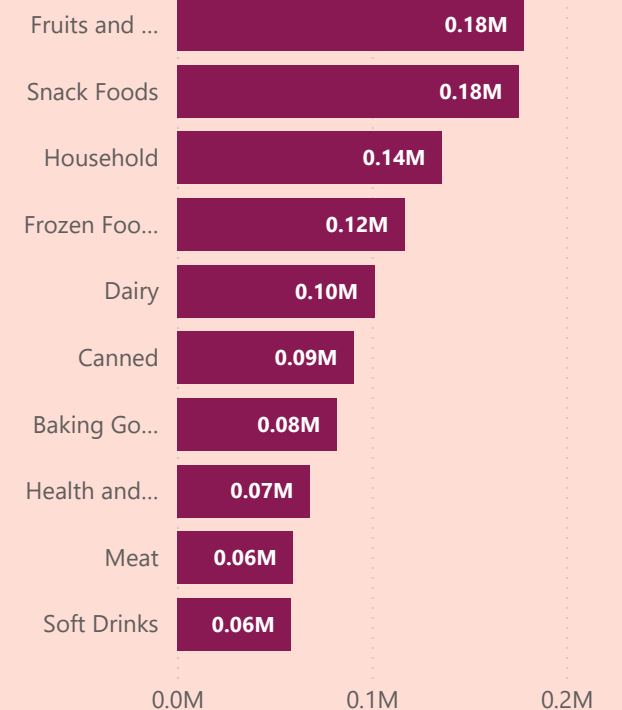
Sho... ● Tier 3 ● Tier 2 ● Tier 1



Shop Opening Year



Total_Sales by Category



Shop Type

Total_Sales

Avg_Sales

Total_Order

Avg_Ratin



Grocery Store

151939.15

140.29

1083.00

3.93

Supermarket Type2

131487.78

141.69

928.00

3.93

Supermarket Type1

787669.89

141.24

5577.00

3.92

Supermarket Type3

130714.67

139.80

935.00

3.91

Total

1201811.49

141.01

8523.00

3.92