



Zomato Food Delivery

Filter Panel

Month
All

Member Ty...
All

Payment M...
All

Resturant_...
All



Total_Quantity

15K

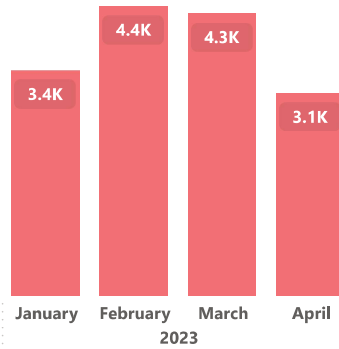
Transactions

3K

Avg_Quantity

5.50

Total_Quantity by Year and Month



January February March April
2023

Transactions by Food type & Member type

Type	Gold	Regular	Total
Appetizer	11	5	16
Beverage	67	29	96
Breakfast	188	91	279
Dessert	185	104	289
Main Course	768	489	1257
Snack	495	314	809
Total	1714	1032	2746

January

February

March

April

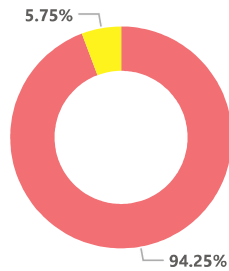
May

June

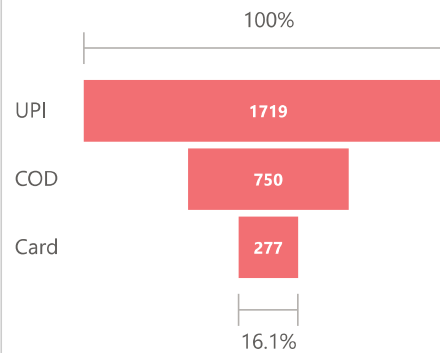


Transactions by deliver_status

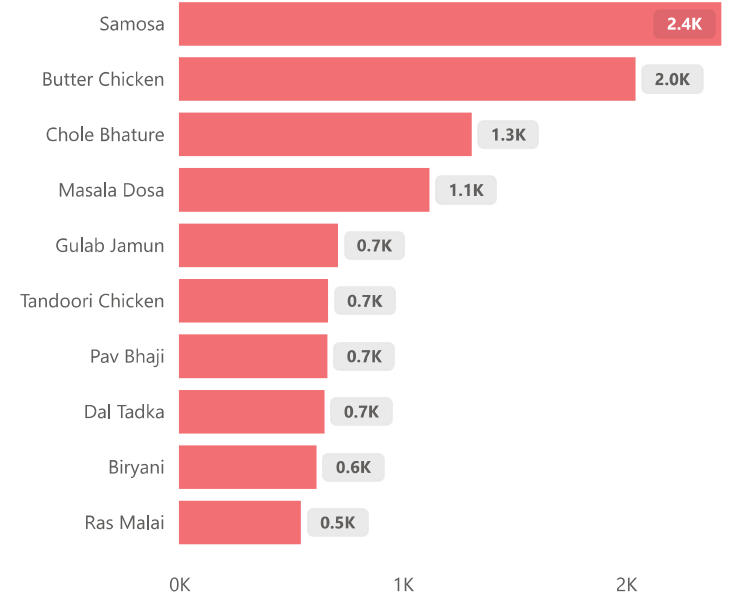
Delivered Cancelled



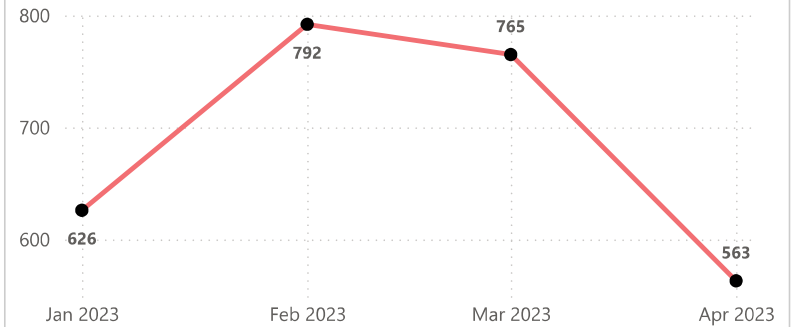
Transactions by payment_method



Total_Quantity by Food



Transactions by Year and Month





Zomato
Food Delivery

Filter Panel

Month
All

Member Ty...
All

Payment M...
All

Resturant_...
All



Total_Quantity

15K

Transactions

3K

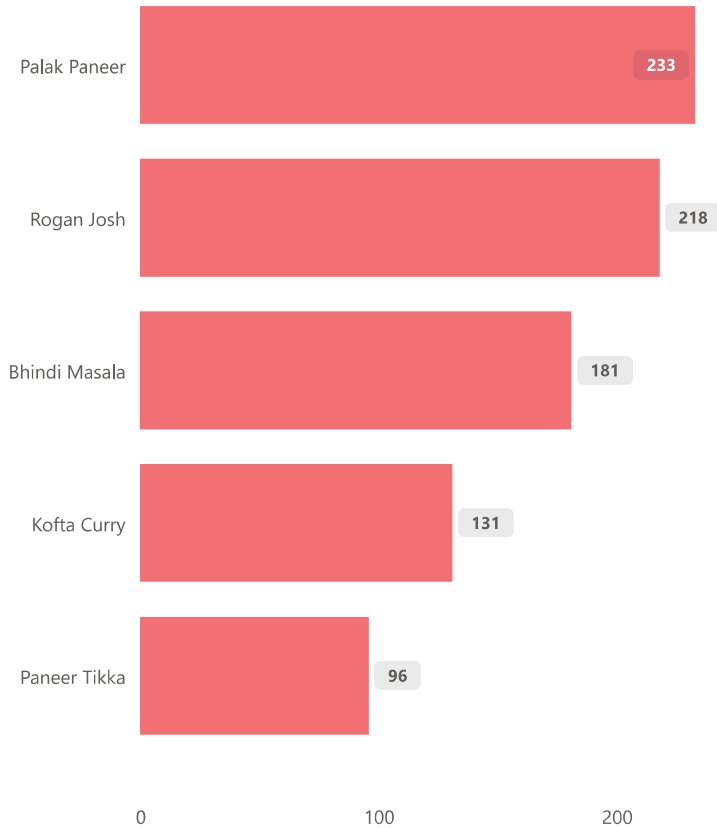
Avg_Quantity

5.50

Count of deliver_status

2.746K

Total Quantity by Food (Bottom 5) by Food



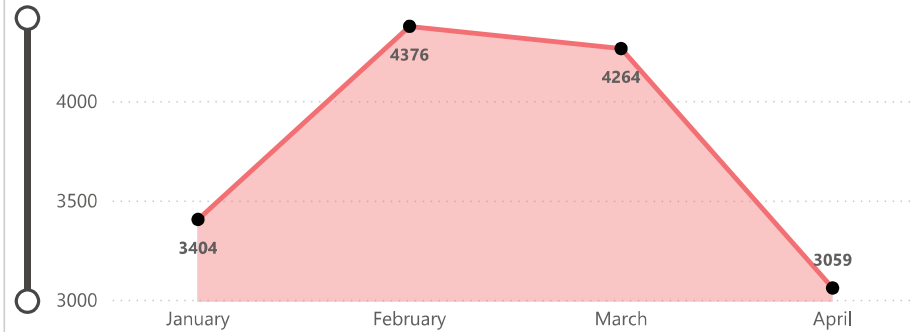
April_Sales_2023

February_Sales_2023

January_Sales_2023

March_Sales_2023

Total_Quantity by Month



Quantity order by Member type

member_Type	Gold		Regular		Total	
Type	Transac	Quantity	Transac	Quantity	Transac	Quantity
Snack	495	2807	314	1672	809	4479
Main Course	768	4270	489	2629	1257	6899
Dessert	185	1034	104	535	289	1569
Breakfast	188	1055	91	510	279	1565
Beverage	67	323	29	172	96	495
Appetizer	11	68	5	28	16	96
Total	1714	9557	1032	5546	2746	15103