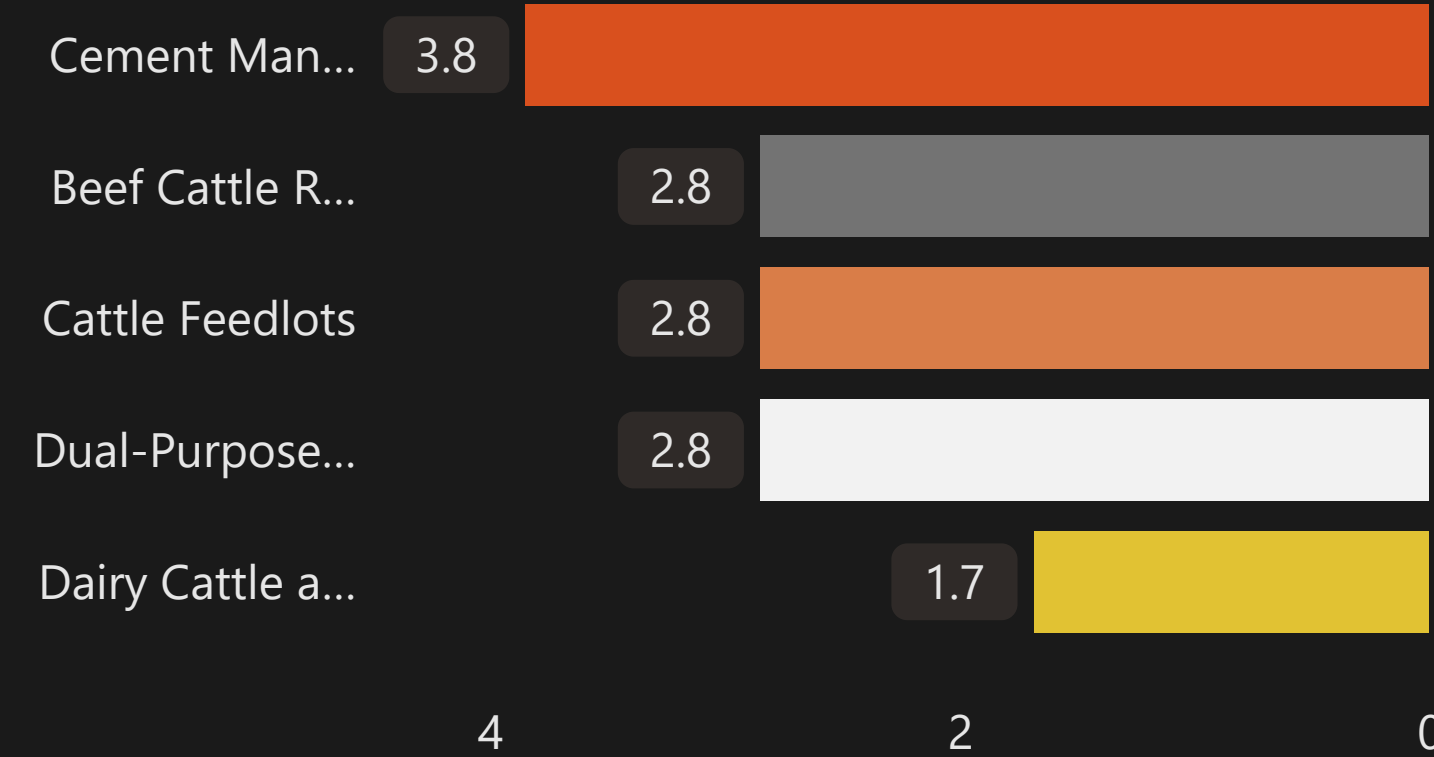
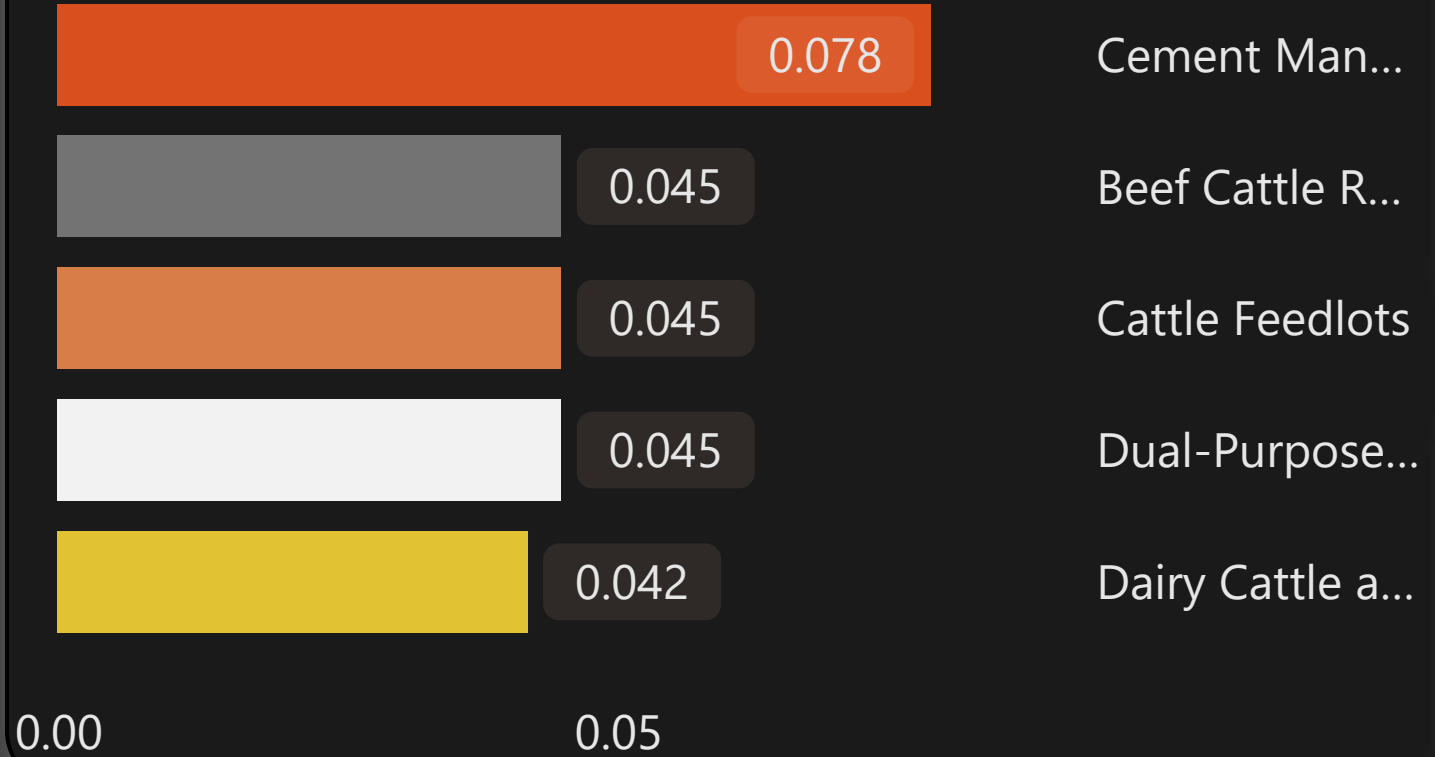


Supply chain Greenhouse Gas Emission Factors Dashboard

Top 5 Industries without Margins



Top 5 Industries with Margins Naic



Max Margin

0.13

Total Margin

17.22

Max margin industy

Abrasive...

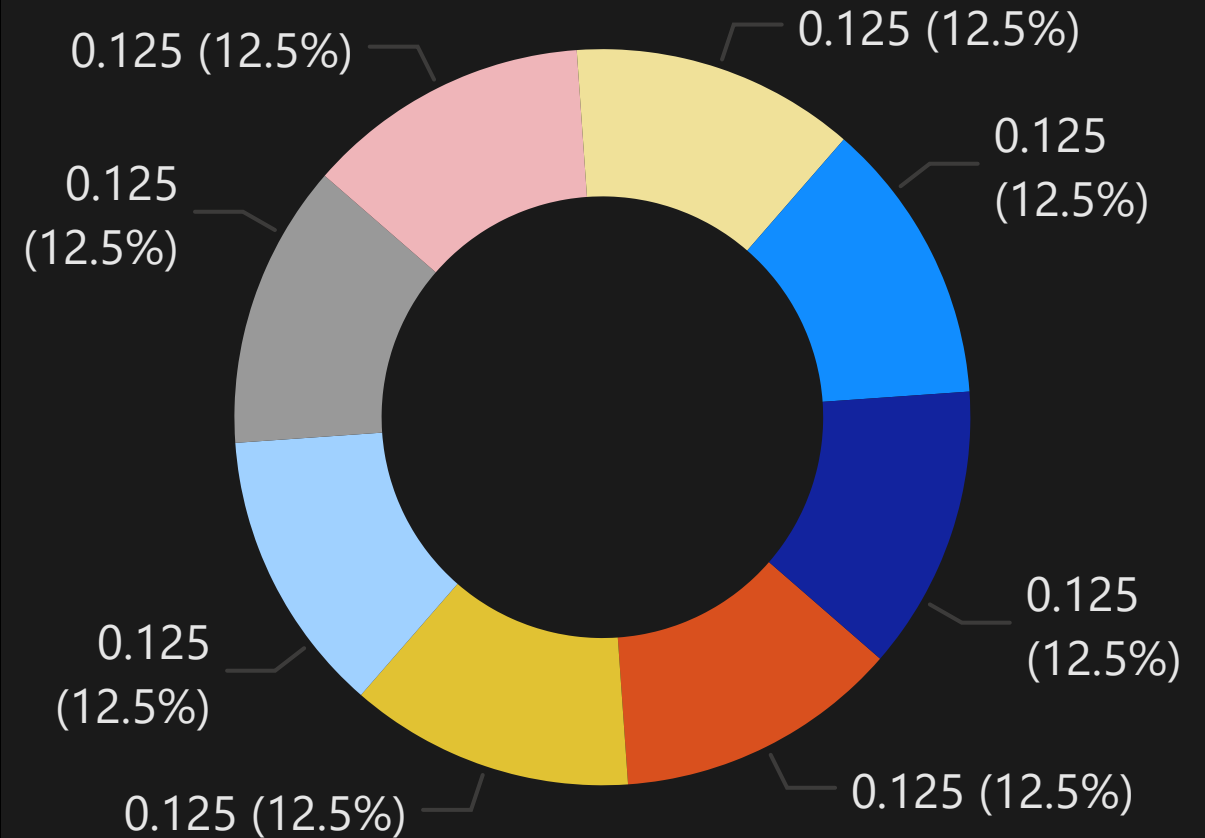
Average margin

1.69%

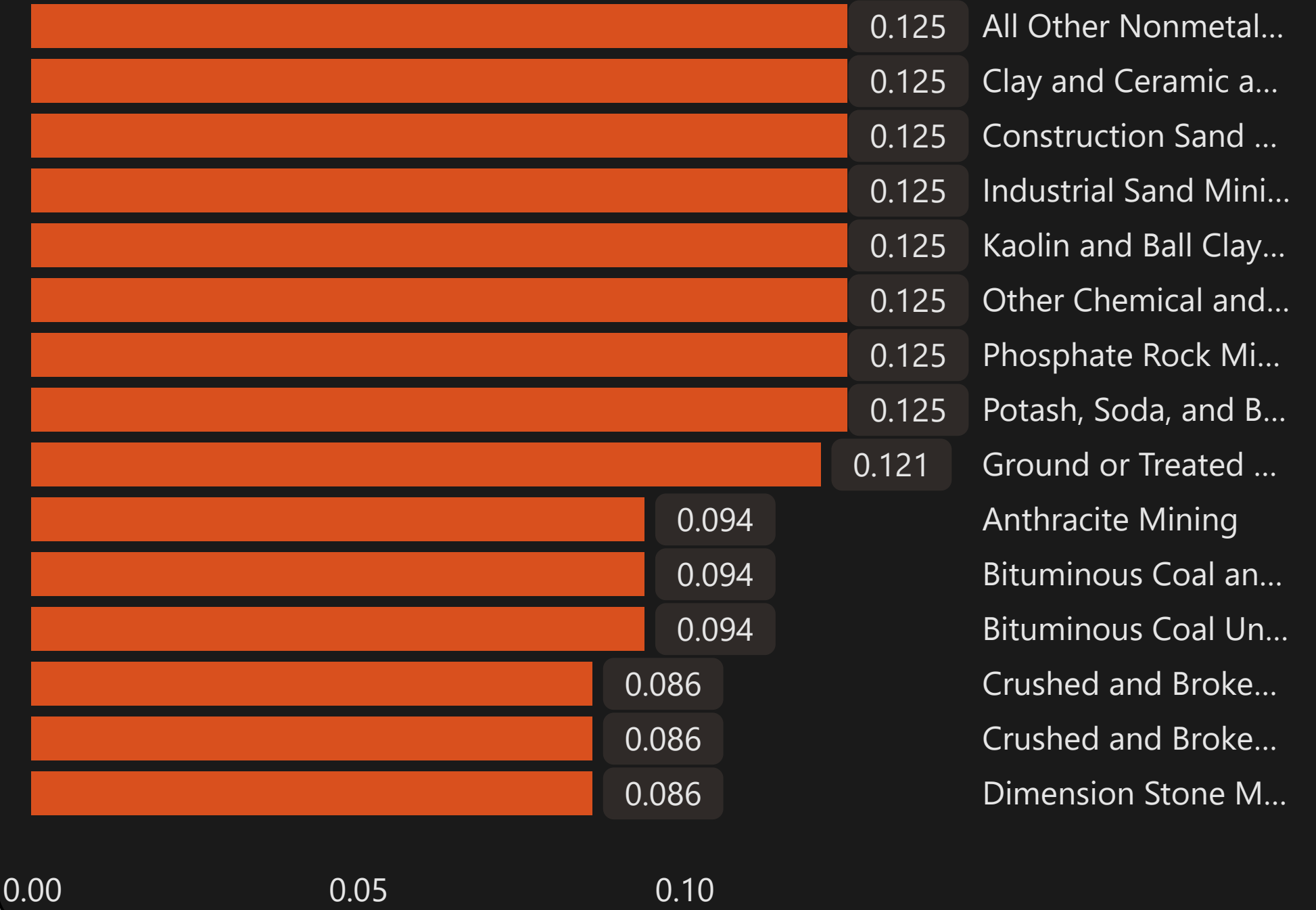
NAICS Title	MarginImpactPct	Factors
Abrasive Product Manufacturing	39.55%	↑
Adhesive Manufacturing	5.78%	↑
Administrative Management and General Management Consulting Services	0.00%	↓
Advertising Agencies	0.00%	↓
Advertising Material Distribution Services	0.00%	↓
Agents and Managers for Artists, Athletes, Entertainers, and Other Public Figures	0.00%	↓
Air and Gas Compressor Manufacturing	12.03%	↑
Air Traffic Control	0.00%	↓
Air-Conditioning and Warm Air Heating Equipment and Commercial and Industrial Refrigeration Equipment	17.95%	↑

Total Margin by NAICS Title

NAI... • All Othe... • Clay a...



Total Margin by NAICS Industries





DRILLTHROUGH

without Margins	Factors	greenhouse gases	Sum of MarginImpactPct	Count of NAICS Code	USEEIO Code	Unit	Sum of with Margins
0.03	↑	All GHGs	276.92%	4	512200	kg CO2e/2022 USD, purchaser price	0.18
0.03	↓	All GHGs	0.00%	4	524200	kg CO2e/2022 USD, purchaser price	0.12
0.03	↑	All GHGs	93.33%	1	334111	kg CO2e/2022 USD, purchaser price	0.06
0.03	↓	All GHGs	0.00%	5	5241XX	kg CO2e/2022 USD, purchaser price	0.17
0.03	↓	All GHGs	0.00%	1	531HSO, 531HST	kg CO2e/2022 USD, purchaser price	0.03
0.03	↓	All GHGs	0.00%	1	711500	kg CO2e/2022 USD, purchaser price	0.03
0.04	↑	All GHGs	122.22%	1	511200	kg CO2e/2022 USD, purchaser price	0.08
0.04	↑	All GHGs	110.53%	1	334290	kg CO2e/2022 USD, purchaser price	0.08
0.04	↑	All GHGs	77.50%	1	334112	kg CO2e/2022 USD, purchaser price	0.07
0.04	↓	All GHGs	0.00%	4	541100	kg CO2e/2022 USD, purchaser price	0.16
0.04	↑	All GHGs	88.37%	1	334300	kg CO2e/2022 USD, purchaser price	0.08
0.04	↑	All GHGs	93.02%	2	334610	kg CO2e/2022 USD, purchaser price	0.13
0.04	↑	All GHGs	90.70%	1	511110	kg CO2e/2022 USD, purchaser price	0.08
0.04	↓	All GHGs	0.00%	5	523A00	kg CO2e/2022 USD, purchaser price	0.22
0.04	↑	All GHGs	97.73%	1	33451A	kg CO2e/2022 USD, purchaser price	0.09
0.05	↑	All GHGs	120.00%	1	325412	kg CO2e/2022 USD, purchaser price	0.10
0.05	↑	All GHGs	123.91%	1	335912	kg CO2e/2022 USD, purchaser price	0.10
0.05	↑	All GHGs	48.94%	1	334512	kg CO2e/2022 USD, purchaser price	0.07
0.05	↑	All GHGs	63.83%	6	512100	kg CO2e/2022 USD, purchaser price	0.31
0.05	↓	All GHGs	0.00%	2	812200	kg CO2e/2022 USD, purchaser price	0.09
0.05	↑	All GHGs	31.25%	1	334513	kg CO2e/2022 USD, purchaser price	0.06
0.05	↑	All GHGs	88.24%	1	334210	kg CO2e/2022 USD, purchaser price	0.10
0.05	↓	All GHGs	0.00%	1	524113	kg CO2e/2022 USD, purchaser price	0.05
0.05	↓	All GHGs	0.00%	4	561300	kg CO2e/2022 USD, purchaser price	0.20
Total			9914.55%	1016			286.41

