

# SHEETAL ECOMMERCE SALE DASHBOARD



All

Qtr 1

Qtr 2

Qtr 3

Qtr 4

37K

Sum of Profit

438K

Sum of Amount

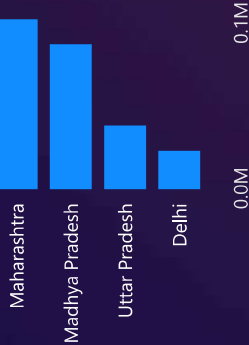
5615

Sum of Quantity

121K

Sum of AOV

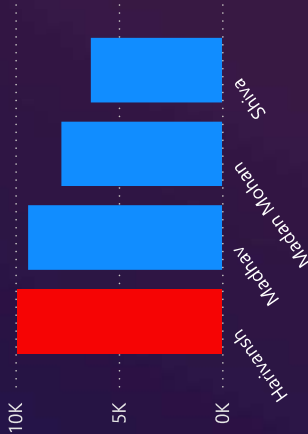
Sum of Amount by State



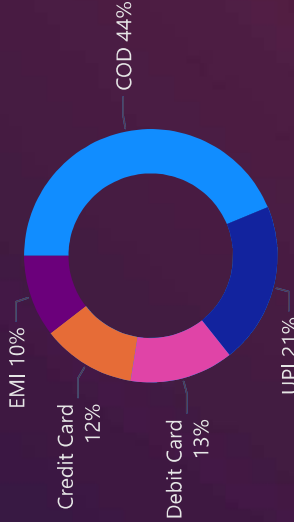
Sum of Quantity by Category



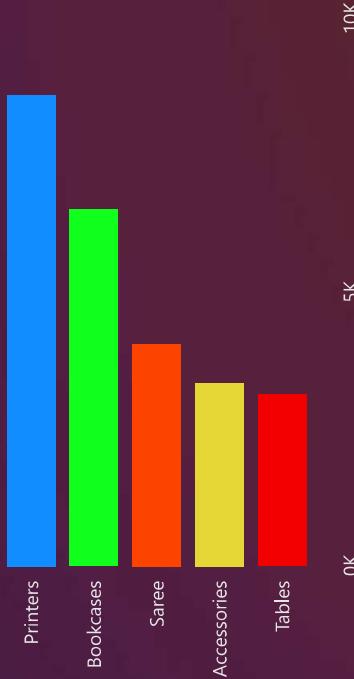
Sum of Amount by CustomerName



Sum of Quantity by PaymentMode



Sum of Profit by Sub-Category



Profit by Month

