

Credit Card Customer Report

Week_Start_Date

▼

▼

All

Revenue

55M

Total Interest

8M

Amount

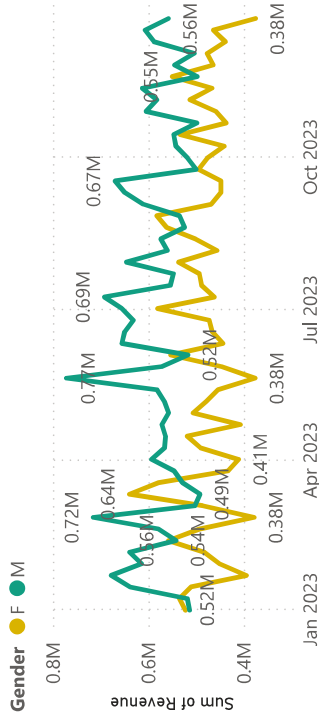
576M

CSS

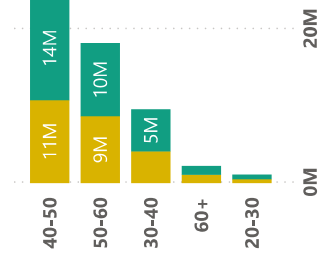
3.19



Sum of Revenue by Year, Month, Day and Gender

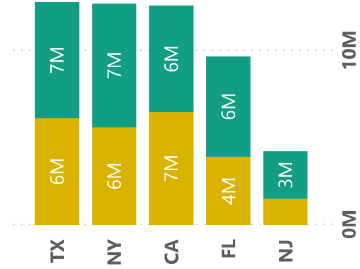


Revenue by AgeGroup

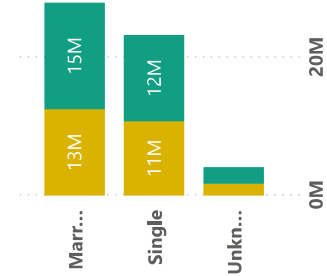


Customer_Job	Sum of Revenue	Sum of Income	Sum of Interest_Earned
Blue-collar	6904279	72262158	9,52,800.57
Businessman	17387832	186959919	25,39,390.31
Govt	8111701	88773989	11,60,016.37
Retirees	4535184	48675030	6,30,359.24
Selfemployed	8261758	75313288	11,19,741.81
Total	55315410	575914439	78,43,382.23

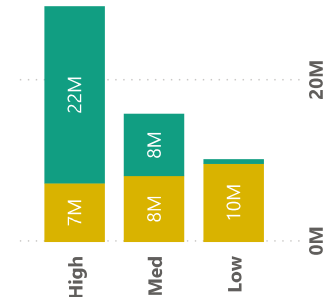
Top 5 States



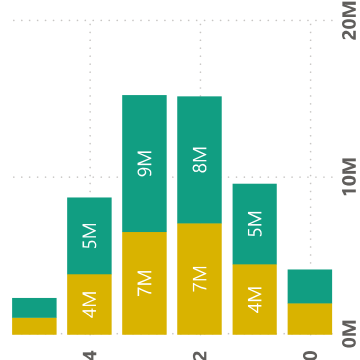
Revenue by Marital_Status



Revenue by IncomeGroup



Revenue by Dependent



Revenue by Education

