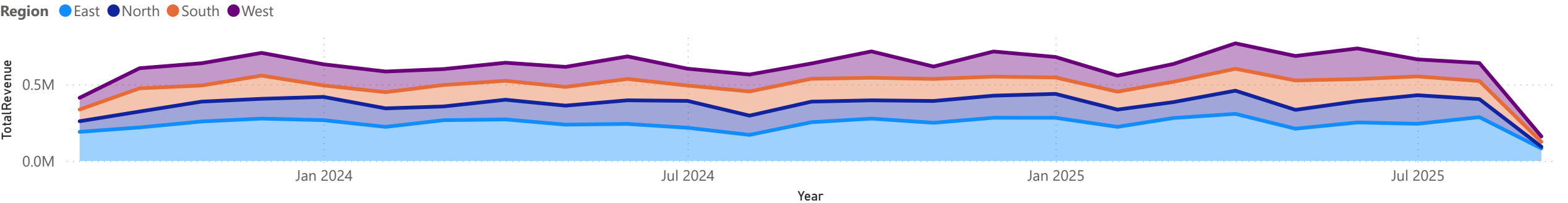
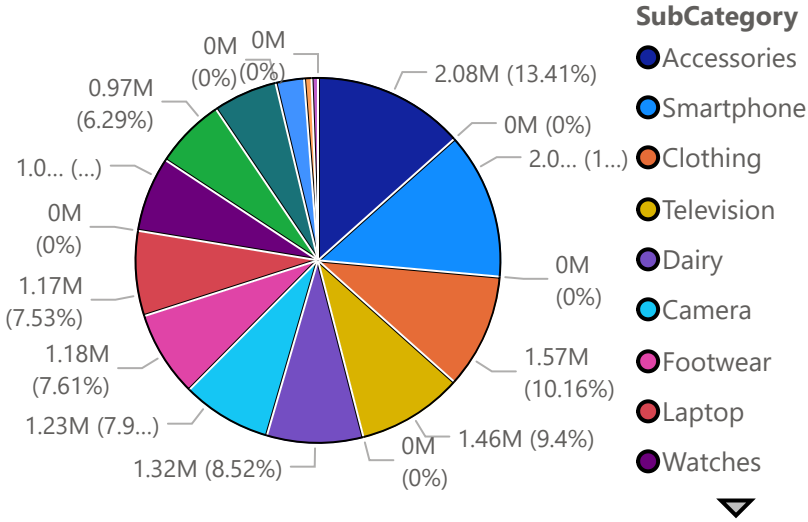


SALES ANALYSIS OVERVIEW

TotalRevenue by Year, Month and Region



TotalRevenue and TotalOrders by SubCategory



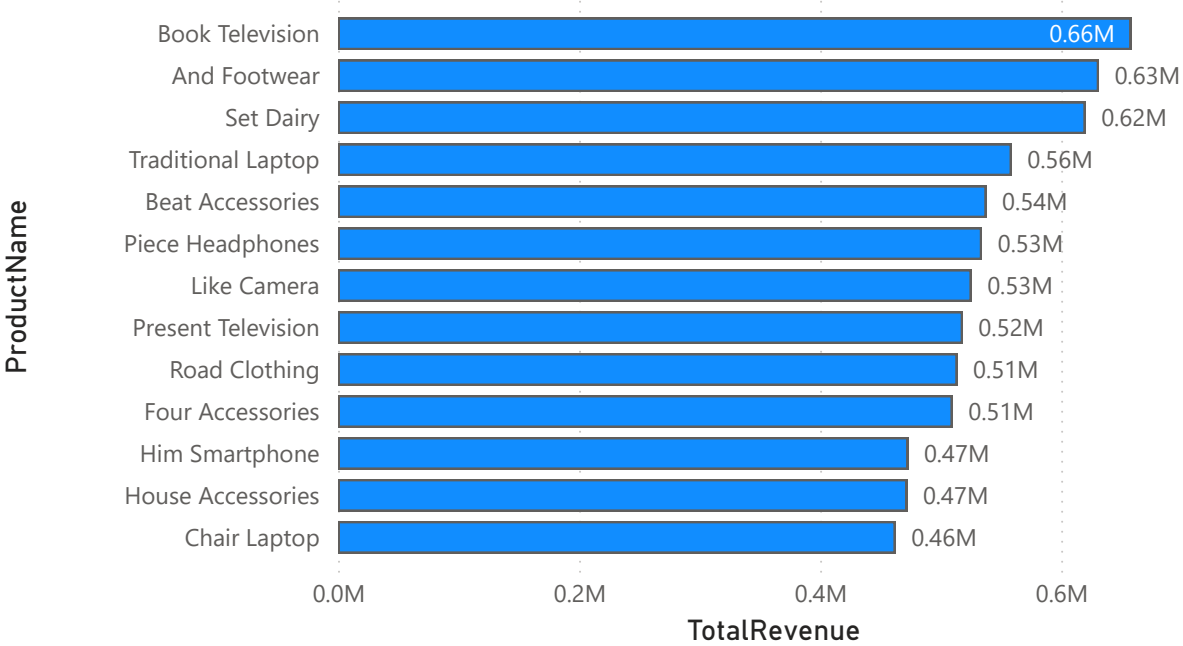
TotalOrders by SubCategory




StoreName	StoreID	TotalQuantity	TotalOrders	TotalRevenue	TotalProfit
MegaMart New Michele	S003	3036	1013	31,56,011.62	10,39,616.16
MegaMart Brianahaven	S004	3018	1011	31,43,179.88	10,12,462.15
MegaMart Johnmouth	S005	2886	953	30,73,782.28	9,99,659.43
MegaMart Jimenezborough	S001	3061	1014	31,21,699.28	9,95,445.48
MegaMart Peckmouth	S002	2948	1009	29,80,119.26	9,52,020.62
Total		14949	5000	1,54,74,792.32	49,99,203.84

SALES ANALYSIS OVERVIEW

TotalRevenue by ProductName



CustomerID	FullName	TotalRevenue
C165	Tanya Mueller	37,757.73
C015	Matthew Molina	41,851.15
C011	Haley Williams	43,879.12
C114	Miranda Rodriguez	45,023.19
C160	Meagan Macdonald	47,580.23
C009	Richard Pacheco	48,318.38
C190	Daniel Lawson	48,683.02
C101	William Pope	49,426.36
C094	Kimberly Stokes	49,711.16
C100	Sean Hart	50,843.19
C120	Curtis Faulkner	51,145.58
C099	Kimberly Jones	51,716.63
C002	Michael Miller	51,733.09
C013	Robert Anderson	52,040.85
Total		1,54,74,792.32



TotalRevenue by City

