

HR ANALYTICS DASHBOARD

Human
Resources

Research &
Development

Sales

Employee Count

1470

Attrition Count

237

Attrition Rate

16.12%

Avg. Age

37

Avg. Salary P/M

6.5K

Avg. Years

7

Attrition by Gender

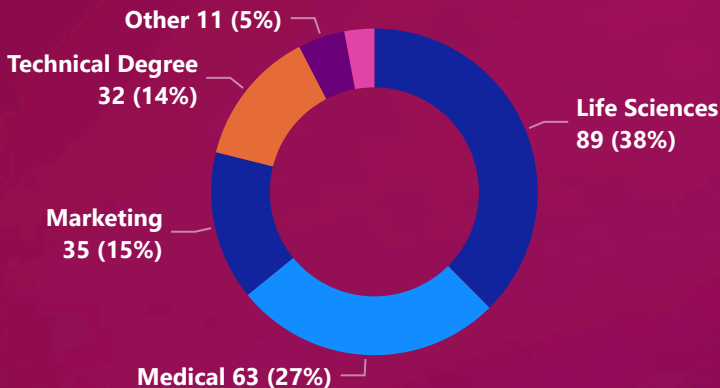
Male

Female

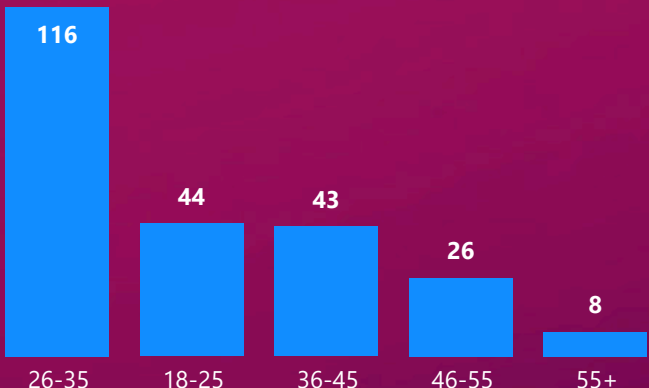
150

87

Attrition by Education




Attrition by Age

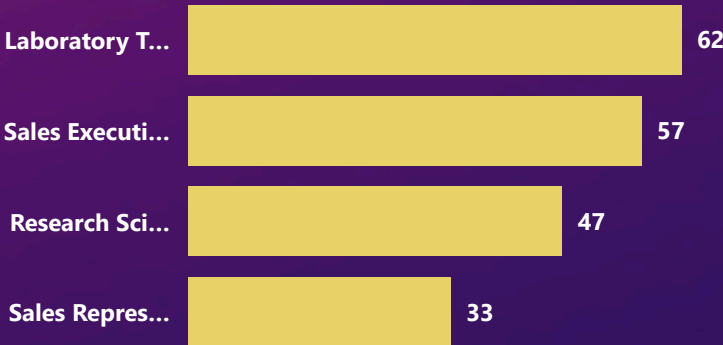


JobRole	1	2	3	4	Total
Healthcare Representative	2	2	1	4	9
Human Resources	5	2	3	2	12
Laboratory Technician	20	8	21	13	62
Manager	1	2	1	1	5
Manufacturing Director	2	2	4	2	10
Research Director	0	1	1	0	2
Research Scientist	13	10	15	9	47
Sales Executive	16	9	18	14	57
Sales Representative	7	10	9	7	33
Total	66	46	73	52	237

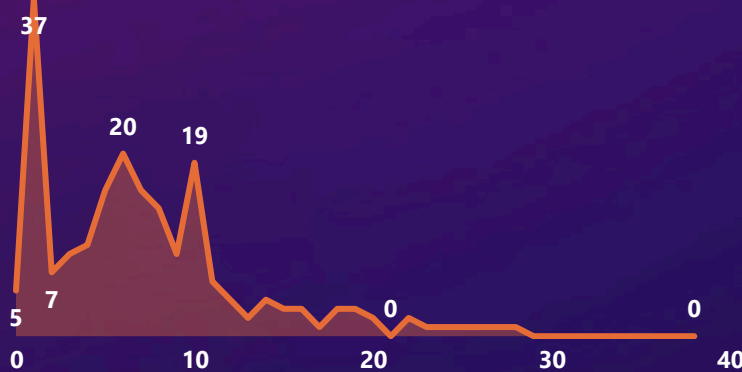
Attrition by Salary



Attrition by Job Role



Attrition by Years at the Company



HR ANALYTICS DASHBOARD

Human
Resources

Research &
Development

Sales

Employee Count

63

Attrition Count

12

Attrition Rate

19.05...

Avg. Age

38

Avg. Salary P/M

6.7K

Avg. Years

7

Attrition by Gender

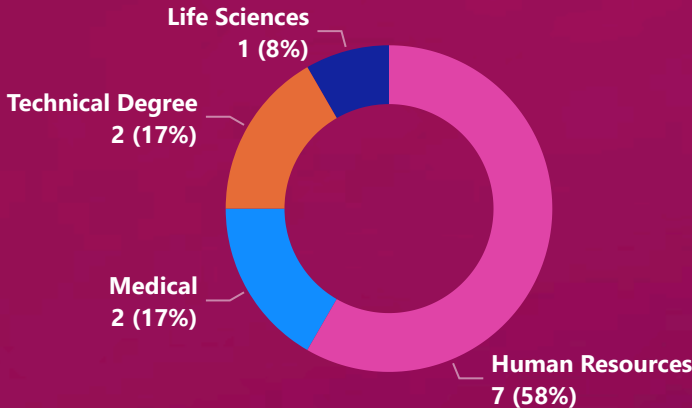
Female

6

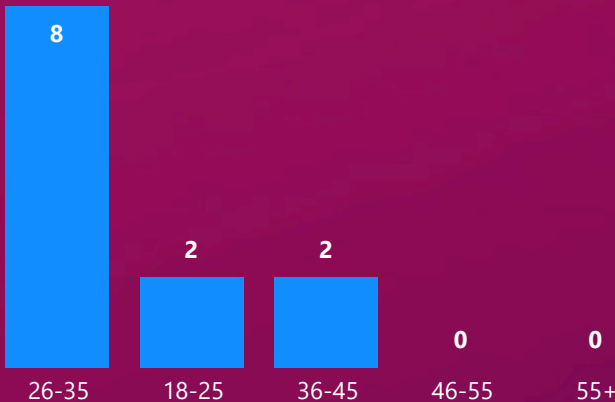
Male

6

Attrition by Education




Attrition by Age



JobRole	1	2	3	4	Total
Human Resources	5	2	3	2	12
Manager	0	0	0	0	0
Total	5	2	3	2	12

Attrition by Salary



Attrition by Job Role



Attrition by Years at the Company



HR ANALYTICS DASHBOARD

Human
Resources

Research &
Development

Sales

Employee Count

961

Attrition Count

133

Attrition Rate

13.84%

Avg. Age

37

Avg. Salary P/M

6.3K

Avg. Years

7

Attrition by Gender

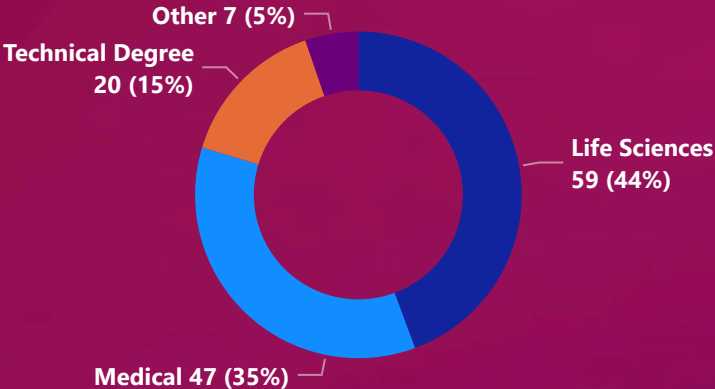
Male

90

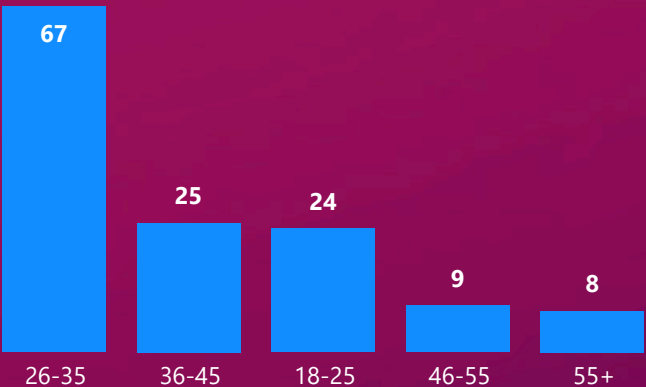
Fem...

43

Attrition by Education

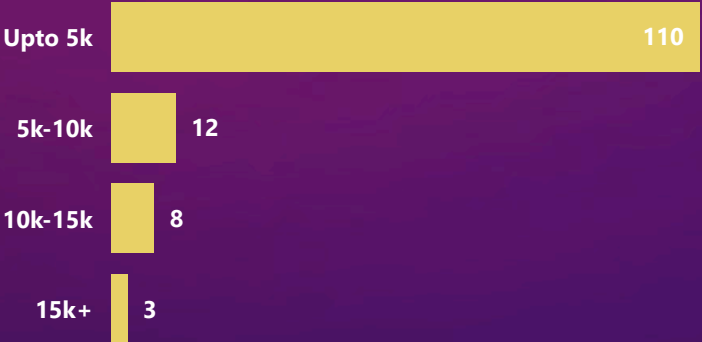


Attrition by Age

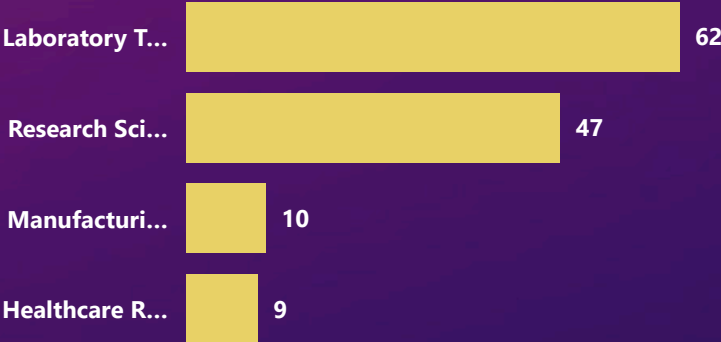


JobRole	1	2	3	4	Total
Healthcare Representative	2	2	1	4	9
Laboratory Technician	20	8	21	13	62
Manager	1	1	1	0	3
Manufacturing Director	2	2	4	2	10
Research Director	0	1	1	0	2
Research Scientist	13	10	15	9	47
Total	38	24	43	28	133

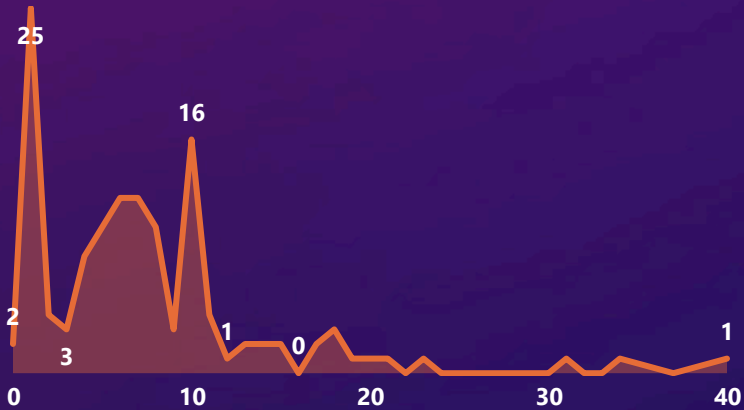
Attrition by Salary



Attrition by Job Role



Attrition by Years at the Company



HR ANALYTICS DASHBOARD

Human
Resources

Research &
Development

Sales

Employee Count

446

Attrition Count

92

Attrition Rate

20.63%

Avg. Age

37

Avg. Salary P/M

7.0K

Avg. Years

7

Attrition by Gender

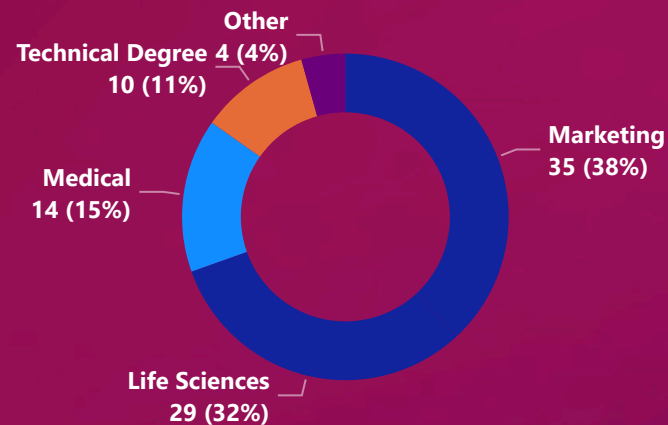
Male

Female

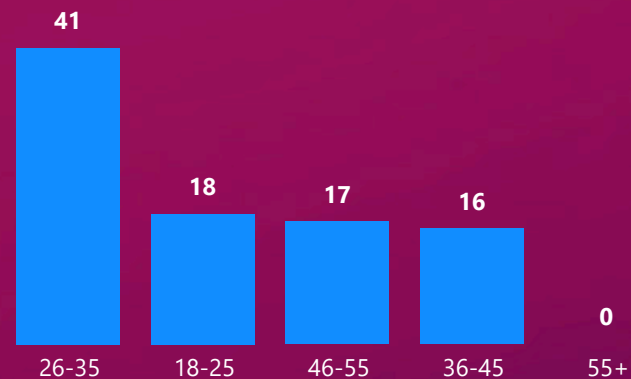
54

38

Attrition by Education



Attrition by Age



JobRole	1	2	3	4	Total
Manager	0	1	0	1	2
Sales Executive	16	9	18	14	57
Sales Representative	7	10	9	7	33
Total	23	20	27	22	92

Attrition by Salary



Attrition by Job Role



Attrition by Years at the Company

