

# Super Store Sales Dashboard

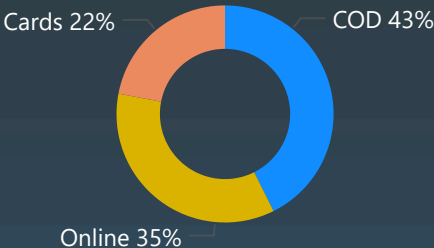
Central

East

South

West

## Sales by Payment Mode



sales

2M

Orders

22K

profit

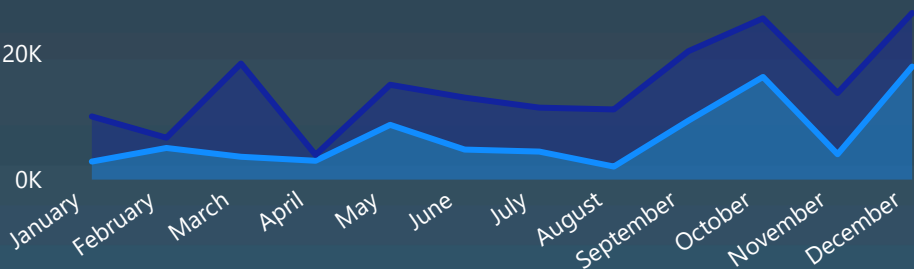
175K

ship days

4

## profit by Month

Year ● 2019 ● 2020



## Sales by Category

Office Supplies

0.64M

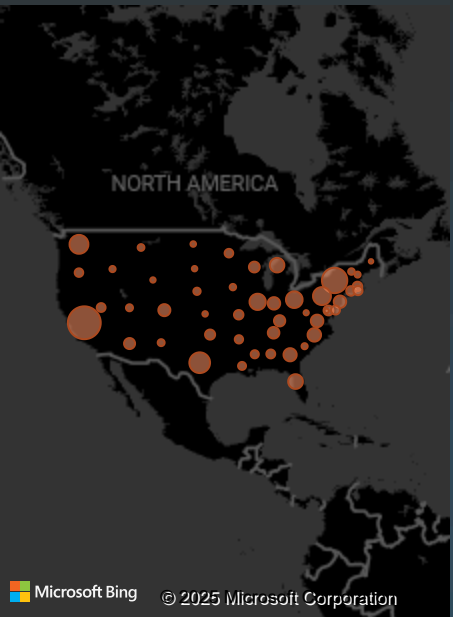
Technology

0.47M

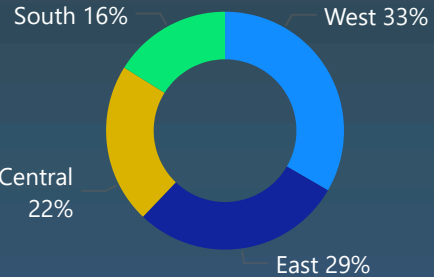
Furniture

0.45M

## Profit and sales by state

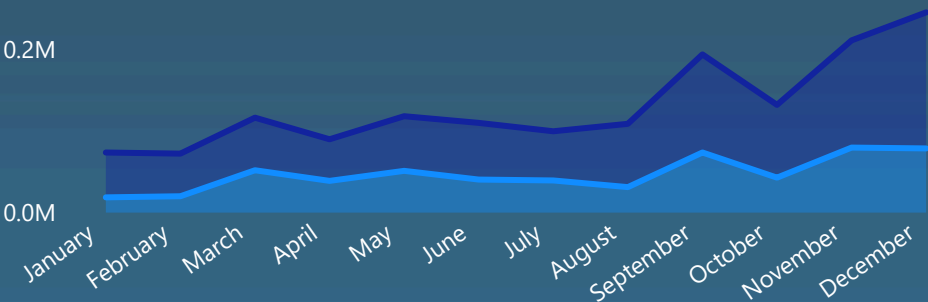


## Sales by Payment Mode



## Sales by Month

Year ● 2019 ● 2020



## sales by sub Category

Phones

0.20M

Chairs

0.18M

Binders

0.17M

## sales by ship mode

Standard Class

0.33M

Second Class

0.11M

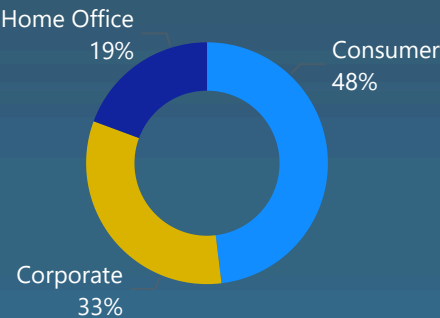
First Class

0.08M

Same Day

0.03M

## Sales by Segment



# Super Store Sales Forecast - 30 days Forecast

