

CUSTOMER CHURN ANALYTICS DASHBOARD

Qtr 1

Qtr 2

Qtr 3

Qtr 4

All

184K

Sum of REVNUUE GNRTD IN LAST 30DAYS

4705

Count of IF CUSTMR CHURN IN 30DAYS

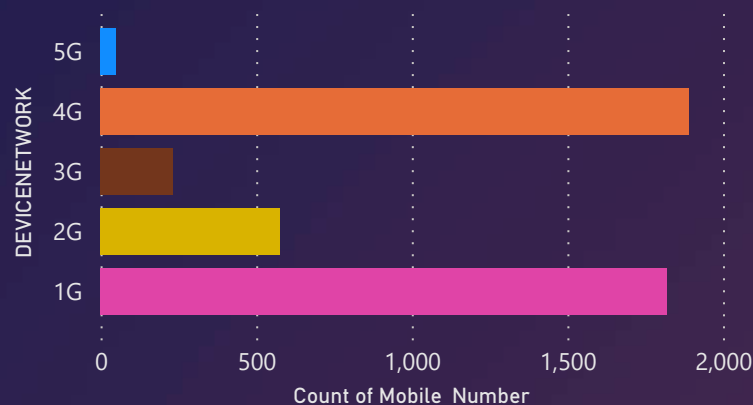
3.35K

Sum of SUMDATAREVCD1 30

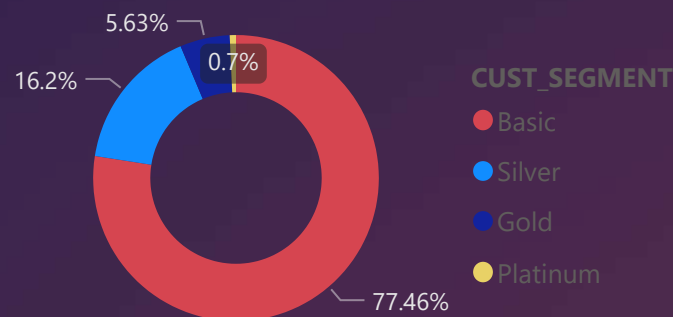
34.16K

Sum of SUMVCEREVCD1 30

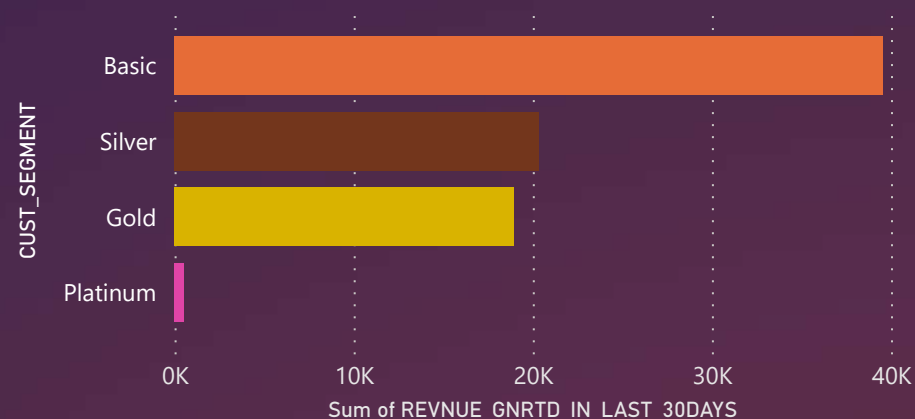
Count of Mobile_Number by DEVICENETWORK



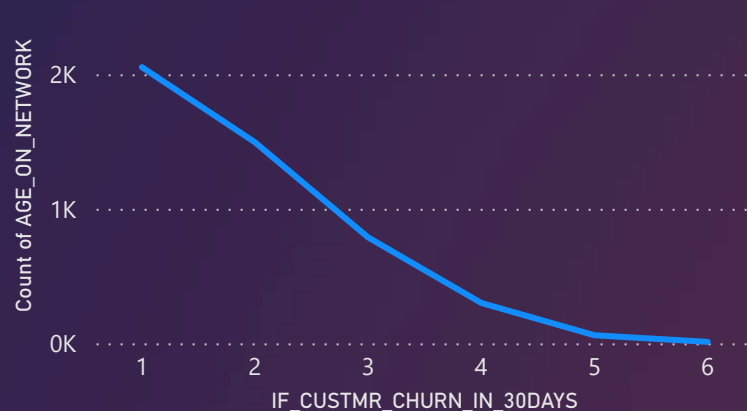
Count of CUST SEGMENT by CNTCHURND1_30



REVENUE IN LAST 30 DAYS Vs CUSTOMER SEGMENT



AGE ON NETWORK by CUSTOMER CHURN



CUSTOMER CHURN Vs LAST APP USED



CNTCHURND1_30 by CUSTSEGMENT

