

Report of HR Company

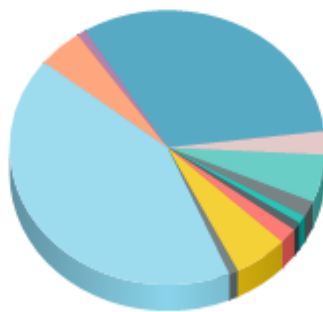
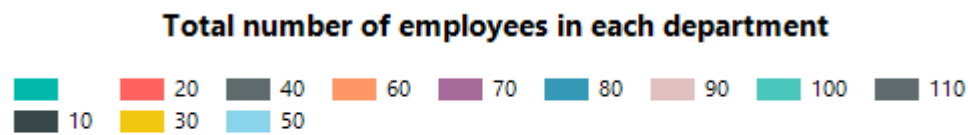
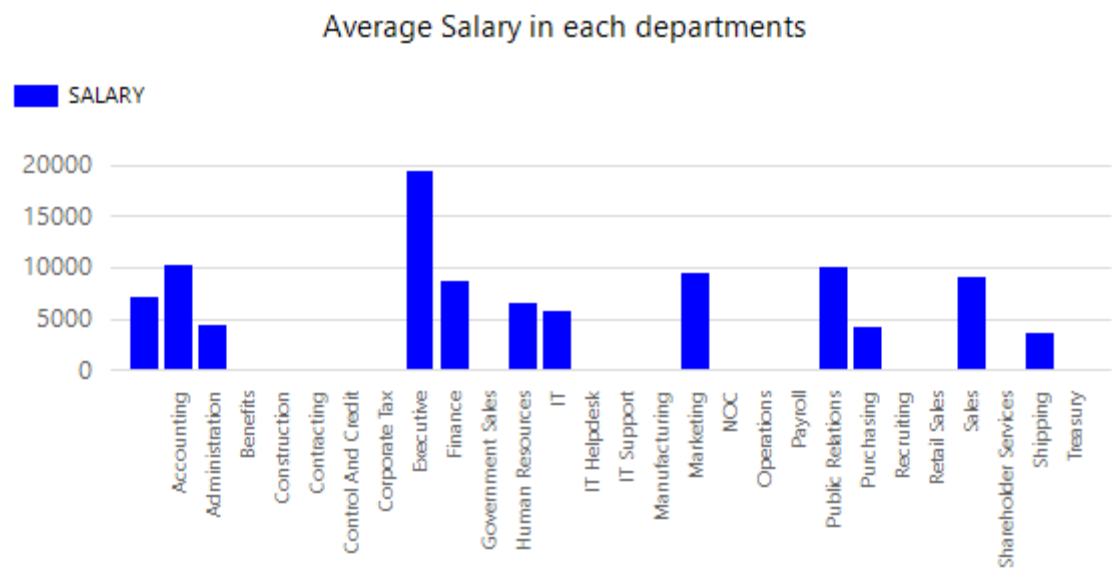
USER ID :
CORPINDIA\EI13047

Execution time : 10/4/2022
12:44:27 PM

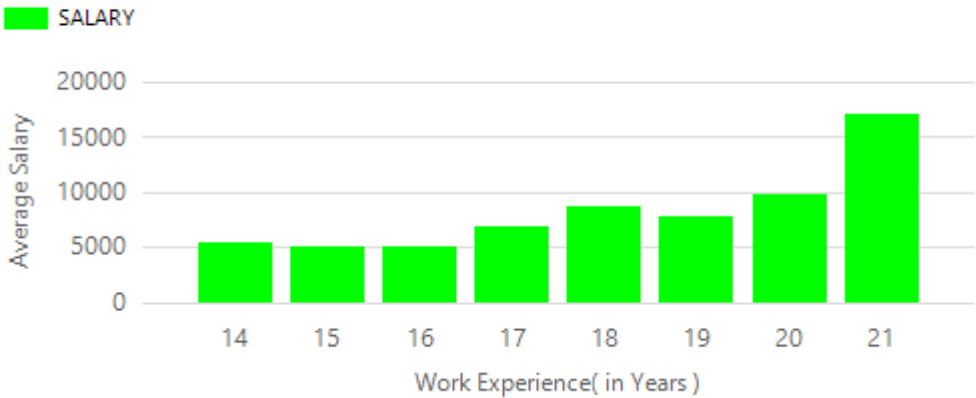
The company has departments mentioned in the below table

DEPT ID	DEPARTMENT NAME
10	Administration
20	Marketing
30	Purchasing
40	Human Resources
50	Shipping
60	IT
70	Public Relations
80	Sales
90	Executive
100	Finance
110	Accounting
120	Treasury
130	Corporate Tax
140	Control And Credit
150	Shareholder Services
160	Benefits
170	Manufacturing
180	Construction
190	Contracting
200	Operations
210	IT Support
220	NOC
230	IT Helpdesk
240	Government Sales
250	Retail Sales
260	Recruiting
270	Payroll

The average salary of each department is given in the below bar chart



Average salaries based on work experience



Department wise information of Employees and Total salary in Drill Down Format

DEPARTMENT ID	EMPLOYEE ID	FIRST NAME	DEPARTMENT ID	SALARY
			TOTAL	7000.00
10	200	Jennifer	10	4400.00
			TOTAL	4400.00
20			TOTAL	19000.00
30	114	Den	30	11000.00
	115	Alexander	30	3100.00
	116	Shelli	30	2900.00
	117	Sigal	30	2800.00
	118	Guy	30	2600.00
	119	Karen	30	2500.00
			TOTAL	24900.00
40	203	Susan	40	6500.00
			TOTAL	6500.00
50			TOTAL	156400.00
60			TOTAL	28800.00
70	204	Hermann	70	10000.00
			TOTAL	10000.00
80	145	John	80	14000.00

	146	Karen	80	13500.00
	147	Alberto	80	12000.00
	148	Gerald	80	11000.00
	149	Eleni	80	10500.00
	150	Peter	80	10000.00
	151	David	80	9500.00
	152	Peter	80	9000.00
	153	Christopher	80	8000.00
	154	Nanette	80	7500.00
	155	Oliver	80	7000.00
	156	Janette	80	10000.00
	157	Patrick	80	9500.00
	158	Allan	80	9000.00
	159	Lindsey	80	8000.00
	160	Louise	80	7500.00
	161	Sarath	80	7000.00
	162	Clara	80	10500.00
	163	Danielle	80	9500.00
	164	Mattea	80	7200.00
	165	David	80	6800.00
	166	Sundar	80	6400.00
	167	Amit	80	6200.00
	168	Lisa	80	11500.00
	169	Harrison	80	10000.00
	170	Tayler	80	9600.00
	171	William	80	7400.00
	172	Elizabeth	80	7300.00
	173	Sundita	80	6100.00

	174	Ellen	80	11000.00
	175	Alyssa	80	8800.00
	176	Jonathon	80	8600.00
	177	Jack	80	8400.00
	179	Charles	80	6200.00
			TOTAL	304500.00
90			TOTAL	58000.00
100			TOTAL	51608.00
110			TOTAL	20308.00