

Credit Card Transaction Report

Revenue

55M

Interest

8M

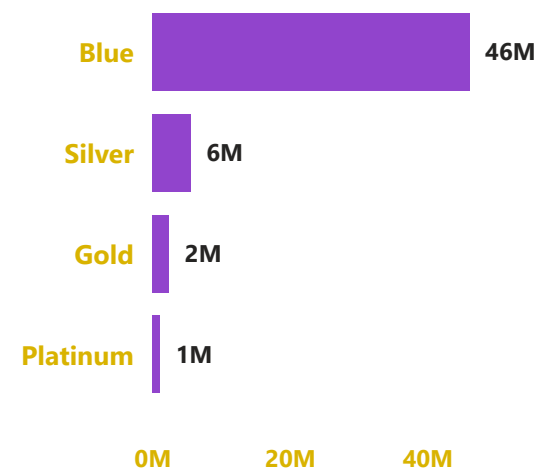
Amount

45M

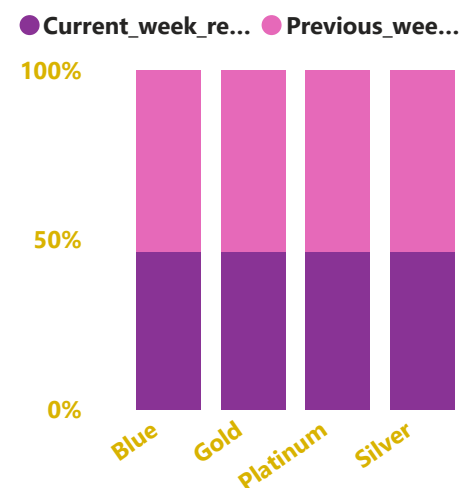
Income

1bn

Revenue by Cards

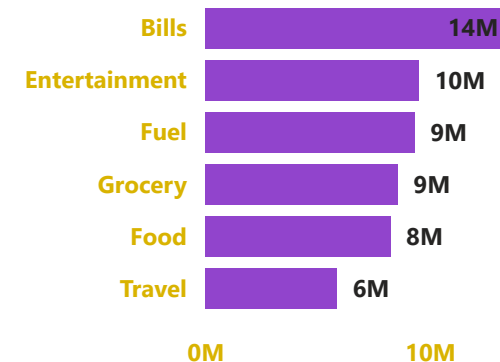


Curr rev vs Prev rev by cards

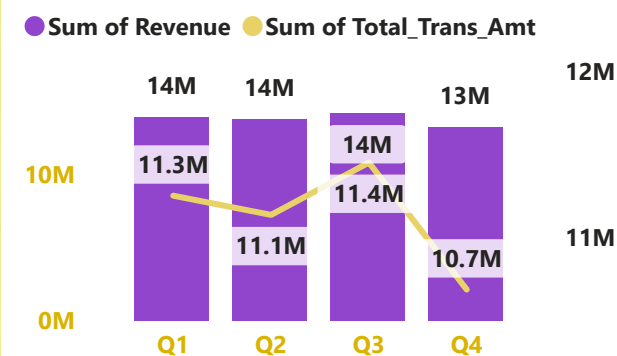


Card_Category	Sum of Revenue	Sum of Total_Trans_Amt	Sum of Interest_Earned
Platinum	1135608	953314	161629
Gold	2454072	2024078	373784
Silver	5586332	4586746	812081
Blue	46139398	36957875	6495888
Total	55315410	44522013	7843382

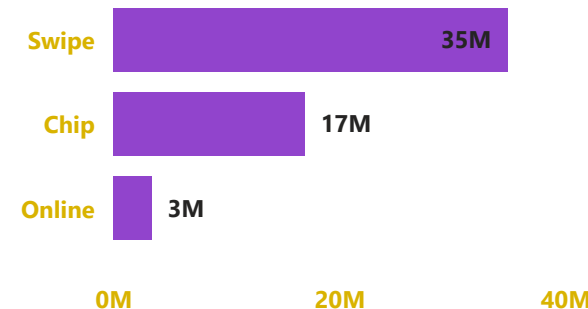
Revenue by Exp Type



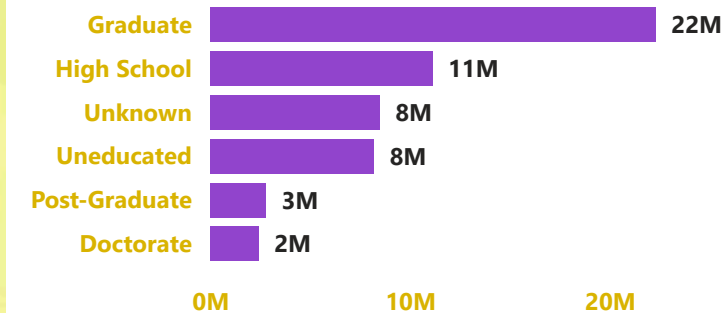
QTR Revenue with Trans_Amt



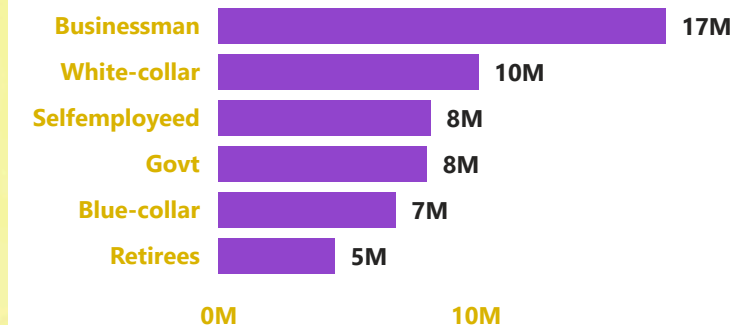
Revenue by Chip



Revenue by Education



Revenue by Jobs



Week Start Date

All

Silver

Gold

F

M

Blue

Platinum

Q4

Q3

Q2

Q1

Low

Medium

High

Credit Card Customer Report

Revenue

55M

Interest

8M

Income

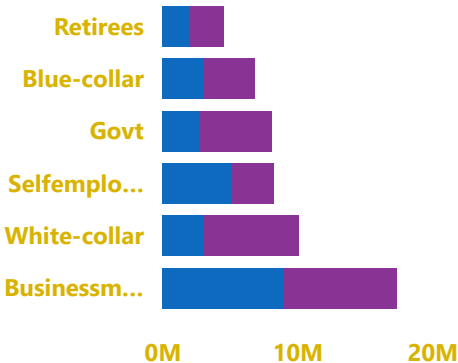
1bn

CCS

5.0

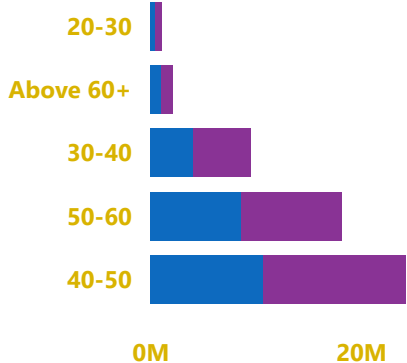
Revenue by Jobs

Gender ● F ● M



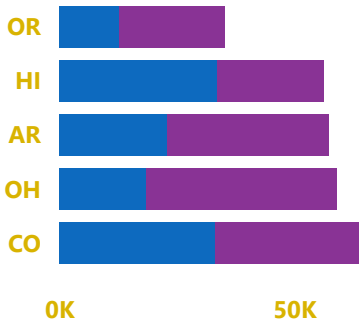
Revenue by Age

Gender ● F ● M



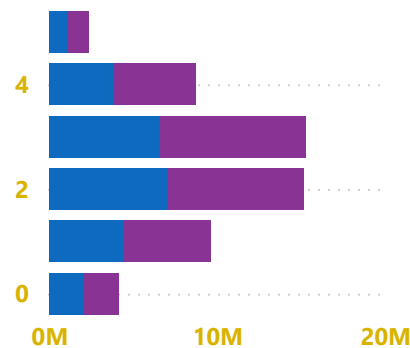
Revenue by State

Gender ● F ● M



Revenue of Dependents

Gen... ● F ● M



Week Start Date

All

M

F

Q4

Q2

Q3

Q1

Silver

Gold

Blue

Platinum

Revenue by Martial Status

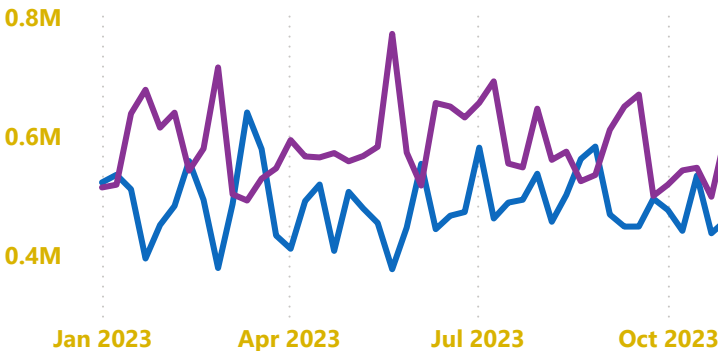
Gender ● F ● M



Customer_Job	Sum of Revenue	Sum of Interest_Earned	Sum of Income
Businessman	17387832	2539390	186959919
White-collar	10114656	1441074	103930055
Selfemployeed	8261758	1119742	75313288
Govt	8111701	1160016	88773989
Blue-collar	6904279	952801	72262158
Retirees	4535184	630359	48675030
Total	55315410	7843382	575914439

Revenue by Gender wise

Gender ● F ● M



Revenue by Income

Gender ● F ● M

