

HR Dashboard - Attrition Analysis

Human Resources

Research & Development

Sales

Count of Employees

1470

Attrition

237

Attrition Rate

16.12%

Average Age

37

Average Salary

6.5K

Average Years

7.0

Attrition by Gender

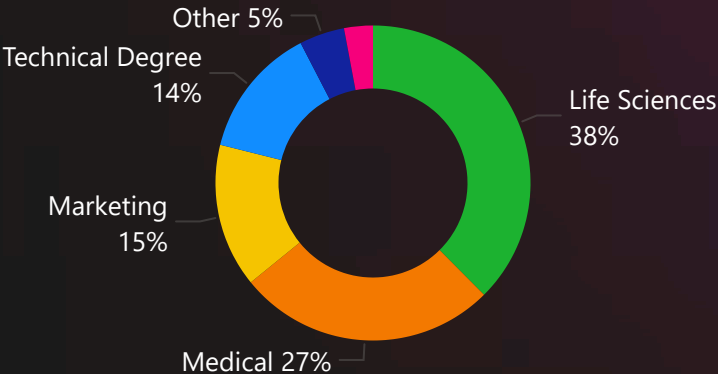
Male

Female

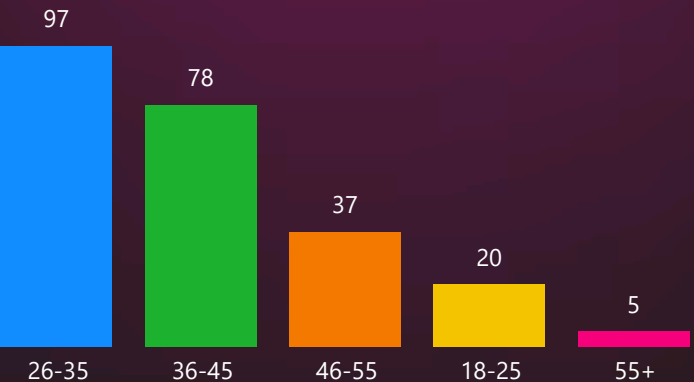
143

81

Attrition by Education



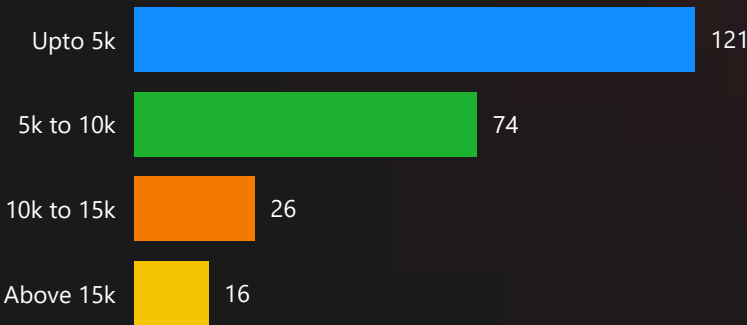
Attrition by Age



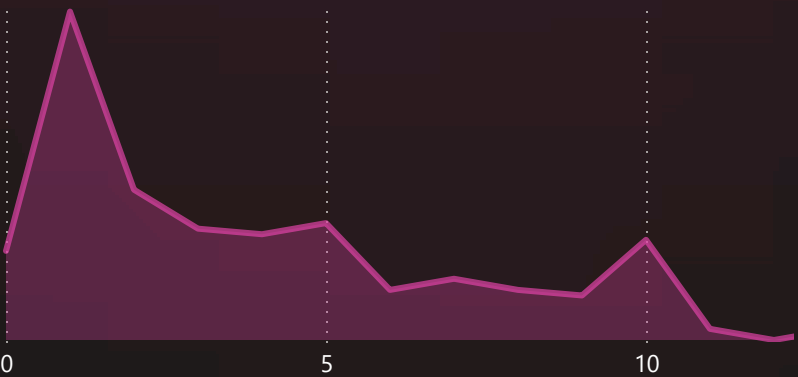
JobRole

	1	2	3	4	Total
Sales Representative	7	10	9	7	33
Sales Executive	16	9	18	14	57
Research Scientist	13	10	15	9	47
Research Director	0	1	1	0	2
Manufacturing Director	2	2	4	2	10
Manager	1	2	1	1	5
Laboratory Technician	20	8	21	13	62
Human Resources	5	2	3	2	12
Healthcare Representative	2	2	1	4	9
Total	66	46	73	52	237

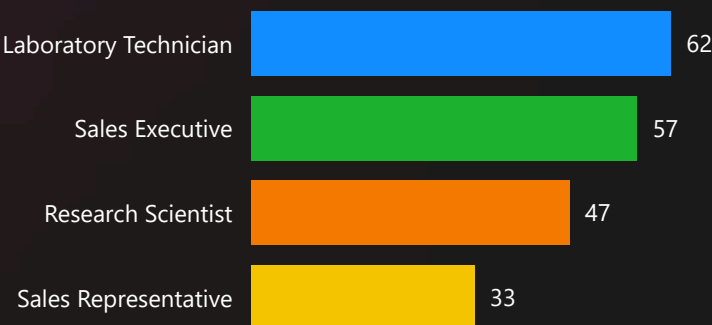
Attrition by Salary



Attrition by Years



Attrition by Job Role



Salary Slab

10k to 15k

5k to 10k

Above 15k

Upto 5k

Education Field

All

Age Groups

All

Attrition by Performance Rating

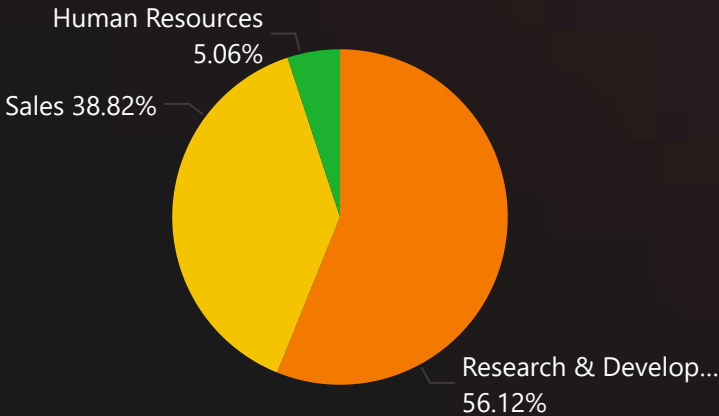
3

200

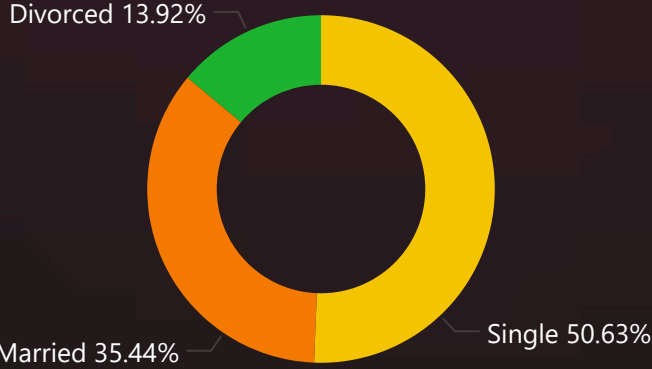
4

37

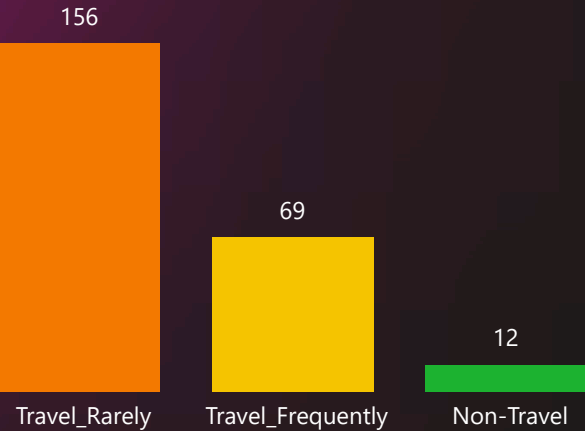
Attrition by Department



Attrition by Marital Status



Attrition by Business Travel

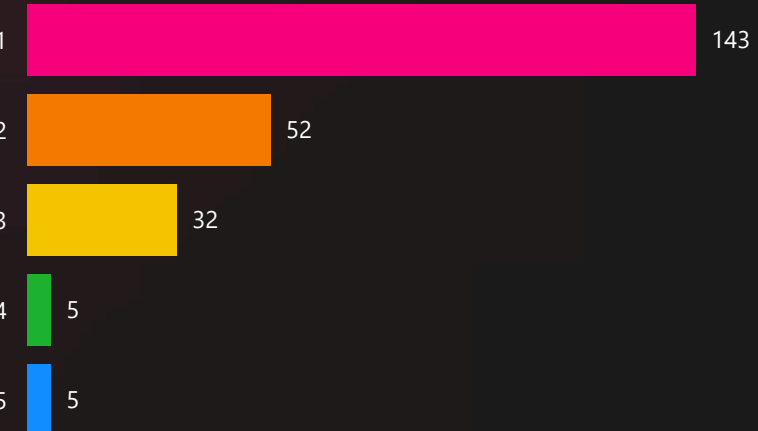


Gender

Female

Male

Attrition by Job Level



Attrition by Total Working Years

