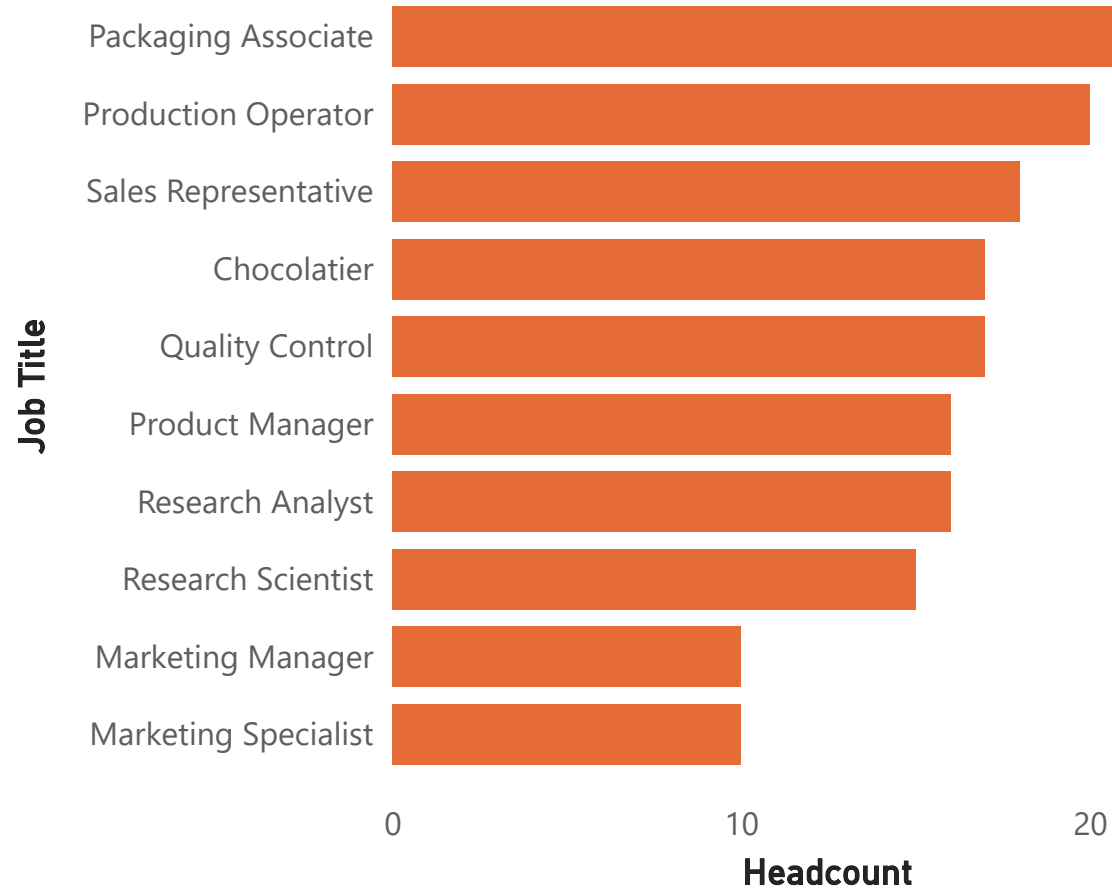
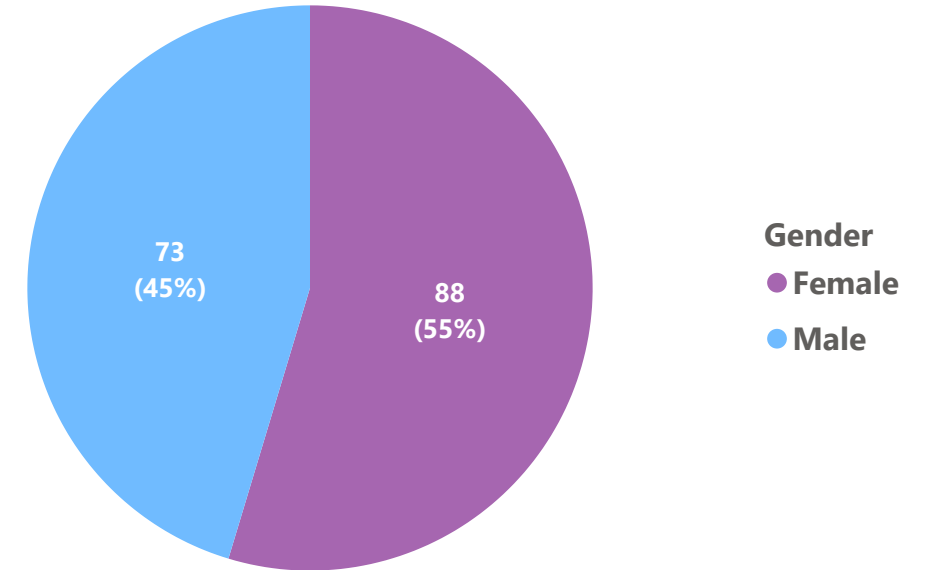


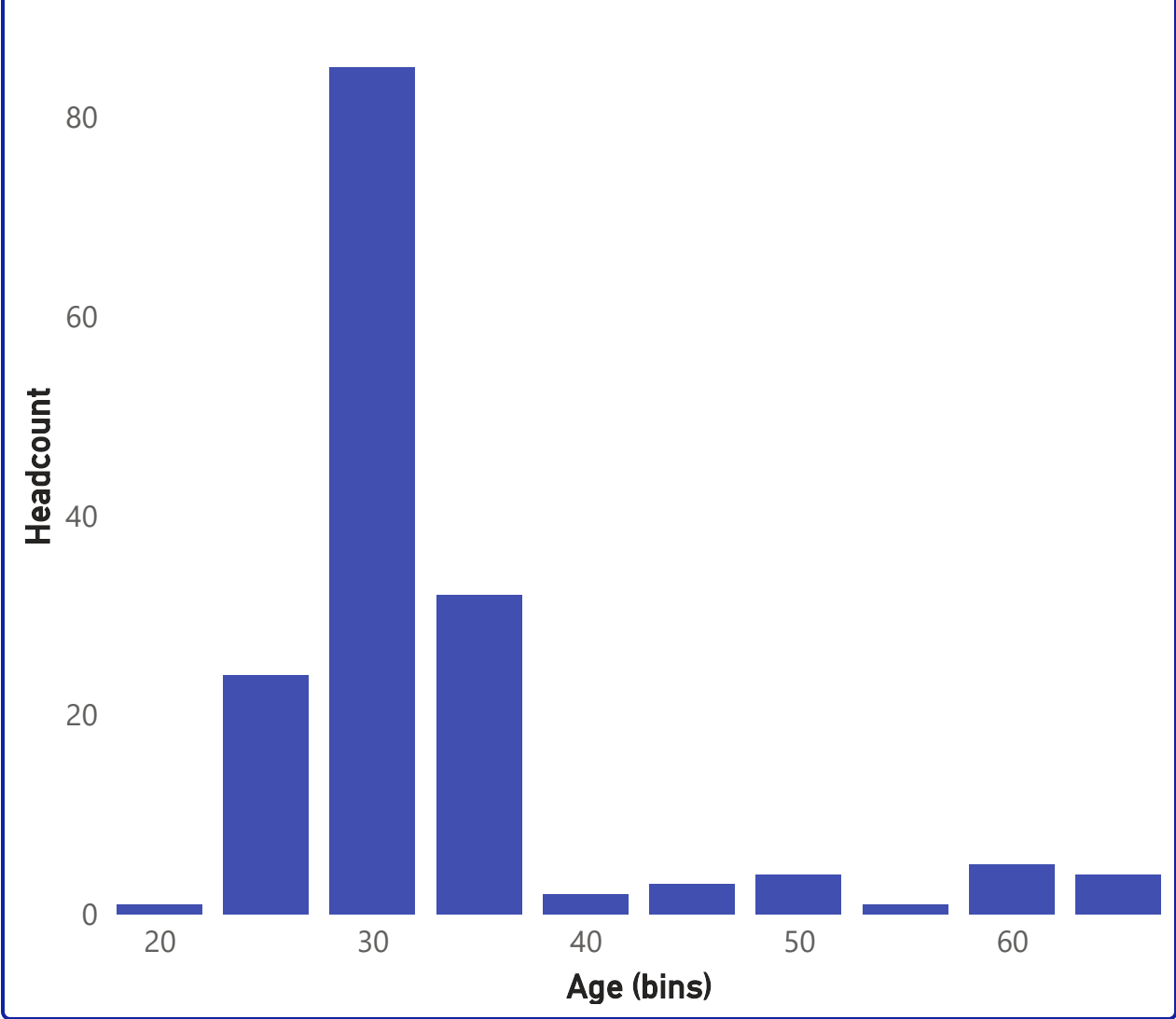
**Headcount by Job Title**



**Headcount by Gender**

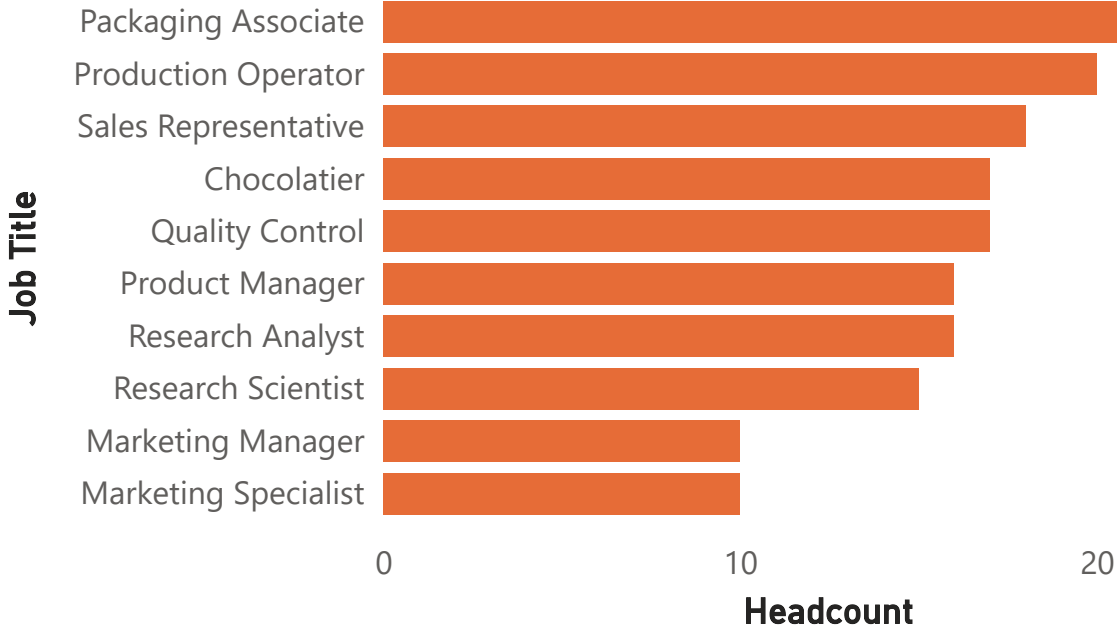


Headcount by Age (bins)



Job Title	Average Salary	Headcount	Min Salary	Max Salary
Product Manager	\$82,825	16	\$80,700	\$85,000
Research Scientist	\$77,567	15	\$76,100	\$79,300
Marketing Manager	\$73,530	10	\$70,800	\$74,900
Marketing Specialist	\$62,170	10	\$60,700	\$63,600
Research Analyst	\$57,813	16	\$55,600	\$60,000
Chocolatier	\$52,176	17	\$51,000	\$54,900
Sales Representative	\$47,511	18	\$45,500	\$49,800
Quality Control	\$43,135	17	\$41,500	\$45,000
Production Operator	\$37,500	20	\$33,000	\$39,800
Packaging Associate	\$33,409	22	\$28,900	\$36,200
<b>Total</b>	<b>\$54,231</b>	<b>161</b>	<b>\$28,900</b>	<b>\$85,000</b>

Headcount by Job Title



Name	Emp ID	Gender	Sum of Salary
Aarav Verma	AC0121	Male	85000
Ambros Murthwaite	AC0052	Female	84800
Shayne Stegel	AC0073	Male	84700
Total			254500

Name	Emp ID	Gender	Sum of Salary
Virginia McConville	AC0044	Male	29700
Allene Gobbet	AC0054	Male	29000
Husein Augar	AC0011	Male	28900
Total			87600

**Education Qualification, Salary and Qualification ID**

**Education Qualification**   ● Bachelor's Degree   ● Diploma   ● High School Diploma   ● Master's Degree



First Characters

▼

☐ A

☐ B

☐ C

☐ D

☐ E

☐ F

☐ G

☐ H

☐ J

☐ K

☐ L

☐ M

☐ N

☐ O

☐ P

☐ R

☒ S

☐ T

☐ V

☐ W

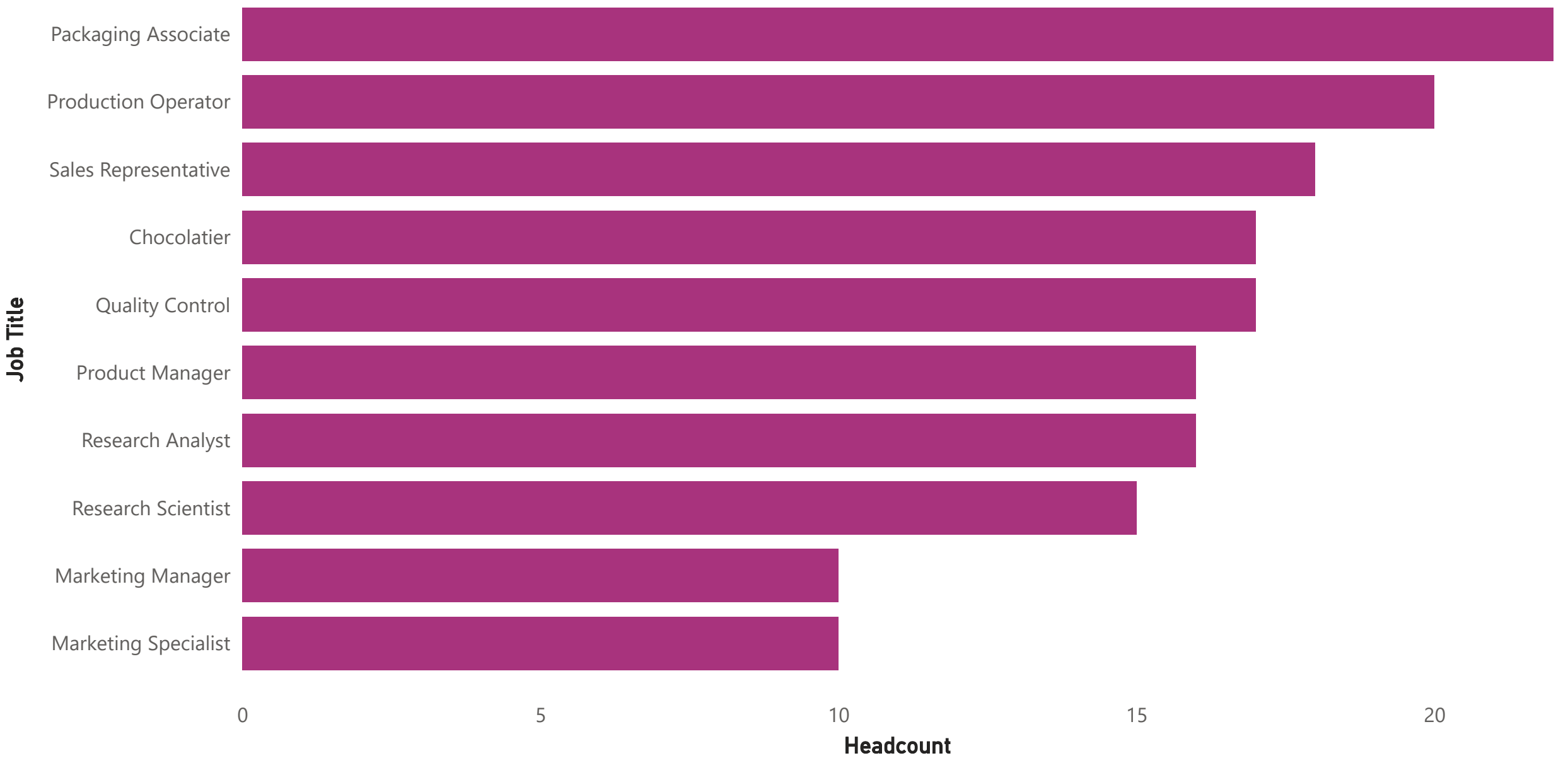
☐ Z

Emp ID	Name	Job Title	Sum of Salary
AC0060	Shari McNee	Packaging Associate	\$ 36,200
AC0071	Sibyl Dunkirk	Production Operator	\$ 37,000
AC0073	Shayne Stegel	Product Manager	\$ 84,700
AC0088	Simon Kembery	Packaging Associate	\$ 36,200
AC0100	Samaira Agarwal	Packaging Associate	\$ 36,200
AC0106	Siya Trivedi	Research Scientist	\$ 76,100
AC0124	Siya Rawat	Research Scientist	\$ 77,500
AC0142	Siya Sharma	Research Scientist	\$ 77,800
AC0160	Siya Sharma	Research Scientist	\$ 76,900
Total			\$ 5,38,600

Headcount

9

Headcount and LBL over 20 Days by Job Title



# HR DASHBOARD

Headcount

161

Average Salary

\$54K

Average Leave Balance

16.42

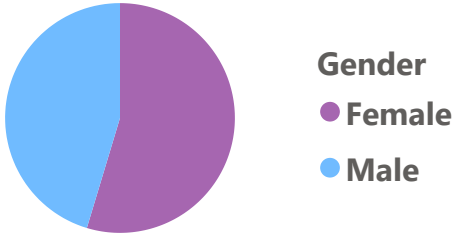
LBL over 20 Days

29

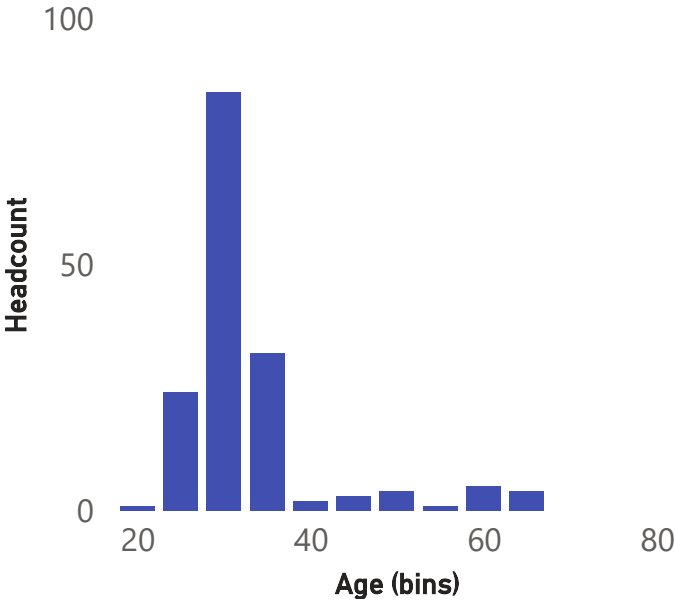
Headcount by Job Title



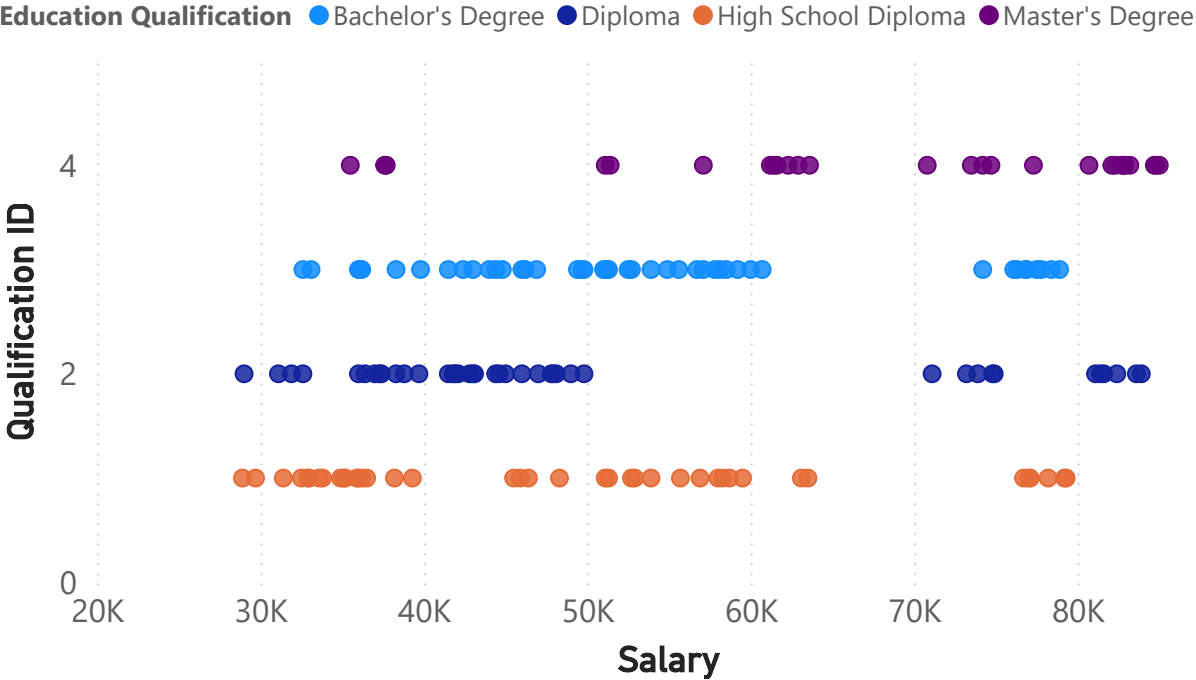
Headcount by Gender



Headcount by Age (bins)



Education Qualification, Salary and Qualification ID



Headcount and LBL over 20 Days by Job Title

