




# EMPLOYEE DATA ANALYSIS USING EXCEL

SWETHA. S

1. REGISTER NO: 312219940
  2. DEPARTMENT: BACHELOR OF COMMERCE
  3. COLLEGE: PERI COLLEGE OF ARTS AND SCIENCE
- 




# TITLE

## EMPLOYEE PERFORMANCE ANALYSIS USING EXCEL





# TABLE OF CONTENTS

1. PROBLEM STATEMENT
  2. PROJECT OVERVIEW
  3. END USERS
  4. OUR SOLUTION AND PROPOSITION
  5. DATASET DESCRIPTION
  6. MODELLI NG
  7. RESULTS AND DISCUSSION
  8. CONCLUSION
- 


## **PROBLEM STATEMENT**

- A PROBLEM STATEMENT IS AN OVERVIEW OF A CHALLENGE YOU'RE FACING THAT EXPLAINS AN ISSUE'S CAUSE, IMPACT, AND POTENTIAL SOLUTIONS.



# **PROJECT OVERVIEW**

A PROJECT OVERVIEW IS A CONCISE DOCUMENT THAT SUMMARIZES THE KEY ELEMENTS OF A PROJECT, INCLUDING ITS GOALS, OBJECTIVES, SCHEDULE, BUDGET, AND RESOURCES. IT'S A USEFUL TOOL FOR KEEPING EVERYONE INVOLVED IN A PROJECT INFORMED AND ALIGNED, AND CAN BE USED AS A REFERENCE THROUGHOUT THE PROJECT'S LIFECYCLE.



## **END USERS**

- **AN END USER IS A PERSON OR OTHER ENTITY THAT CONSUMES OR MAKES USE OF THE GOODS OR SERVICES PRODUCED BY BUSINESSES.**



# DATASET DESCRIPTION

A DATASET IS A SET OR COLLECTION OF DATA. THIS SET IS NORMALLY PRESENTED  
IN A TABULAR PATTERN. EVERY COLUMN **DESCRIBES** A PARTICULAR  
VARIABLE.



# **MODELLI NG**


MODELLI NG INVOLVES MAKING A REPRESENTATION OF SOMETHING. CREATING A TINY, FUNCTIONING VOLCANO IS AN EXAMPLE OF MODELLI NG. TEACHERS USE MODELLI NG WHEN THEY HAVE A CLASS ELECTION THAT REPRESENTS A LARGER ONE, LIKE A PRESIDENTIAL ELECTION.





## **RESULTS AND DISCUSSION**

IN A RESEARCH PAPER, THE RESULTS SECTION PRESENTS THE FINDINGS OF A STUDY, WHILE THE DISCUSSION SECTION EXPLAINS THE MEANING OF THOSE FINDINGS.



# CONCLUSION

A CONCLUSION IS THE FINAL SECTION OF A PROJECT THAT SUMMARIZES THE MAIN POINTS AND WRAPS UP THE WORK. HERE ARE SOME TIPS FOR WRITING A CONCLUSION