

Super Store Sales Dashboard

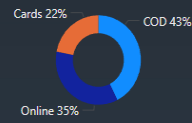
Central

East

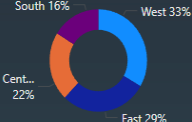
South

West

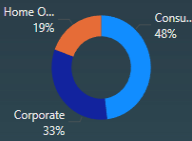
Sum of Sales by Payment Mode



Sum of Sales by Region



Sum of Sales by Segment



Sales

1.57M

Quantity

22K

Profits

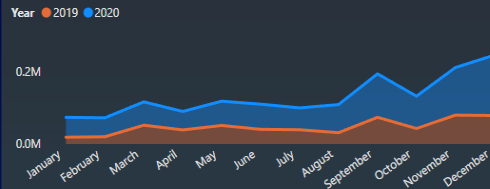
175.26K

Ship Days

4

Sales Forecast

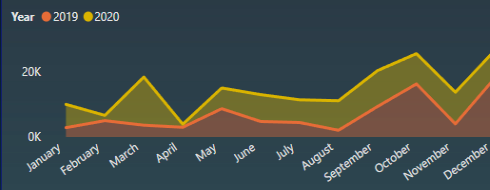
Monthly Sales by YoY



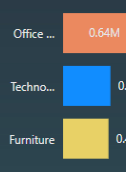
Sales by Ship Mode



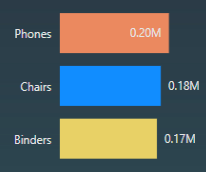
Monthly Sales by YoY



Sales by Category



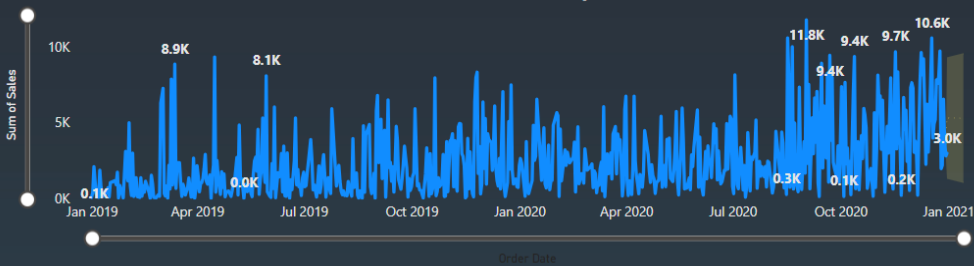
Sub - Category



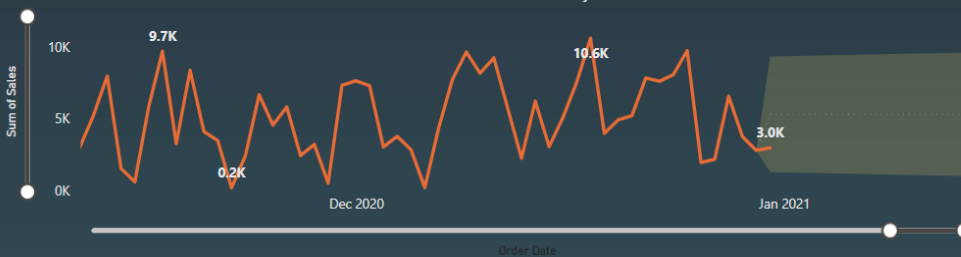
Super Store Sales Forecast for 15 Days

Back Button

Sales Forecast - 15 days



Sales Forecast - 15 days



Sales by States



