

TOTAL TRIP

540

TOT REVENUE

108M

TOT PASSENGERS

238K

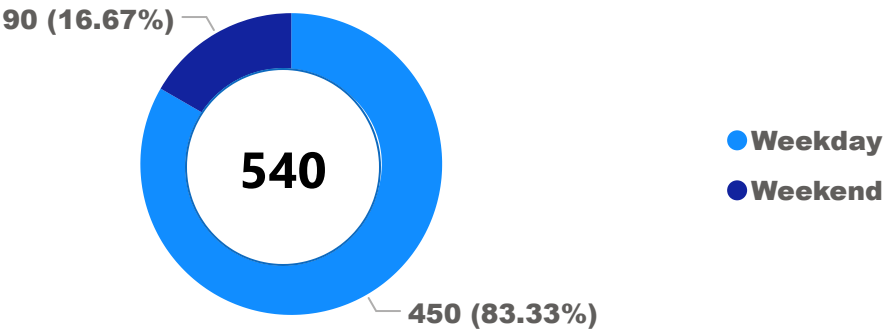
REPEAT PASSENGERS

61K

NEW PASSENGERS

177K

WEEKDAY Vs WEEKEND TRIP BY CITY

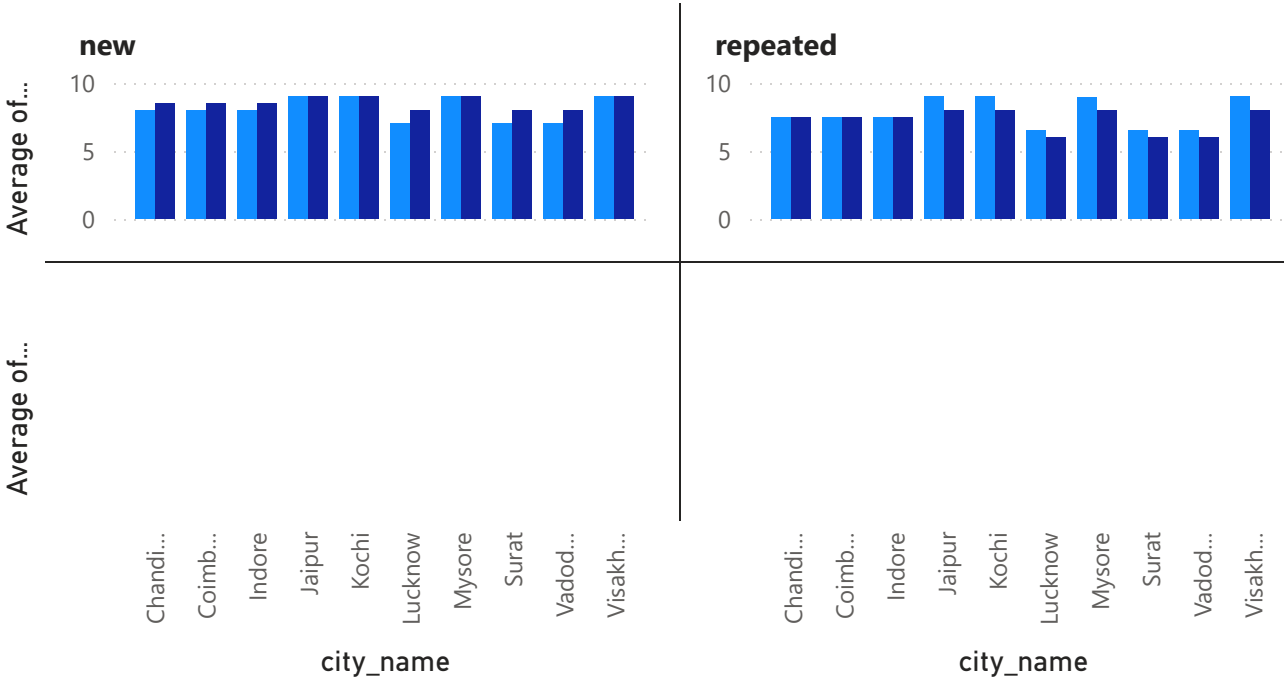


CITY NAME

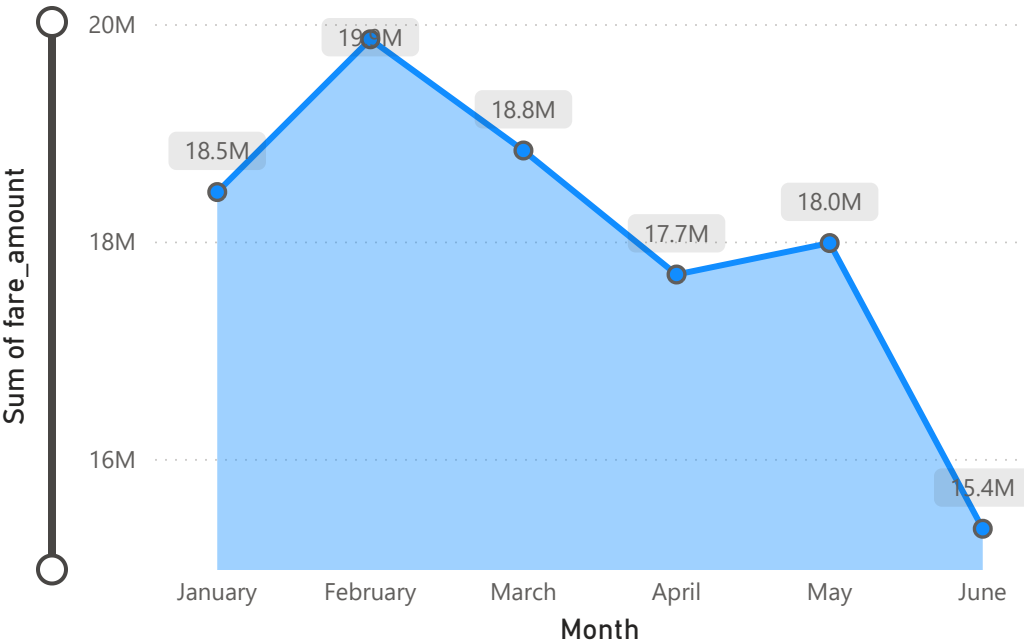
Chandigarh	Indore	Kochi	Mysore	Vadodara
Coimbatore	Jaipur	Lucknow	Surat	Visakhapatnam

AVG RATINGBY CITY AND PASSENGER TYPE

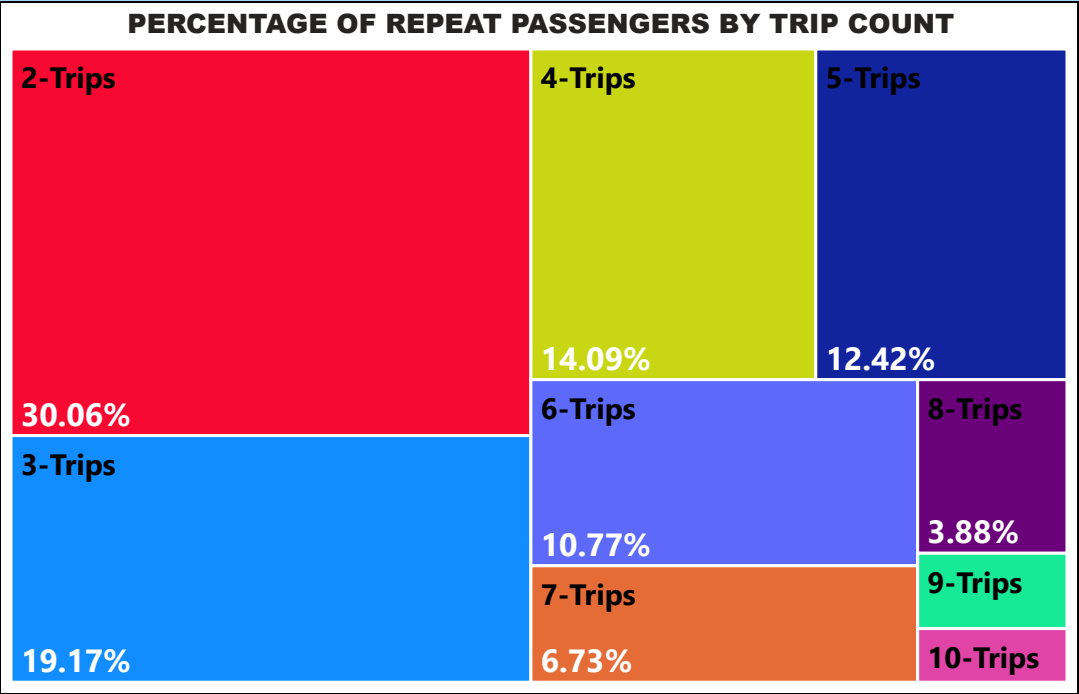
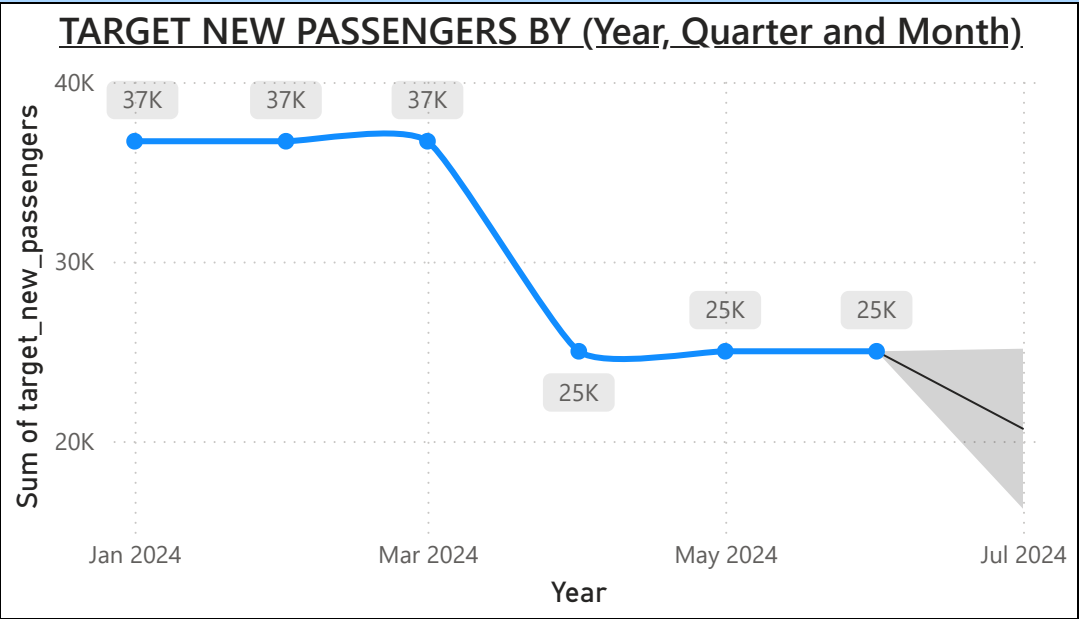
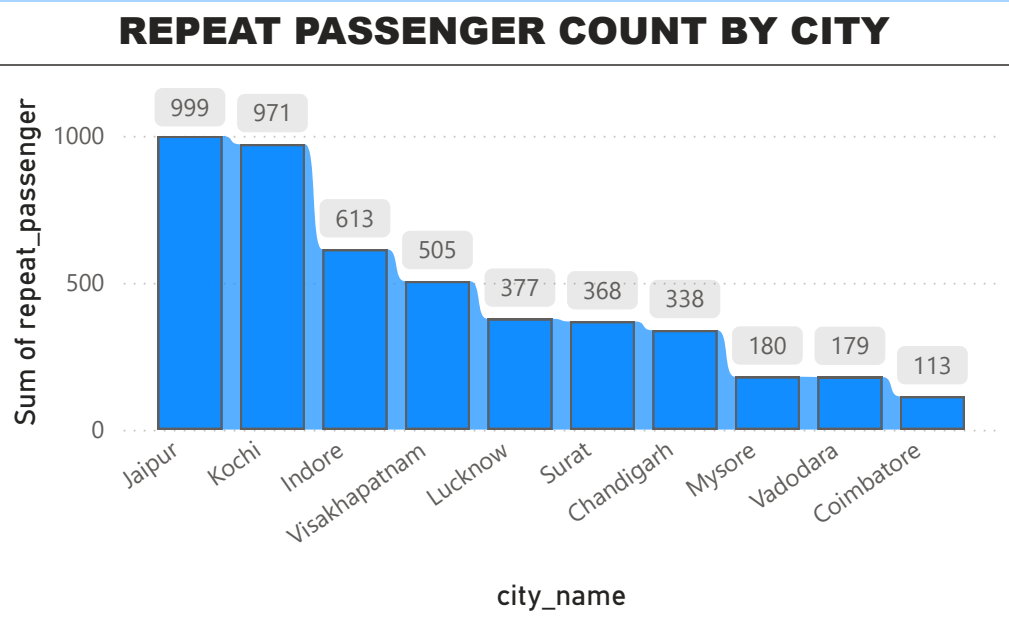
● Average of driver_rating ● Average of passenger_rating



HIGHEST REVENUE BY MONTH



CITY NAME
Chandigarh
Coimbatore
Indore
Jaipur
Kochi
Lucknow
Mysore
Surat
Vadodara
Visakhapatnam



AVERAGE REVENUE PER KM			
trip_id	Average of km	Average of revenue	Sum of avg...
TRPCHA24010100386a73	25.00	251.00	10.04
TRPCHA24010103b568f3	29.00	287.00	9.90
TRPCHA2401010489bc6e	19.00	197.00	10.37
TRPCHA2401010541f732	12.00	134.00	11.17
TRPCHA24010107079228	34.00	332.00	9.76
TRPCHA2401010b0c871f	34.00	332.00	9.76
TRPCHA2401010bd828e7	14.00	152.00	10.86
TRPCHA2401010becb165	17.00	179.00	10.53
TRPCHA2401010df64041	23.00	233.00	10.13
TRPCHA2401010fbfff71	17.00	179.00	10.53
TRPCHA2401011012dbe5	16.00	170.00	10.63
TRPCHA240101115e2f53	32.00	314.00	9.81
TRPCHA240101115e2f53	32.00	314.00	9.81
Total	19.13	254.02	54,76,963.38