

1

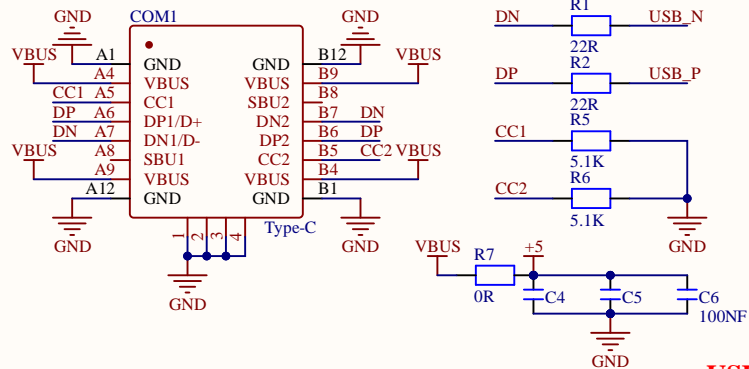
2

3

4

A

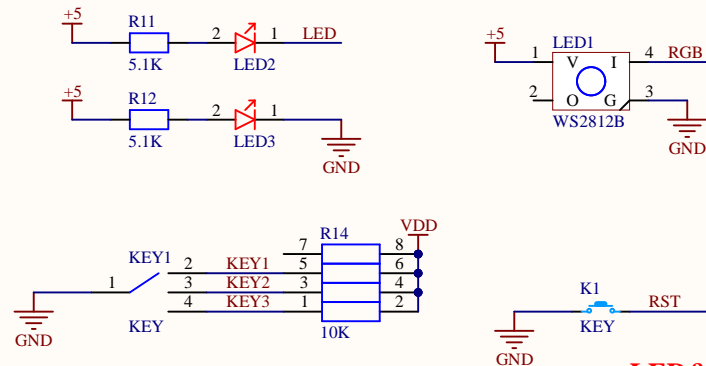
A



USB

B

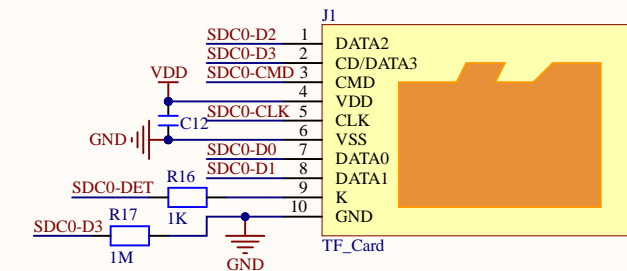
B



LED&KEY

C

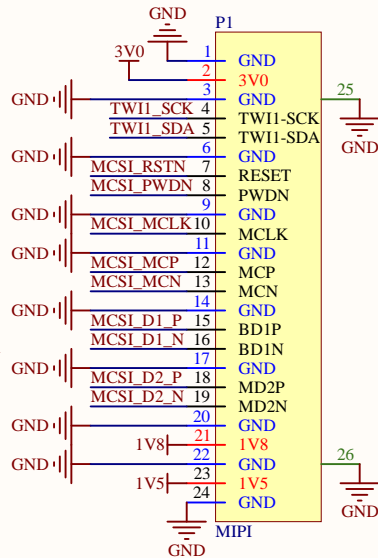
C



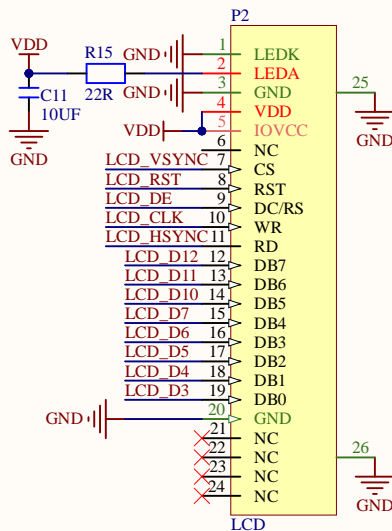
TF_CARD

D

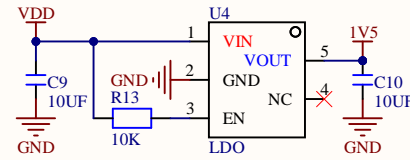
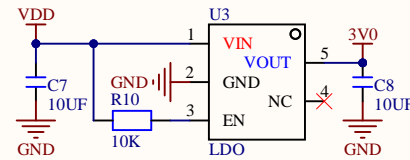
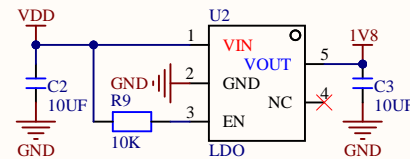
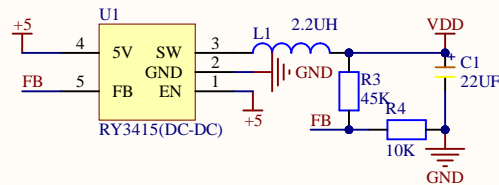
D



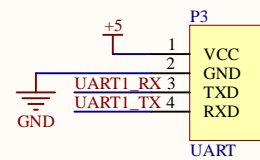
Camera



LCD



POWER



Title V831_Camera.PrjPcb Revision: *

Date: 2023/6/13

Time: 22:09:52

Size: A4

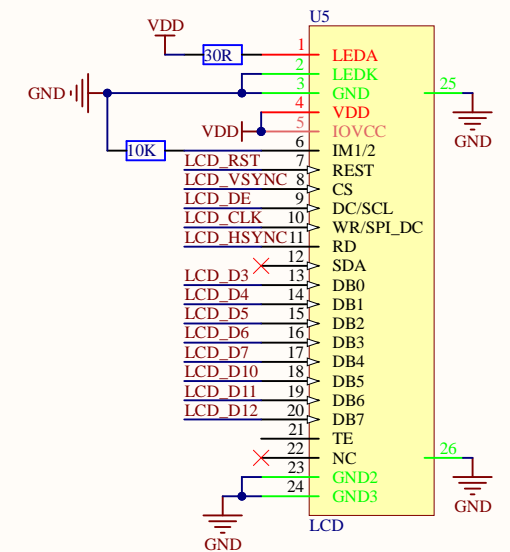
Author: *

Sheet 1 of 2

Unit: *

File: E:\开源工程\PCB_Linux\V831_Camera\V831.SchDoc





| | | | |
|---|-----------|-----------------------|--|
| Title: V831_Camera.PrjPcb | | Revision: * | |
| Date: 2023/6/13 | | Time: 22:09:52 | |
| Size: A4 | Author: * | | |
| Sheet 2 of 2 | Unit: * | | |
| File: E:\开源工程\PCB_Linux\V831_Camera\V831_CORE_SchDoc | | | |

