

AtliQ Hardwares

FILTERS

region	All
market	All
division	All

Customer
Net Sales Performance

All values in USD








































Customer	2019	2020	2021
Acclaimed Stores	1,4M	2,9M	10,9M
All-Out		0,2M	0,8M
Amazon	12,2M	37,5M	82,1M
Argos (Sainsbury's)	0,4M	0,7M	2,3M
Atlas Stores	0,2M	0,7M	3,2M
Atliq e Store	7,2M	23,7M	53,0M
AtliQ Exclusive	9,6M	17,7M	61,1M
BestBuy	0,9M	1,8M	6,3M
Boulanger	0,2M	0,8M	4,1M
Chip 7	0,6M	1,3M	5,5M
Chiptec		0,4M	3,0M
Control	0,9M	2,2M	7,7M
Coolblue	0,5M	1,2M	4,2M
Costco	1,1M	2,8M	9,3M
Croma	1,7M	2,5M	7,5M
Currys (Dixons Carphone)	0,3M	0,8M	1,9M
Digimarket	0,8M	1,7M	4,1M
Ebay	2,6M	6,3M	15,2M
Electricalsara Stores	0,1M	0,6M	1,9M
Electricalsbea Stores		0,1M	0,7M
Electricalslance Stores	0,1M	0,7M	2,3M
Electricalslytical	1,8M	2,6M	11,9M
Electricalsocity	2,3M	3,5M	12,4M
Electricalsquipo Stores	0,2M	0,7M	3,6M
Elite	0,4M	0,8M	4,1M
Elkjøp	0,5M	1,3M	5,2M
Epic Stores	0,4M	0,9M	4,2M
Euronics	0,4M	0,9M	3,9M
Expert	0,8M	1,8M	6,4M
Expression	1,7M	3,0M	9,8M
Ezone	1,5M	2,0M	7,9M
Flawless Stores	0,1M	0,5M	1,8M
Flipkart	2,9M	8,3M	19,3M
Fnac-Darty	0,5M	0,8M	2,9M
Forward Stores	0,6M	1,5M	4,1M
Girias	1,5M	2,1M	8,7M
Info Stores	0,1M	0,5M	1,8M
Insight	0,4M	1,0M	2,8M
Integration Stores		0,2M	1,4M

AtliQ Hardwares



Leader	4,7M	6,0M	18,8M
Logic Stores	0,2M	0,9M	4,8M
Lotus	1,5M	2,1M	8,1M
Neptune	1,0M	3,4M	16,1M
Nomad Stores	0,5M	1,6M	4,0M
Notebillig	0,2M	0,4M	1,1M
Nova		0,0M	0,4M
Novus	1,9M	3,7M	9,9M
Otto	0,3M	0,4M	1,2M
Premium Stores	0,5M	1,1M	3,9M
Propel	1,6M	2,5M	10,8M
Radio Popular	0,5M	1,5M	5,3M
Radio Shack	0,8M	1,7M	5,4M
Reliance Digital	1,6M	2,6M	9,7M
Relief	0,4M	1,0M	4,1M
Sage	4,8M	6,4M	20,7M
Saturn	0,2M	0,4M	1,2M
Sorefoz	0,6M	1,1M	4,7M
Sound	0,6M	1,7M	4,4M
Staples	1,2M	2,9M	8,8M
Surface Stores	0,1M	0,5M	2,1M
Synthetic	1,9M	4,4M	12,2M
Taobao	0,2M	1,3M	3,3M
UniEuro	0,6M	1,6M	7,3M
Vijay Sales	1,7M	2,1M	8,5M
Viveks	1,6M	2,2M	7,8M
walmart	1,3M	2,6M	9,7M
Zone	0,3M	1,6M	5,3M
Grand Total	87,5M	196,7M	598,9M

21 vs 20

	378,1%
	495,7%
	218,9%
	306,0%
	470,3%
	223,8%
	345,8%
	356,1%
	492,9%
	416,1%
	722,0%
	349,2%
	360,0%
	337,4%
	305,1%
	246,9%
	241,1%
	242,2%
	286,0%
	504,6%
	313,3%
	457,5%
	358,8%
	535,3%
	495,5%
	391,9%
	446,1%
	444,7%
	364,0%
	328,2%
	391,6%
	396,3%
	231,0%
	349,8%
	272,0%
	419,3%
	384,1%
	271,8%
	887,2%



AtliQ Hardwares

314,8%
515,2%
382,6%
471,5%
246,9%
287,4%
2664,9%
264,2%
298,6%
353,1%
440,6%
362,6%
311,5%
377,9%
403,6%
321,5%
310,5%
433,6%
260,3%
307,0%
398,8%
276,0%
248,7%
457,0%
397,8%
348,1%
370,4%
336,2%

304,5%