

Cucumber Report

Dec 2, 2025, 2:57:40 PM

Start : Dec 02, 2:53:13.724 PM

End : Dec 02, 2:57:39.554 PM

Duration : 4 m 25.830 s

Features

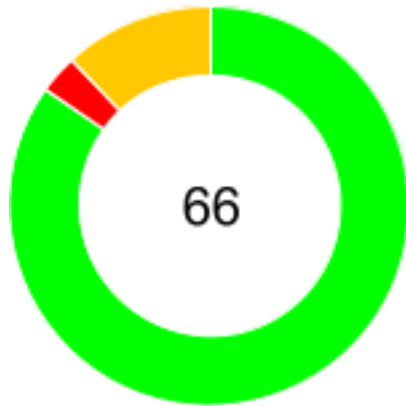
Scenarios

Steps

PASSED - 3
FAILED - 1
SKIPPED - 0

PASSED - 6
FAILED - 2
SKIPPED - 0

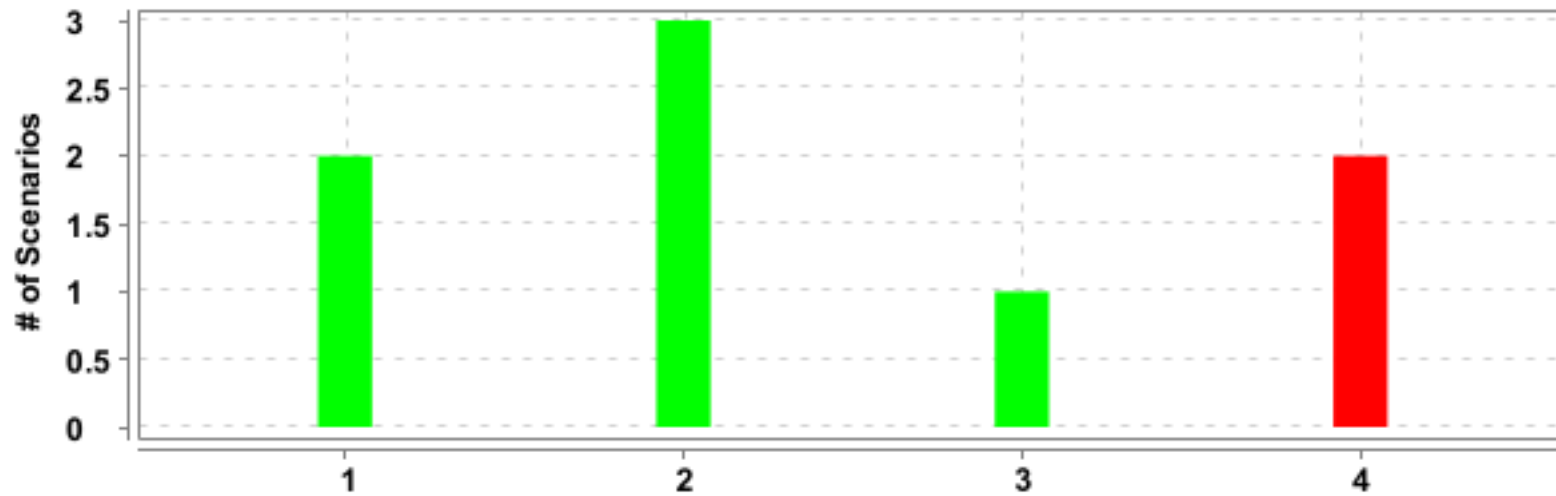
PASSED - 56
FAILED - 2
SKIPPED - 8



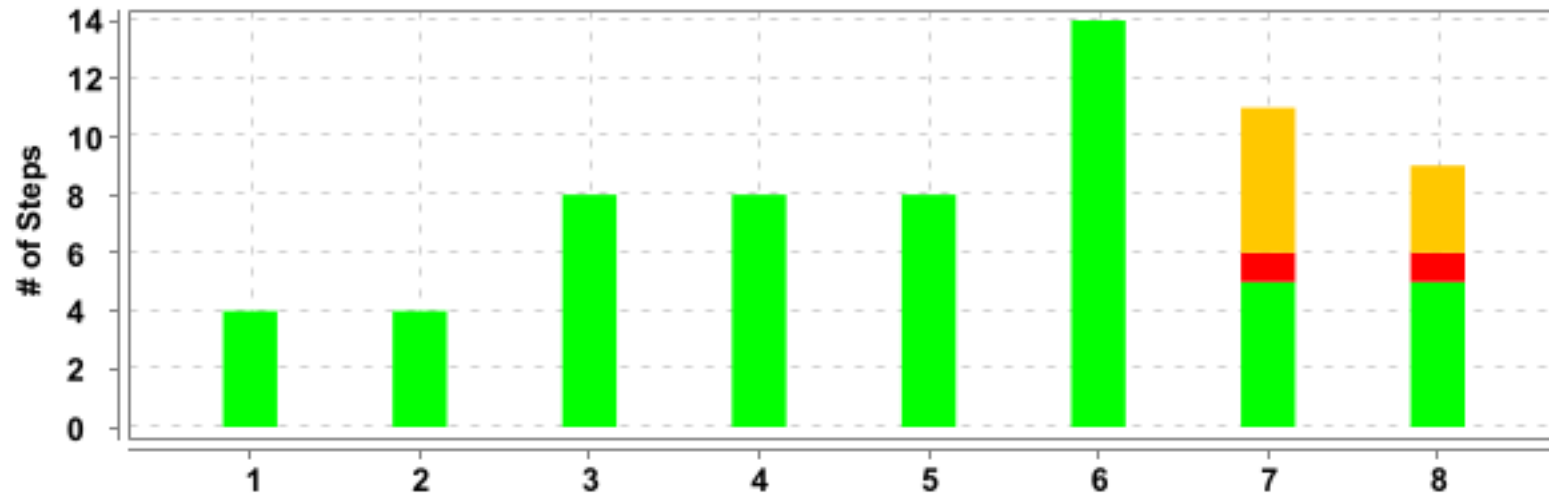
Feature		Scenario				Step			
Name	Duration	T	P	F	S	T	P	F	S
<u>Admin_Login</u>	36.859 s	2	2	0	0	8	8	0	0
<u>Add Employee</u>	1 m 45.880 s	3	3	0	0	24	24	0	0
<u>Adding Employee Personal Details</u>	55.475 s	1	1	0	0	14	14	0	0
<u>Adding Emergency Contact Details</u>	1 m 7.601 s	2	0	2	0	20	10	2	8

#	Feature Name	Scenario Name
1	<u>Adding Emergency Contact Details</u>	<u>Adding Emergency Contact</u>
2		<u>Adding Emergency Contact using excel data table</u>

TAG	Scenario				Feature			
Name	T	P	F	S	T	P	F	S
@All	8	6	2	0	4	3	1	0
@Prod	2	2	0	0	1	1	0	0
@regression	3	3	0	0	1	1	0	0
@smoke	2	1	1	0	2	1	1	0
@usingexceldata	1	0	1	0	1	0	1	0





#	Feature Name	T	P	F	S	Duration
1	<u>Admin_Login</u>	2	2	0	0	36.859 s
2	<u>Add Employee</u>	3	3	0	0	1 m 45.880 s
3	<u>Adding Employee Personal Details</u>	1	1	0	0	55.475 s
4	<u>Adding Emergency Contact Details</u>	2	0	2	0	1 m 7.601 s

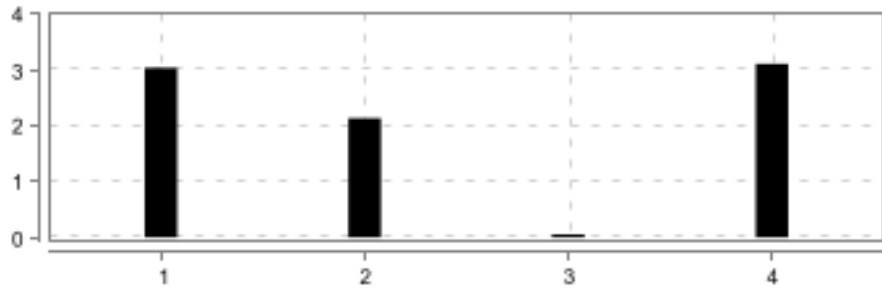



#	Feature Name	Scenario Name	T	P	F	S	Duration
1	<u>Admin_Login</u>	<u>Successful login with data table</u>	4	4	0	0	19.654 s
2		<u>Successful login with data table</u>	4	4	0	0	17.192 s
3	<u>Add Employee</u>	<u>Adding mutiple employees with this table</u>	8	8	0	0	35.824 s
4		<u>Adding mutiple employees with this table</u>	8	8	0	0	34.993 s
5		<u>Adding mutiple employees with this table</u>	8	8	0	0	35.057 s
6	<u>Adding Employee Personal Details</u>	<u>Adding Employee Details</u>	14	14	0	0	55.475 s
7	<u>Adding Emergency Contact Details</u>	<u>Adding Emergency Contact</u>	11	5	1	5	33.889 s
8		<u>Adding Emergency Contact using excel data table</u>	9	5	1	3	33.706 s

Admin_Login

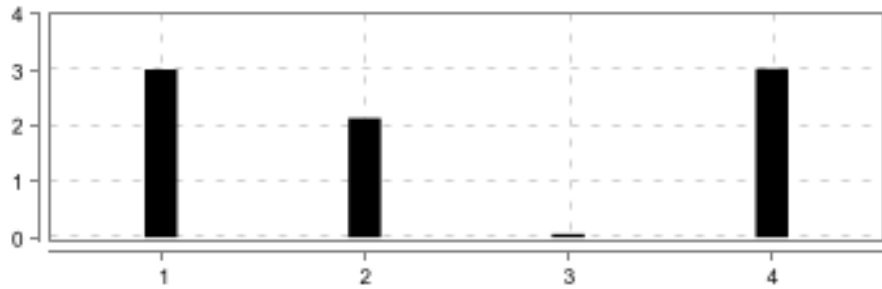

PASSED	DURATION - 36.859 s	Scenarios		Steps	
/ 2:53:13.724 PM // 2:53:50.583 PM /		Total - 2		Total - 8	
		Pass - 2		Pass - 8	
		Fail - 0		Fail - 0	
		Skip - 0		Skip - 0	

Successful login with data table

<div>PASSED</div>	<div>DURATION - 19.654 s</div>	<div></div>	<div>Steps</div> <div>Total - 4</div> <div>Pass - 4</div> <div>Fail - 0</div> <div>Skip - 0</div>	<div></div>
<div>/ 2:53:13.730 PM // 2:53:33.384 PM /</div>				
<div>Admin_Login</div>				
<div>@All @Prod</div>				



#	Step / Hook Details	Status	Duration
1	Given Launch chrome browser	PASSED	3.036 s
2	When User enter user id as "Admin" and password as "admin123"	PASSED	2.135 s
3	And User click on login button	PASSED	0.054 s
4	Then PageTitle should be "OrangeHRM"	PASSED	3.106 s

Successful login with data table

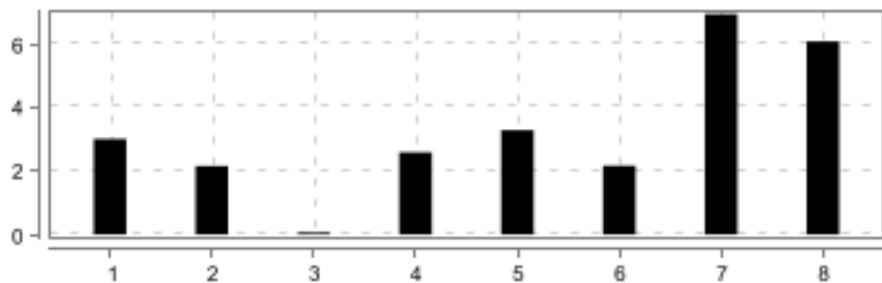

<div>PASSED</div>	<div>DURATION - 17.192 s</div>	<div></div>	<div>Steps</div> <div>Total - 4</div> <div>Pass - 4</div> <div>Fail - 0</div> <div>Skip - 0</div>	<div></div>
<div>/ 2:53:33.391 PM // 2:53:50.583 PM /</div>				
<div>Admin_Login</div>				
<div>@All @Prod</div>				

#	Step / Hook Details	Status	Duration
1	Given Launch chrome browser	PASSED	3.007 s
2	When User enter user id as "Admin" and password as "ad123"	PASSED	2.135 s
3	And User click on login button	PASSED	0.056 s
4	Then PageTitle should be "OrangeHRM"	PASSED	3.018 s

Add Employee

PASSED	DURATION - 1 m 45.880 s	Scenarios		Steps	
/ 2:53:50.589 PM // 2:55:36.469 PM /		Total - 3		Total - 24	
		Pass - 3		Pass - 24	
		Fail - 0		Fail - 0	
		Skip - 0		Skip - 0	

Adding mutiple employees with this table

PASSED		DURATION - 35.824 s			Steps Total - 8 Pass - 8 Fail - 0 Skip - 0	
/ 2:53:50.589 PM // 2:54:26.413 PM /						
Add Employee						
@All @regression						

#	Step / Hook Details	Status	Duration
1	Given Launch chrome browser	PASSED	3.004 s
2	When User enter user id as "Admin" and password as "admin123"	PASSED	2.157 s
3	And User click on login button	PASSED	0.064 s
4	When user clicks on PIM page	PASSED	2.589 s
5	And user clicks on add new employee	PASSED	3.286 s
6	And user enters "jim","sydney","dsouza"	PASSED	2.170 s
7	And user clicks on add image	PASSED	6.943 s
8	Then user clicks on save	PASSED	6.079 s

Adding mutiple employees with this table

PASSED	DURATION - 34.993 s		Steps Total - 8 Pass - 8 Fail - 0 Skip - 0	
/ 2:54:26.416 PM // 2:55:01.409 PM /				
Add Employee				
@All @regression				

#	Step / Hook Details	Status	Duration
1	Given Launch chrome browser	PASSED	3.008 s
2	When User enter user id as "Admin" and password as "admin123"	PASSED	2.129 s
3	And User click on login button	PASSED	0.041 s
4	When user clicks on PIM page	PASSED	2.745 s
5	And user clicks on add new employee	PASSED	3.281 s
6	And user enters "shiva","nand","giri"	PASSED	2.166 s
7	And user clicks on add image	PASSED	6.099 s
8	Then user clicks on save	PASSED	6.076 s



Adding mutple employees with this table

PASSED	DURATION - 35.057 s		Steps Total - 8 Pass - 8 Fail - 0 Skip - 0	
/ 2:55:01.412 PM // 2:55:36.469 PM /				
Add Employee				
@All @regression				

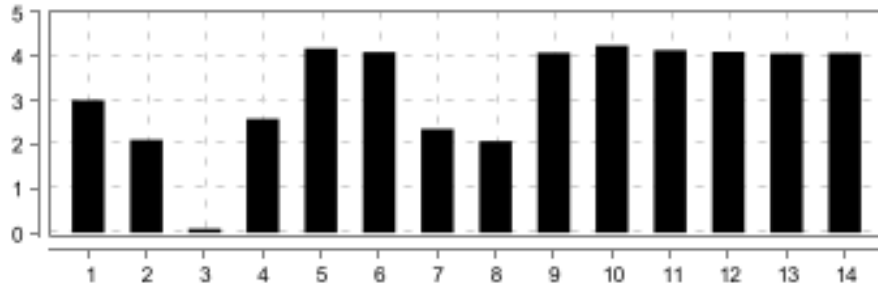
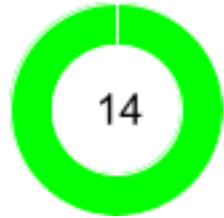
#	Step / Hook Details	Status	Duration
1	Given Launch chrome browser	PASSED	3.012 s
2	When User enter user id as "Admin" and password as "admin123"	PASSED	2.117 s
3	And User click on login button	PASSED	0.064 s
4	When user clicks on PIM page	PASSED	2.871 s
5	And user clicks on add new employee	PASSED	3.288 s

#	Step / Hook Details	Status	Duration
6	And user enters "prathamesh","null","patil"	PASSED	2.194 s
7	And user clicks on add image	PASSED	6.079 s
8	Then user clicks on save	PASSED	6.072 s

Adding Employee Personal Details

PASSED	DURATION - 55.475 s	Scenarios		Steps	
/ 2:55:36.474 PM // 2:56:31.949 PM /		Total - 1		Total - 14	
		Pass - 1		Pass - 14	
		Fail - 0		Fail - 0	
		Skip - 0		Skip - 0	



Adding Employee Details

PASSED	DURATION - 55.475 s	 <table border="1"><thead><tr><th>Step</th><th>Count</th></tr></thead><tbody><tr><td>1</td><td>3</td></tr><tr><td>2</td><td>2</td></tr><tr><td>3</td><td>0.2</td></tr><tr><td>4</td><td>2.6</td></tr><tr><td>5</td><td>4.2</td></tr><tr><td>6</td><td>4.1</td></tr><tr><td>7</td><td>2.4</td></tr><tr><td>8</td><td>2.1</td></tr><tr><td>9</td><td>4.1</td></tr><tr><td>10</td><td>4.3</td></tr><tr><td>11</td><td>4.2</td></tr><tr><td>12</td><td>4.1</td></tr><tr><td>13</td><td>4.1</td></tr><tr><td>14</td><td>4.1</td></tr></tbody></table>	Step	Count	1	3	2	2	3	0.2	4	2.6	5	4.2	6	4.1	7	2.4	8	2.1	9	4.1	10	4.3	11	4.2	12	4.1	13	4.1	14	4.1	<div>Steps</div> <div>Total - 14</div> <div>Pass - 14</div> <div>Fail - 0</div> <div>Skip - 0</div> <div><div>14</div></div>
Step	Count																																
1	3																																
2	2																																
3	0.2																																
4	2.6																																
5	4.2																																
6	4.1																																
7	2.4																																
8	2.1																																
9	4.1																																
10	4.3																																
11	4.2																																
12	4.1																																
13	4.1																																
14	4.1																																
/ 2:55:36.474 PM // 2:56:31.949 PM /																																	
Adding Employee Personal Details																																	
@All @smoke																																	

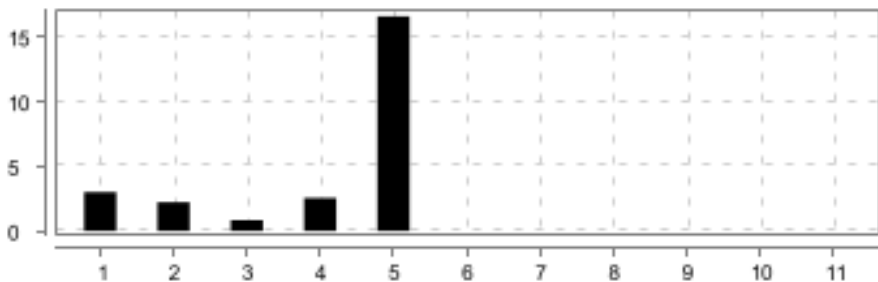
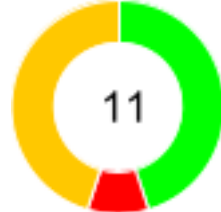
#	Step / Hook Details	Status	Duration
1	Given Launch chrome browser	PASSED	3.005 s
2	When User enter user id as "Admin" and password as "admin123"	PASSED	2.110 s
3	And User click on login button	PASSED	0.093 s
4	And user clicks on PIM page	PASSED	2.581 s
5	When User enters "Jim"	PASSED	4.175 s
6	And User clicks on search	PASSED	4.091 s
7	And User clicks on the searched user	PASSED	2.348 s
8	And User enters driver liscense number	PASSED	2.074 s
9	And User enter "2025-30-11" date	PASSED	4.080 s
10	And User enter his nationality	PASSED	4.245 s

#	Step / Hook Details	Status	Duration
11	And User enters his marital status	PASSED	4.138 s
12	And User enter his "2000-09-02"	PASSED	4.102 s
13	And User enter his gender	PASSED	4.062 s
14	Then User clicks on save	PASSED	4.072 s

Adding Emergency Contact Details

FAILED	DURATION - 1 m 7.601 s	Scenarios		Steps	
/ 2:56:31.953 PM // 2:57:39.554 PM /		Total - 2		Total - 20	
		Pass - 0		Pass - 10	
		Fail - 2		Fail - 2	
		Skip - 0		Skip - 8	

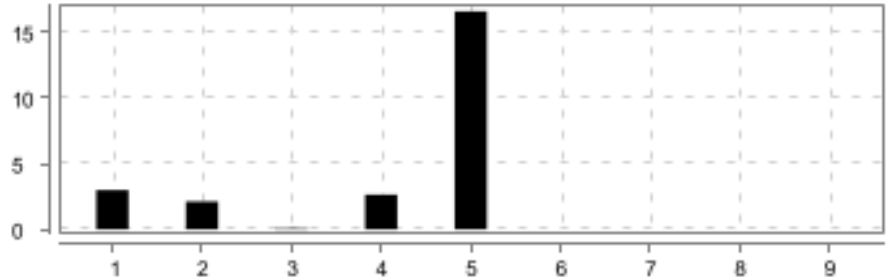
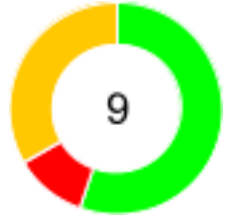
Adding Emergency Contact

<div>FAILED</div> <div>DURATION - 33.889 s</div>			<div>Steps</div> <div>Total - 11</div> <div>Pass - 5</div> <div>Fail - 1</div> <div>Skip - 5</div>	
/ 2:56:31.953 PM // 2:57:05.842 PM /				
Adding Emergency Contact Details				
@All @smoke				

#	Step / Hook Details	Status	Duration
1	Given Launch chrome browser	PASSED	3.015 s
2	When User enter user id as "Admin" and password as "admin123"	PASSED	2.214 s
3	And User click on login button	PASSED	0.833 s
4	And user clicks on PIM page	PASSED	2.545 s
5	And user enters employee name "jim"	PASSED	16.589 s
6	And User clicks on search	FAILED	0.010 s
	java.lang.NullPointerException: Cannot invoke "PageObject2.EmployeePersonalDetails.clickSearch()" because "this.epd" is null at stepDefinition2.PersonalDetailsSteps.user_clicks_on_search(PersonalDetailsSteps.java:40) at ?.User clicks on search(file:///C:/Users/dsouz/eclipse-workspace/CucumberFramework5/src/test/resources/Features2/4)EmergencyContact.feature:10)		

#	Step / Hook Details	Status	Duration
	* Not displayable characters are replaced by '?'. And User clicks on the searched user	SKIPPED	0.001 s
7	When user clicks on Emergency Contact page	SKIPPED	0.000 s
8	And user enter his name	SKIPPED	0.000 s
9	And user enter his relationship	SKIPPED	0.000 s
10	And user enter his mobile number	SKIPPED	0.000 s
11			

Adding Emergency Contact using excel data table

FAILED	DURATION - 33.706 s		Steps Total - 9 Pass - 5 Fail - 1 Skip - 3	
/ 2:57:05.848 PM // 2:57:39.554 PM /				
Adding Emergency Contact Details				
@All @usingexceldata				

#	Step / Hook Details	Status	Duration
1	Given Launch chrome browser	PASSED	3.003 s
2	When User enter user id as "Admin" and password as "admin123"	PASSED	2.116 s
3	And User click on login button	PASSED	0.082 s
4	And user clicks on PIM page	PASSED	2.644 s
5	And user enters employee name "jim"	PASSED	16.603 s
6	And User clicks on search java.lang.NullPointerException: Cannot invoke "PageObject2.EmployeePersonalDetails.clickSearch()" because "this.epd" is null at stepDefinition2.PersonalDetailsSteps.user_clicks_on_search(PersonalDetailsSteps.java:40) at ?.User clicks on search(file:///C:/Users/dsouz/eclipse-workspace/CucumberFramework5/src/test/resources/Features2/4)EmergencyContact.feature:10) * Not displayable characters are replaced by '?'. And User clicks on the searched user	FAILED	0.002 s
7	When user fills the data from excel "EmergencyContact.xlsx" and sheet "Sheet1"	SKIPPED	0.000 s
8	Then it will show successful message	SKIPPED	0.001 s
9		SKIPPED	0.000 s