

## HR ANALYTICS DASHBOARD



1470

Employee Count

16.12

Attrition Rate

36.92

Average Age

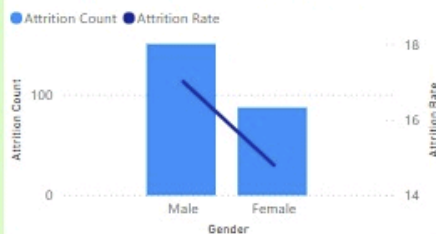
237

Attrition Count

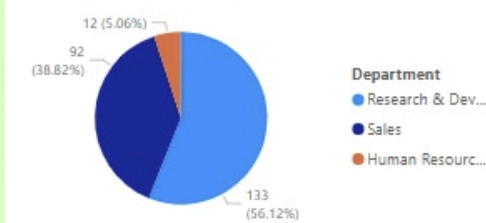
1233

Active Employee

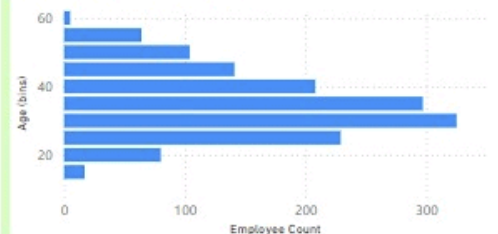
Attrition Count and Attrition Rate by Gender



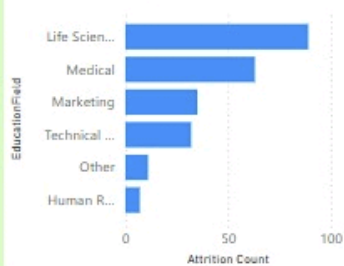
Attrition Count by Department



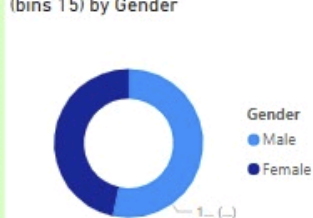
Employee Count by Age (bins)



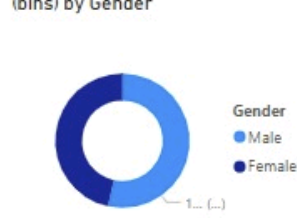
Attrition Count by EducationField



Attrition Rate and Count of Age (bins 15) by Gender



Attrition Rate and Count of Age (bins) by Gender



JobRole	1	2	3	4	Total
Sales Representative	12	21	27	23	83
Sales Executive	69	54	91	112	326
Research Scientist	54	53	90	95	292
Research Director	15	16	27	22	80
Manufacturing Director	26	32	49	38	145
Manager	21	21	27	33	102
Laboratory Technician	56	48	75	80	259
Human Resources	10	16	13	13	52
Healthcare Representative	26	19	43	43	131
<b>Total</b>	<b>289</b>	<b>280</b>	<b>442</b>	<b>459</b>	<b>1470</b>