

Tabs and Chords

Table of contents

[Tabs](#)

[A Horse With No Name - America \(Chords from ultimate-guitar.com\)](#)
[Across The Universe - The Beatles \(Chords from ultimate-guitar.com\)](#)
[Blackbird - The Beatles \(Tab from ultimate-guitar.com\)](#)
[Blackbird - Beatles \(Tab from guitartabs.cc\)](#)
[Comme Toi - Jean-Jacques Goldman \(Chords from ultimate-guitar.com\)](#)
[Dance Monkey - Tones And I \(Chords from ultimate-guitar.com\)](#)
[Diamonds And Rust - Joan Baez \(Chords from ultimate-guitar.com\)](#)
[Dont Look Back In Anger - Oasis \(Chords from ultimate-guitar.com\)](#)
[Enjoy The Silence - Depeche Mode \(Chords from ultimate-guitar.com\)](#)
[Everybody Hurts - R.E.M. \(Chords from ultimate-guitar.com\)](#)
[Everybody Hurts - R.E.M. \(Tab from ultimate-guitar.com\)](#)
[Far From Any Road - The Handsome Family \(Chords from ultimate-guitar.com\)](#)
[Far From Any Road - The Handsome Family \(Tab from ultimate-guitar.com\)](#)
[Far From Any Road True Detective Theme - The Handsome Family \(Chords from ultimate-guitar.com\)](#)
[Feeling Good - Muse \(Chords from ultimate-guitar.com\)](#)
[Fly Me To The Moon - Frank Sinatra \(Ukulele from ultimate-guitar.com\)](#)
[Frozen - Let It Go - Misc Cartoons \(Chords from ultimate-guitar.com\)](#)
[Grace - Jeff Buckley \(Chords from ultimate-guitar.com\)](#)
[Grace - Jeff Buckley \(Tab from ultimate-guitar.com\)](#)
[Hallelujah - Jeff Buckley \(Chords from ultimate-guitar.com\)](#)
[Hallelujah - Jeff Buckley \(Tab from tabs4acoustic.com\)](#)
[Harvest Moon Album - Neil Young \(Chords from ultimate-guitar.com\)](#)
[Heart Of Gold - Neil Young \(Chords from ultimate-guitar.com\)](#)
[Here Comes The Sun - The Beatles \(Chords from ultimate-guitar.com\)](#)
[Here Comes The Sun - The Beatles \(Tab from ultimate-guitar.com\)](#)
[Here There And Everywhere - The Beatles \(Chords from ultimate-guitar.com\)](#)
[Hey Jude - The Beatles \(Chords from ultimate-guitar.com\)](#)
[Hotel California - Eagles \(Chords from ultimate-guitar.com\)](#)
[Hotel California - Eagles \(Official from ultimate-guitar.com\)](#)
[Hotel California - Eagles \(Guitar Chords from e-chords.com\)](#)
[Hotel California - Eagles \(Guitar Tabs from e-chords.com\)](#)
[Hotel California - Eagles \(Ukulele from e-chords.com\)](#)
[Hotel California - Eagles \(Tab from guitartabs.cc\)](#)
[Hotel California - The Eagles \(Tab from songsterr.com\)](#)
[Hotel California - The Eagles \(Tab from tabs4acoustic.com\)](#)
[Hysteria - Muse \(Bass from ultimate-guitar.com\)](#)
[I Want To Hold Your Hand - The Beatles \(Chords from ultimate-guitar.com\)](#)
[Imagine - John Lennon \(Chords from ultimate-guitar.com\)](#)
[Imitation Of Life - R.E.M. \(Chords from ultimate-guitar.com\)](#)
[Jimmy - Moriarty \(Chords from ultimate-guitar.com\)](#)
[Karma Police - Radiohead \(Chords from ultimate-guitar.com\)](#)
[Kashmir - Led Zeppelin \(Tab from songsterr.com\)](#)
[La Corrida - Francis Cabrel \(Chords from ultimate-guitar.com\)](#)
[Led Zeppelin - Black Dog - Riff \(Tab from tabs4acoustic.com\)](#)
[Let It Be - The Beatles \(Chords from ultimate-guitar.com\)](#)
[Let It Be - The Beatles \(Chords from ultimate-guitar.com\)](#)
[Losing My Religion - R.E.M. \(Chords from ultimate-guitar.com\)](#)
[Losing My Religion - R.E.M. \(Tab from ultimate-guitar.com\)](#)
[Losing My Religion - Rem \(Tab from guitaretab.com\)](#)
[Losing My Religion - Rem \(Tab from guitaretab.com\)](#)
[Losing My Religion Acoustic - Rem \(Tab from guitaretab.com\)](#)
[Love Of My Life - Queen \(Chords from ultimate-guitar.com\)](#)
[Mtv Unplugged In New York Album - Nirvana \(Acoustic Chords from ultimate-guitar.com\)](#)
[Nothing Else Matters - Metallica \(Tab from ultimate-guitar.com\)](#)
[Nothing Else Matters Intro - Metallica \(Video from ultimate-guitar.com\)](#)
[Over The Rainbow - Israel Kamakawiwo'ole \(Chords from ultimate-guitar.com\)](#)
[Over The Rainbow - Israel Kamakawiwo'ole \(Ukulele from ultimate-guitar.com\)](#)
[Over The Rainbow - Izrael Kamakawiwo'ole \(Tab from tabs4acoustic.com\)](#)
[Redemption Song - Bob Marley \(Tab from tabs4acoustic.com\)](#)
[Rocket Man - Elton John \(Chords from ultimate-guitar.com\)](#)
[Sing - Travis \(Chords from ultimate-guitar.com\)](#)

- [Sing - Travis \(Tab from ultimate-guitar.com\)](#)
- [Smells Like Teen Spirit - Nirvana \(Drums from ultimate-guitar.com\)](#)
- [Somebody That I Used To Know - Gotye \(Chords from guitartabs.cc\)](#)
- [Someone Like You - Adele \(Chords from ultimate-guitar.com\)](#)
- [Someone Like You - Adele \(Chords from guitartabs.cc\)](#)
- [Someone Like You - Adele \(Tab from guitartabs.cc\)](#)
- [Something - The Beatles \(Acoustic Chords from ultimate-guitar.com\)](#)
- [Something - The Beatles \(Chords from ultimate-guitar.com\)](#)
- [Something - The Beatles \(Ukulele from ultimate-guitar.com\)](#)
- [Space Oddity - David Bowie \(Chords from ultimate-guitar.com\)](#)
- [Space Oddity - David Bowie \(Tab from songsterr.com\)](#)
- [Space Oddity - David Bowie \(Tab from tabs4acoustic.com\)](#)
- [Stairway To Heaven - Led Zeppelin \(Guitar Pro from ultimate-guitar.com\)](#)
- [Stairway To Heaven - Led Zeppelin \(Tab from ultimate-guitar.com\)](#)
- [Stand By Me - Ben E. King \(Tab from tabs4acoustic.com\)](#)
- [Sweet Child O Mine - Guns N' Roses \(Power from ultimate-guitar.com\)](#)
- [The Man Who Sold The World - Nirvana \(Chords from ultimate-guitar.com\)](#)
- [The Man Who Sold The World - Nirvana \(Chords from ultimate-guitar.com\)](#)
- [The Scientist - Coldplay \(Chords from ultimate-guitar.com\)](#)
- [The Sound Of Silence - Simon & Garfunkel \(Chords from ultimate-guitar.com\)](#)
- [The Sound Of Silence Intro - Simon & Garfunkel \(Tab from ultimate-guitar.com\)](#)
- [The Sound Of Silence Intro - Simon & Garfunkel \(Tab from ultimate-guitar.com\)](#)
- [When The Curtain Falls - Greta Van Fleet \(Tab from guitaretab.com\)](#)
- [While My Guitar Gently Weeps - The Beatles \(Chords from ultimate-guitar.com\)](#)
- [Wish You Were Here - Pink Floyd \(Chords from ultimate-guitar.com\)](#)
- [Wish You Were Here - Pink Floyd \(Tab from ultimate-guitar.com\)](#)
- [Wonderwall - Oasis \(Chords from ultimate-guitar.com\)](#)
- [Yesterday - The Beatles \(Chords from ultimate-guitar.com\)](#)
- [Yesterday - The Beatles \(Chords from ultimate-guitar.com\)](#)
- [Yesterday - The Beatles \(Ukulele from ultimate-guitar.com\)](#)
- [Your Song - Elton John \(Chords from ultimate-guitar.com\)](#)

[Chords](#)

[Tab Index](#)

- [Tabs by artist](#)
- [Tabs by difficulty](#)
- [Tabs by type](#)
- [Tabs by website](#)

[Chord Index](#)

- [Chords by name](#)
- [Chords by type](#)

Tabs

A Horse With No Name - [America](#) (Chords)

[Chords version 1](#) from [Unregistered](#) (rated 4.734190 / 2569 votes)

Tonality: Em
Difficulty: Unknown
Tuning: Standard

All: 123 bpm, triplet:1, denominator:8, 24 measures

x

x

> x

> x

↓

↑ ↓

↑ ↓

↑ ↓

↑ ↓

↑ ↓

↑ ↓

↑

1

2

3

4

5

6

7

8

└┐

└┐

└┐

└┐

└┐

└┐

└┐

└┐

└3┐

└3┐

└3┐

└3┐

└3┐

└3┐

└3┐

└3┐

- [D6/9](#): xx0200
- [Dmaj9](#): xx0220
- [Em](#): 022000
- [Em9](#): 020002

[Verse 1]
[Em](#) [D6/9](#)
On the first part of the journey
[Em](#) [D6/9](#)
I was lookin at all the life
[Em](#) [D6/9](#)
There were plants and birds and rocks and things
[Em](#) [D6/9](#)
There were sand and hills and rings

[Em](#) [D6/9](#)
The first thing I met was a fly with a buzz
[Em](#) [D6/9](#)
and the sky with no clouds
[Em](#) [D6/9](#)
the heat was hot and the ground was dry
[Em](#) [D6/9](#)
but the air was full of sound

[Chorus]

[Em9](#) [Dmaj9](#)
I've been through the desert on a horse with no name
[Em9](#) [Dmaj9](#)
it felt good to be out of the rain
[Em9](#) [Dmaj9](#)
in the desert you can remember your name
[Em9](#) [Dmaj9](#)
'cause there ain't no one for to give you no pain
[Em9](#) [Dmaj9](#)
La la la la lala la lala
[Em9](#) [Dmaj9](#)
la la la

[Verse 2]

[Em](#) [D6/9](#)
After two days in the desert sun
[Em](#) [D6/9](#)
my skin began to turn red
[Em](#) [D6/9](#)
After three days in the desert fun
[Em](#) [D6/9](#)
I was looking at a river bed
[Em](#) [D6/9](#)
And the story it told of a river that flowed
[Em](#) [D6/9](#)
made me sad to think it was dead

[Chorus]

[Em9](#) [Dmaj9](#)
I've been through the desert on a horse with no name
[Em9](#) [Dmaj9](#)
it felt good to be out of the rain
[Em9](#) [Dmaj9](#)
in the desert you can remember your name
[Em9](#) [Dmaj9](#)
'cause there ain't no one for to give you no pain
[Em9](#) [Dmaj9](#)
la la la la lala la lala
[Em9](#) [Dmaj9](#)
la la la

[Verse 3]

[Em](#) [D6/9](#)
After nine days I let the horse run free
[Em](#) [D6/9](#)
'cause the desert had turned to sea
[Em](#) [D6/9](#)
there were plants and birds and rocks and things
[Em](#) [D6/9](#)
there were sand and hills and rings
[Em](#) [D6/9](#)
The ocean is a desert with it's life underground
[Em](#) [D6/9](#)
and the perfect disguise above
[Em](#) [D6/9](#)
Under the cities lies a heart made of ground
[Em](#) [D6/9](#)
but the humans will give no love

[Chorus]

[Em9](#) [Dmaj9](#)
I've been through the desert on a horse with no name
[Em9](#) [Dmaj9](#)
it felt good to be out of the rain
[Em9](#) [Dmaj9](#)
in the desert you can remember your name
[Em9](#) [Dmaj9](#)
'cause there ain't no one for to give you no pain
[Em9](#) [Dmaj9](#)
la la la la lala la lala
[Em9](#) [Dmaj9](#)
la la la

Across The Universe - [The Beatles](#) (Chords)

[Chords version 1 from Unregistered \(rated 4.845520 / 2350 votes\)](#)

Tonality: D
Difficulty: novice
Tuning: Standard

Pattern 1: 76 bpm, triplet:0, denominator:8, 8 measures
↓ ↑ ↓ ↑ ↓ ↑ ↓ ↑
1 & 2 & 3 & 4 &
□ □ □ □

Pattern 2: 76 bpm, triplet:0, denominator:16, 16 measures
↓ ↓ ↓ ↓ ↓ ↑ ↓ ↑
1 & 2 & 3 & 4 &
□ □ □ □ □ □ □ □

- [A](#): x02220
- [A7](#): x02020
- [A7sus4](#): x02030
- [Bm](#): x24432
- [D](#): xx0232
- [Em7](#): 020000
- [F#m](#): 244222
- [G](#): 320003
- [Gm](#): 355333

[Intro]

D	F#m	A
e --2-----/10-----9--7--5---	-----	-----
B -----7-	-2--2--2--2--2--2--2--2-	-----2-----
G --2-----/11-----9--7--6---	-2--4--2--4--2--4--2--4-	-2--4--2--4--2--4--2--4-
D ----0-----0-----	-4--4--4--4--4--4--4--4-	-2--2--2--2--2--2--2--2-
A -----	-x--x--x--x--x--x--x--x-	-0-----0-----0-----0-----
E -----	-2-----2-----2-----2-----	-----

/ Slide up
x Dead note

[Verse 1]

D	Bm	F#m
Words are flowing out like endless rain into a paper cup		
Em7	A	A7
They slither wildly as they slip away across the universe		
D	Bm	F#m
Pools of sorrow, waves of joy are drifting through my opened mind		
Em7	Gm	
Possessing and caressing me		

[Chorus]

D	A7sus4
Jai guru deva om	
A	A7
Nothing's gonna change my world	
G	D
Nothing's gonna change my world	
A	A7
Nothing's gonna change my world	
G	D
Nothing's gonna change my world	

[Verse 2]

D	Bm	F#m	Em7
Images of broken light which dance before me like a million eyes			
A	A7		
They call me on and on across the universe			
D	Bm	F#m	
Thoughts meander like a restless wind inside a letterbox			
Em7	A	A7	
They tumble blindly as they make their way across the universe			

[Chorus]

D	A7sus4
Jai guru deva om	
A	A7
Nothing's gonna change my world	
G	D
Nothing's gonna change my world	
A	A7
Nothing's gonna change my world	
G	D

Nothing's gonna change my world

[Verse 3]

[D](#) [Bm](#) [F#m](#)
Sounds of laughter, shades of life are ringing through my opened ears
[Em7](#) [Gm](#)
Inciting and inviting me
[D](#) [Bm](#) [F#m](#) [Em7](#)
Limitless, undying love which shines around me like a million suns
[A](#) [A7](#)
And calls me on and on across the universe

[Chorus]

[D](#) [A7sus4](#)
Jai guru deva om
[A](#) [A7](#)
Nothing's gonna change my world
[G](#) [D](#)
Nothing's gonna change my world
[A](#) [A7](#)
Nothing's gonna change my world
[G](#) [D](#)
Nothing's gonna change my world

[Outro]

[D](#)
Jai guru deva
[D](#)
Jai guru deva

[Back to top of Across The Universe - The Beatles](#)

Blackbird - [The Beatles](#) (Tab)

[Tab version 2 from Unregistered \(rated 4.694470 / 2051 votes\)](#)

Tonality: G
Difficulty: Unknown
Tuning: Standard

e|-----|

B|--0---1---3---12---12---12---12---0---1---3---12---12---12---12-----|

G|---0---0---0---0---0---0---0---0---0---0---0---0---0---0---0---0---|

D|-----|

A|---0---2---10---10---10---10---0---2---10---10---10---10-----|

E|--3-----3-----|

e|-----3-----5-----3-----|

B|--5---7---8---8---7---5---4---3---2---1---0-----|

G|---0---0---0---0---0---0---0---0---0---0---0---0---0---0---0---0---|

D|-----0-----|

A|--3---4---5---6---7---6---5---4---3---3---2---0-----|

E|-----3-----|

e|-----|

B|--5---3---2---1---0---0---0---1---3---12---12---12---12-----|

G|---0---0---0---0---0---0---0---0---0---0---0---0---0---0---0---0---|

D|-----0-----|

A|--3---2---0---0---0---0---0---2---10---10---10---10-----|

E|-----3---3-----|

e|-----3-----5-----3-----|

B|--5---7---8---8---7---5---4---3---2---1---0-----|

G|-----0---0---0---0---0---0---0---0---0---0---0---0---0---0---0---0---|

D|-----0-----|

A|--3---4---5---6---7---6---5---4---3---3---2---0-----|

E|-----3-----|

e|-----|

B|--10---8---7---5---3---5---10---8---7---5---3---2---1---0-----|

G|---0---0---0---0---0---0---0---0---0---0---0---0---0---0---0---0---|

D|-----0-----|

A|--8---7---5---3---2---3---8---7---5---3---2---0-----|

E|-----3-----|

e|-----|

B|--0---1---3---12---12---12---12-----|

G|---0---0---0---0---0---0---0---0-----|

D|-----|

A|---0---2---10---10---10---10-----|

E|--3-----|

e|-----3-----5-----3-----|

B|--5---7---8---8---7---5---4---3---2---1---0-----|

```
G|-----0-0--0-0-----0-0--0-0--0-0--0-0--0-0-----|
D|-----0-----|
A|--3---4---5---6---7---6---5---4---3---3---2---0-----|
E|-----3-----|

e|-----|
B|--10--8---7---5---3---5-----10--8---7---5---3---2---1---0-----|
G|---0---0---0---0---0-0-----0---0---0---0---0-0-0-0-----|
D|-----0-----|
A|--8---7---5---3---2---3-----8---7---5---3---2---0-----|
E|-----3-----|

e|-----|
B|--0---1---3---12---12---12---12-----|
G|---0---0---0---0-0---0---0-0-----|
D|-----|
A|---0---2---10---10---10---10-----|
E|--3-----|
```

(repeat song again)

[Back to top of Blackbird - The Beatles](#)

Blackbird - [Beatles](#) (Tab)

[Tab version 12 from guitartabs.cc \(3 ratings\)](#)
Difficulty: Unknown

- [A7](#): x02020
- [A7/C#](#): 042020
- [Am7](#): x02010
- [B7](#): x21202
- [Bb](#): x1333x
- [C](#): x32010
- [C/D](#): x5555x
- [Cm](#): x3101x
- [D](#): xx0232
- [D#](#): x43121
- [D7](#): xx0212
- [Dm](#): xx0231
- [Eb](#): x43121
- [Em](#): 022000
- [F](#): 133211
- [G](#): 320003
- [G/B](#): 143121
- [a](#): x02220

Blackbird
John Lennon and Paul McCartney
The Beatles

TAB by: Robb Anagnostis

The existing TABs are close but some miss the timing, others leave out notes. The TAB by Douglas French from 1995 (which this tab is greatly based on) is very good misses the very important chromatic bass line through the verses (only 3 notes...but Others that have the bass line show a really wierd fingering for it. Try this one out. really pretty easy. Check out measure #5 where the chromatic bass notes all stay on the A string.

#13/4GAm7G/B

#24/4G

E{|-----|

B{|---0-----1-----3-----|---12---12-12---12---12-12---|

G{|-----0-----0-----0---|-----0-----0-----0-----0---|

D{|-----|

A{|-----0-----2-----|---10-----10-----10-----10-----|

E{|---3-----|

+ . + . + . + . + . + . + .

3/4GAm7G/B4/4G

E||-----|

B||---0-----1-----3-----|---12---12-12---12---12-12---|

G||.-----0-----0-----0---|-----0-----0-----0-----0---|

D||.-----|

A||-----0-----2-----|---10-----10-----10-----10-----|

E||---3-----|

+ . + . + . + . + . + . + .

1. Blackbird singing in the dead of night

2. Blackbird singing in the dead of night

#5

C A7/C# D B7/D# Em Cm/Eb
 E |-----3-----5-----|-----|
 B |---5---(5)---7---(7)---|---8---8---8---8---8---8---|
 G |-----0-----0-----0-----0-----|-----0-----0-----0-----0-----|
 D |-----|-----|
 A |---3---4---5---6---|---7---7---6---6---|
 E |-----|-----|
 + . + . + . + . + . + . + . + .

Take these broken wings and learn to fly

Take these sunken eyes and learn to see (notes in () not played 2nd verse)

#7

3/2 D A7/C# C Cm
 E |-----3-----|-----|
 B |---7---5---5---5---4---4---4---|
 G |-----0-----0-----0-----0-----0-----0-----|
 D |-----|-----|
 A |---5---4---3---3---3---3---|
 E |-----|-----|
 + . + . + .
 All your life
 All your life

#8

G/B A7 C/D
 E |-----|-----|
 B |---3---3---3---2---2---2---1---1---1---|
 G |-----0-----0-----0-----0-----0-----0-----|
 D |-----|-----0-----0-----|
 A |---2---2---0---0---|
 E |-----|-----|
 + . + . + .
 You were only waiting for this moment to a-
 You were only waiting for this moment to be

| 1.

#9

4/4 G C G A7 C/D
 E |-----|-----|
 B |---0---0---0---5---3---|---2---2---2---1---1---1---|
 G |-----0-----0-----0-----0-----|-----0-----0-----0-----0-----|
 D |-----|-----|
 A |-----3---2---|---0---0---|
 E |---3---3---|-----|
 + . + . + . + . + . + . + . + .
 rise.

... -----
 || 2. ||
 #11 || ||

2/2 G
 E |-----|-----|
 B |---0---0---0---|---0---0---0---|
 G |-----0-----0---|-----0-----0---|
 D |-----|-----|
 A |-----|-----|
 E |---3---3---|---3---3---|
 + . + . + . + .
 free.

#13

4/4 F Em Dm C Bb C
 E |-----|-----|
 B |---10---8---6---5---|---3---3---3---0---0---0---|
 G |-----0-----0-----0-----0-----|-----0-----0-----0-----0-----|
 D |-----|-----|
 A |---8---7---5---3---|---1---1---3---3---|
 E |-----|-----|
 + . + . + . + . + . + . + . + .
 Black - bird, fly,

#15

4/4 F Em Dm C Bb A7
 E |-----|-----|
 B |---10---8---6---5---|---3---3---3---2---2---2---|
 G |-----0-----0-----0-----0-----|-----0-----0-----0-----0-----|
 D |-----|-----|
 A |---8---7---5---3---|---1---1---0---0---|

E |-----|-----|

+ . + . + . + . + . + . + .

Black - bird, fly, into the

#17

2/4 [C/D](#)

E |-----|

B |---1---1---1---1---|

G |-----0-----0-----|

D |---0---0---0---0---|

A |-----|

E |-----|

+ . + .

light of a dark blackc

#18

3/4 [G](#) [Am7](#) [G](#) 4/4 [G](#)

E |-----|-----|

B |---0---1---3---|---12---12---12---12---12---12---|

G |-----0-----0-----0-----|

D |-----|-----|

A |-----0-----2-----|---10---10---10---10---|

E |---3---|-----|

+ . + . + . + . + . + .

night.

#20

[C](#) [A7/C#](#) [D7](#) [B7/D#](#) [Em](#) * [Cm/Eb](#)

E |-----3-----5-----|-----|

B |---5---5---7---7---5---|---8---8---8---8---8---8---|

G |-----0-----0-----0-----0-----|

D |-----|-----|

A |---3---4---5---6---|---7---7---6---6---|

E |-----|-----|

+ . + . + . + . + . + .

*note small change in picking pattern here

#22

3/2 [D](#) [A7/C#](#) [C](#) [Cm](#)

E |-----3-----|

B |---7---5---5---5---4---4---4---|

G |-----0-----0-----0-----0-----|

D |-----|-----|

A |---5---4---3---3---3---3---|

E |-----|-----|

+ . + . + .

#23

[G](#) [A7](#) [C/D](#)

E |-----|-----|

B |---3---3---3---2---2---2---1---1---1---|

G |-----0-----0-----0-----0-----0-----0-----|

D |-----|-----|

A |---2---2---0---0---|

E |-----|-----|

+ . + . + .

#24

2/4 [G](#)

E |-----|

B |---0-----|

G |-----0-----|

D |-----|

A |-----|

E |---3-----|

+ .

#25

4/4 [F](#) [Em](#) [Dm](#) [C](#) [Bb](#) [C](#)

E |-----0---0---0---|

B |---10---8---6---5---3---3---3---|

G |-----0-----0-----0-----0-----0-----0-----|

D |-----|-----|

A |---8---7---5---3---1---1---3---3---|

E |-----|-----|

+ . + . + . + . + . + .

Black - bird, fly,

#27

4/4 [F](#) [Em](#) [Dm](#) [C](#) [Bb](#) [A7](#)

E |-----|-----|

B |---10---8---6---5---3---3---3---2---2---2---|

G |-----0-----0-----0-----0-----0-----0-----|

D |-----|-----|

A |---8---7---5---3---1---1---0---0---|

E |-----|-----|

+ . + . + . + . + . + .

Black - bird, fly, into the

#29

2/4 [C/D](#)

```
E |-----|
B |--1---1--1---1---|
G |-----0-----0---|
D |--0-----0-----|
A |-----|
E |-----|
```

+ . + .
light of a dark, black

#30

3/4 [G](#) [Am7](#) [G/B](#) 4/4 [G](#)

```
E |-----|-----|
B |--0-----1-----3-----|--12---12--12---12---12--12---|
G |-----|-----|-----0-----0-----0-----0---|
D |-----|-----|-----|-----|
A |--0-----2-----|-----|
E |--3-----|--10---10---10---10---|
```

+ . + . + . + . + . + .
night.

#31

[G](#)

```
E |-----|-----|
B |--12---12--12---12---12--12---|--12---12--12---12---12/--|
G |-----0-----0-----0-----0---|-----0-----0-----0---|
D |-----|-----|
A |--10---10---10---10---|--10---10---10---10---|
E |-----|-----|
```

+ . + . + . + . + . + . + .
molto rit.

#34

3/4 [G](#) [Am7](#) [G/B](#) 3/4 [C](#) [G/B](#) [A7](#)

```
E |-----|-----|
B |-----0-----1-----3-----|-----3-----2-----|
G |-----0-----0-----0-----0---|-----0-----0-----0---|
D |-----|-----|
A |-----0-----2-----|--3-----2-----0-----|
E |--10\3-----|-----|
```

+ . + . + . + . + . + . + .

slide down

[a](#) tempo

#36

2/4 [C/D](#)

```
E |-----|
B |--1---1--1---|
G |-----0-----0---|
D |--0-----0-----|
A |-----|
E |-----|
```

+ . + .

#37

3/4 [G](#) [Am7](#) [G/B](#) 4/4 [G](#)

```
E |-----|-----|
B |--0-----1-----3-----|--12---12--12---12---12--12---|
G |-----0-----0-----0---|-----0-----0-----0---|
D |-----|-----|
A |-----0-----2-----|--10---10---10---10---|
E |--3-----|-----|
```

+ . + . + . + . + . + . + .

Blackbird singing in the dead of night

#39

[C](#) [A7/C#](#) [D](#) [B7/D#](#) [Em](#) [Cm/Eb](#)

```
E |-----3-----5-----|-----|
B |--5-----7---7-----|--8---8--8---8---8---8---|
G |-----0-----0-----0-----0---|-----0-----0-----0---|
D |-----|-----|
A |--3-----4-----5-----6-----|--7-----7-----6-----6-----|
E |-----|-----|
```

+ . + . + . + . + . + . + .

Take these broken wings and learn to fly;

#41
 3/2 [D](#) [A7/C#](#) [C](#) * [Cm](#) *

```

E |-----3-----|
B |---7-----5--5-----5--4--4-----4---|
G |---0-----0-----0--0-----0--0-----|
D |-----|
A |---5-----4-----3-----3-----3-----3-----|
E |-----|
  
```

* note change in picking pattern here

+ . + . + .
 All your life . + .

#42
 4/4 [G/B](#) [A7](#) [C/D](#) [G](#)

```

E||-----|-----|
B||---3---3---3---2---2---2---|---1---1---1---0-----||
G||---0---0---0---0---0---0---|---0---0---0---0-----||
D||-----|-----|
A||---2---2---0---0---0---0---|-----|
E||-----|-----|
  
```

+ . + . + . + . + . + . + .
 You were only waiting for this moment to a-rise.

#44
[C](#) [G/B](#) [A7](#) [C/D](#) [G](#)

```

E |-----|-----|}
B |---5---3---2---2---2---|---1---1---1---3-----|}
G |---0---0---0---0---0---|---0---0---0---0-----|}
D |-----|-----|}
A |---3---2---0---0---0---|-----|}
E |-----|-----|}
  
```

+ . + . + . + . + . + . + .
 You were only waiting for this moment to a-rise.

[Back to top of Blackbird - Beatles](#)

Comme Toi - [Jean-Jacques Goldman](#) (Chords)

[Chords version 1 from Unregistered \(rated 4.565730 / 102 votes\)](#)

Capo: 5

Difficulty: Unknown

[Am](#): x02210

[Dm](#): xx0231

[E](#): 022100

[E4](#): 002200

[F](#): 133211

Artist : GOLDMANN Jean Jacques

Song : Comme toi

Goldman Jean-Jacques
 Comme Toi
 (Live version)

par kineloa@infonie.fr

Capo 5th Fret

[Verse]

[Am](#)

Elle avait les yeux clairs et la robe en velours

[Dm](#)

A côté de sa mère et la famille autour

[E4](#)

[E](#)

[Am](#)

Amsus2 [Am](#)

Elle pose un peu distraite au doux soleil de la fin du jour.

[Am](#)

La photo n'est pas bonne mais l'on peut y voir

[Dm](#)

Le bonheur en personne et la douceur d'un soir

[E4](#)

[E](#)

[Am](#)

Amsus2 [Am](#)

Elle aimait la musique surtout Schumann et puis Mozart.

[Chorus]

[Dm](#)

[E4](#)

[E](#)

[Am](#)

Amsus2 [Am](#)

Comme toi, comme toi, comme toi, comme toi.

Comme toi, comme toi, comme toi, comme toi.

[Dm](#)

[E4](#)

[E](#)

Comme toi que je regarde tout bas
Comme toi qui dors en rêvant à quoi
Comme toi, comme toi, comme toi, comme toi

[Verse]
Elle allait à l'école au village d'en bas
Elle apprenait les livres, elle apprenait les lois
Elle chantait les grenouilles et les princesses qui dorment au bois.
Elle aimait sa poupée, elle aimait ses amis
Surtout Ruth et Anna et surtout Jérémy
Et ils se marieraient un jour peut-être à Varsovie

[Chorus]
Comme toi, comme toi, comme toi, comme toi.
Comme toi, comme toi, comme toi, comme toi.
Comme toi que je regarde tout bas
Comme toi qui dors en rêvant à quoi
Comme toi, comme toi, comme toi, comme toi

[Verse]
Elle s'appelait Sarah, elle n'avait pas huit ans
Sa vie c'était douceur, rêves et nuages blancs
Mais d'autres gens en avaient décidé autrement.
Elle avait les yeux clairs et elle avait ton âge
C'était une petite fille sans histoire et très sage
Mais elle n'est pas née comme toi ici et maintenant

[Chorus]
Comme toi, comme toi, comme toi, comme toi.
Comme toi, comme toi, comme toi, comme toi.
Comme toi que je regarde tout bas
Comme toi qui dors en rêvant à quoi
Comme toi, comme toi, comme toi, comme toi

[Back to top of Comme Toi - Jean-Jacques Goldman](#)

Dance Monkey - [Tones And I](#) (Chords)

[Chords version 1 from percycurtain1 \(rated 4.864570 / 533 votes\)](#)

Tonality: C#m
Difficulty: Unknown
Tuning: Standard

Pattern 1 (x4, hold last strum on repeats *): 98 bpm, triplet:1, denominator:16, 24 measures

↓ ↓ ↓ ↓ ↓ ↓ ↓ ↑
1 & 2 & 3 & 4 &
┌┐ ┌┐ ┌┐ ┌┐ ┌┐ ┌┐ ┌┐
└3┐ └3┐ └3┐ └3┐ └3┐ └3┐ └3┐

Pattern 2: 98 bpm, triplet:0, denominator:8, 8 measures

↓ ↓ ↓
1 & 2 & 3 & 4 &
┌┐ ┌┐ ┌┐ ┌┐

[C#m](#): x46654
[D](#): xx0232
[E](#): 022100
[F#m](#): 244222

* For the main strumming pattern, hold the last strum of the bar over into the next bar when repeating, and don't play the strum on beat 1 in the next bar. Begin again with a strum on beat 1 after 4 bars. Play the strums staccato but perhaps not cut as short as they sound in the strumming pattern; there are limitations to how it can be represented.

[Intro]
[F#m](#) [D](#) [E](#) [C#m](#)

[Verse 1]

[F#m](#)

They say oh my god I see the way you

[D](#)

shine

[E](#)

Take your hand, my dear, and place them

[C#m](#)

both in mine

[F#m](#)

You know you stopped me dead when I was

[D](#)

passing by

[E](#)

And now I beg to see you dance just one

[C#m](#)

more time

[Pre-Chorus]

[F#m](#)

[D](#)

Oh I see you, see you, see you every time

[E](#)

[C#m](#)

And oh my I, I, I, I like your style

[F#m](#)

You, you make me, make me, make me wanna

[D](#)

try

[E](#)

And now I beg to see you dance just one

N.C.

more time

[Chorus]

N.C.

So I say

[F#m](#)

Dance for me

Dance for me

[D](#)

Dance for me, oh oh oh

[E](#)

I've never seen anybody do the things you

[C#m](#)

do before

They say

[F#m](#)

Move for me

Move for me

[D](#)

Move for me, ay ay ay

[E](#)

And when you're done I'll make you do it

[C#m](#)

all again

[Verse 2]

[F#m](#)

[D](#)

I said oh my god I see you walking by

[E](#)

Take my hands, my dear, and look me in my

[C#m](#)

eyes

[F#m](#)

Just like a monkey I've been dancing my

[D](#)

whole life

[E](#)

And you just beg to see me dance just one

[C#m](#)

more time

[Pre-Chorus]

[F#m](#) [D](#)
Oh I see you, see you, see you every time
[E](#) [C#m](#)
And oh my I, I, I, I like your style
[F#m](#)
You, you make me, make me, make me wanna
[D](#)
try
[E](#)
And now I beg to see you dance just one
N.C.
more time

[Chorus]

N.C.

So I say

Page 1/2

[F#m](#)

Dance for me

Dance for me

[D](#)
Dance for me, oh oh oh

[E](#)
I've never seen anybody do the things you
[C#m](#)
do before

They say

[F#m](#)

Move for me

Move for me

[D](#)
Move for me, ay ay ay

[E](#)
And when you're done I'll make you do it
[C#m](#)
all again

[Chorus]

They say

[F#m](#)

Dance for me

Dance for me

[D](#)
Dance for me, oh oh oh, oh-oh, oh-oh

[E](#)
I've never seen anybody do the things you
[C#m](#)
do before

They say

[F#m](#)

Move for me

Move for me

[D](#)
Move for me, ay ay ay

[E](#)
And when you're done I'll make you do it
[C#m](#)
all again

[Bridge]

[F#m](#)

[D](#) [E](#)
Ooh (all again, all again)

[C#m](#)

Woah-oh, woah-oh, oh

[F#m](#)

[D](#) [E](#)
Ooh (all again, all again)

N.C.

Ah ah, ah ah, ay

[Chorus]

N.C.

They say
[F#m](#)
Dance for me

Dance for me

[D](#)
Dance for me, oh oh oh

[E](#)
I've never seen anybody do the things you

[C#m](#)
do before

They say
[F#m](#)
Move for me

Move for me

[D](#)
Move for me, ay ay ay

[E](#)
And when you're done I'll make you do it

[C#m](#)
all again

[Chorus]

They say
[F#m](#)
Dance for me

Dance for me

[D](#)
Dance for me, oh oh oh, oh-oh, oh-oh

[E](#)
I've never seen anybody do the things you

[C#m](#)
do before

They say
[F#m](#)
Move for me

Move for me

[D](#)
Move for me, ay ay ay

[E](#)
And when you're done I'll make you do it

[C#m](#)
all again

N.C.
All again

[Back to top of Dance Monkey - Tones And I](#)

Diamonds And Rust - [Joan Baez](#) (Chords)

[Chords version 1 from Pencom \(rated 4.871780 / 376 votes\)](#)

Capo: 1
Difficulty: intermediate

[Am](#): x02210
[B7](#): x21202
[Bm](#): x24432
[C](#): x32010
[D](#): xx0232
[Em](#): 022000
[Em/Gb](#): 222000
[Fmaj7](#): xx3210
[G](#): 320003

Diamonds and Rust chords
Joan Baez

Capo I

[Em](#) [Em/Gb](#)* [Em](#) 2x **

[Em](#) [Em](#) [Em/Gb](#)* [Em](#)
Well I'll be damned

[C](#)
Here comes your ghost again

G

But that's not unusual

D

It's just that the moon is full

Em Em Em/Gb* Em

And you happened to call

Em

Em Em/Gb* Em

And here I sit

C

Hand on the telephone

G

Hearing a voice I'd known

D

A couple of light years ago

Em Em Em/Gb* Em 2x

Heading straight for a fall

Em

Em Em/Gb* Em

As I remember your eyes

C

Were bluer than robin's eggs

G

My poetry was lousy you said

D

Where are you calling from?

Em Em Em/Gb* Em 2x

A booth in the Midwest

Em

Em Em/Gb* Em

Ten years ago

C

I bought you some cufflinks

G

You brought me something

D

We both know what memories can bring

Em Em Em/Gb* Em 2x

They bring diamonds and rust

Em

Em Em/Gb* Em

Well you burst on the scene

C

Already a legend

G

The unwashed phenomenon

D

The original vagabond

Em Em/Gb* Em

You strayed into my arms

Em

Em Em/Gb* Em

And there you stayed

C

Temporarily lost at sea

G

The Madonna was yours for free

D

Yes the girl on the half-shell

Em Em Em/Gb* Em

Would keep you unharmed

Bm

Now I see you standing

With brown leaves falling around

Am

And snow in your hair

Bm

Now you're smiling out the window

Of that crummy hotel

Am

Over Washington Square

C

Our breath comes out white clouds

G

Mingles and hangs in the air

Fmaj7

Speaking strictly for me

G

B7

We both could have died then and there

Em Em/Gb Em 2x

Em Em Em/Gb* Em

Now you're telling me

C
You're not nostalgic

G
Then give me another word for it

D
You who are so good with words

Em Em Em/Gb* Em
And at keeping things vague

Em Em Em/Gb* Em

C
Because I need some of that vagueness now

G
It's all come back too clearly

D
Yes I loved you dearly

Em
And if you're offering me diamonds and rust

Em
I've already paid

Em Em/Gb* Em 4x

* To form Em/Gb: form Em then add high E string, same fret
** Em/F# is probably closer and more accurate to the original

Set8

<http://sites.google.com/site/guitarmusicchordsandlyrics/>

[Back to top of Diamonds And Rust - Joan Baez](#)

Dont Look Back In Anger - Oasis (Chords)

[Chords version 1 from Unregistered \(rated 4.868370 / 9216 votes\)](#)

Tonality: C

Difficulty: novice

Tuning: Standard

All: 82 bpm, triplet:0, denominator:16, 16 measures

↓ ↓ ↓ ↑ ↓ ↓ ↓ ↑
1 & 2 & 3 & 4 &
┌ ┌ ┌ ┌ ┌ ┌ ┌ ┌

Am: x02210
C: x32010
E/G#: 476454
E7: 020100
E7/G#: 420100
F: 133211
Fm: 133111
G: 320003

[Intro]

| C | F | C | F |

[Verse 1]

C G Am
Slip inside the eye of your mind

E7 F G
Don't you know you might find

C Am G
A better place to play

C G Am
You said that you'd never been

E7 F G
But all the things that you've seen

C Am G F
Slowly fade away

[Pre-Chorus]

F Fm C
So I start a revolution from my bed

F Fm C
'Cos you said the brains I had went to my head

F Fm C
Step outside, the summertime's in bloom

G
Stand up beside the fireplace
E7/G#
And take that look from off your face
Am G F G
You ain't ever gonna burn my heart out

[Chorus]
C G Am E7 F
So Sally can wait, she knows it's too late
G C Am G
as we're walking on by
C G Am E7
Her soul slides away,
F G
but don't look back in anger
C G Am E7 F G C Am G
I heard you say

[Verse 2]
C G Am
Take me to the place where you go
E7 F G C Am G
Where nobody knows, if it's night or day
C G Am
Please don't put your life in the hands
E7 F G C Am G
of a rock and roll band, who'll throw it all away

[Pre-Chorus]
F Fm C
I'm gonna start a revolution from my bed
F Fm C
'Cos you said the brains I had went to my head
F Fm C
Step outside, the summertime's in bloom
G
Stand up beside the fireplace
E7/G#
Take that look from off your face
Am G F G
'Cos you ain't ever gonna burn my heart out

[Chorus]
C G Am E7 F
So Sally can wait, she knows it's too late
G C Am G
as she's walking on by
C G Am E7
My soul slides away,
F G
but don't look back in anger
C Am G
I heard you say

[Solo]
| F Fm | C | x3
| G | E/G# |
| Am G | F | G | G N.C. |

[Chorus]
C G Am E7 F
So Sally can wait, she knows it's too late
G C Am G
as we're walking on by
C G Am E7
Her soul slides away,
F G
but don't look back in anger
C Am G
I heard you say
C G Am E7 F
So Sally can wait, she knows it's too late
G C Am G
as she's walking on by
C G Am

My soul slides away
But don't look back in anger
Don't look back in anger
I heard you say At least not today

[Back to top of Dont Look Back In Anger - Oasis](#)

Enjoy The Silence - [Depeche Mode](#) (Chords)

[Chords version 4 from Flexus13 \(rated 4.835100 / 789 votes\)](#)

Capo: 1
Difficulty: novice
Tuning: Standard

Intro / Instrumental parts: 113 bpm, triplet:0, denominator:8, 8 measures

↓ ↓ ↑ ↑ ↓ ↑
1 & 2 & 3 & 4 &
□ □ □ □

[A](#): x02220
[Bb](#): x13331
[Bm](#): x24432
[D](#): xx0232
[Dm](#): xx0231
[Em](#): 022000
[G](#): 320003

Enjoy the Silence - Depeche Mode

Tabbed by: Flexus13

Ok, so this is the version I like the most...enjoy!

Capo on 1st Fret

[Bm](#) x24432
[D](#) xx0232
[Dm](#) xx0231
[G](#) 320003
[Em](#) 022000
[A](#) x02220
[Bb](#) x13331

[Intro]

[Bm](#) [D](#)

[Verse 1]

[Bm](#)
Words like violence
[Dm](#)
Break the silence
[G](#)
Come crashing in
[G](#)
Into my little world

[Bm](#)
Painful to me
[Dm](#)
Pierce right through me
[G](#)
Can't you understand
[G](#)
Oh my little girl

[Chorus]

[Em](#) [G](#)
All I ever wanted, all I ever needed
[Bm](#) [D](#)
Is here in my arms
[Em](#) [G](#)
Words are very unnecessary
[Bm](#) [Bb](#)

They can only do harm

Bm D

[Verse 2]

Bm
Vows are spoken
Dm
To be broken
G
Feelings are intense
G
Words are trivial

Bm
Pleasures remain
Dm
So does the pain
G
Words are meaningless
G
And forgettable

[Chorus]

Em G
All I ever wanted, all I ever needed
Bm D
Is here in my arms
Em G
Words are very unnecessary
Bm Bb
They can only do harm

[Back to top of Enjoy The Silence - Depeche Mode](#)

Everybody Hurts - R.E.M. (Chords)

[Chords version 1 from Unregistered \(rated 4.839480 / 2125 votes\)](#)

Tonality: Em
Difficulty: Unknown
Tuning: Standard

Whole song: 63 bpm, triplet:1, denominator:8, 12 measures

> >
↓ ↓ ↓ ↓ ↓ ↓ ↓ ↓ ↓ ↓ ↓ ↓
1 2 3 4
└─┘ └─┘ └─┘ └─┘
└─3─┘ └─3─┘ └─3─┘ └─3─┘

A: x02220
Am: x02210
Bm: x24432
C: x32010
D: xx0232
D/A: x00232
Em: 022000
F#: 244322
G: 320003

Everybody Hurts
REM

Tabbed By REXX

Standard Tuning

D G
E|-----2-----2-----3-----3-----|
B|-----3---3-----3---3-----3---3-----3---3---|
G|-----2-----2---2-----2---0-----0---0-----0-|
D|--0-----0-----|
A|-----|
E|-----3-----3-----|

The whole song goes like this. Play the root of the chord first then the 3rd 2nd and 1st strings follow and then back up.

[Verse 1]

D G D G D
When the day is long and the night, the night is yours alone

When you're sure you've had enough of this life, well hang on

E|-----|
B|-----|
G|-----|
D|-----|
A|-----|
E|---3---2---0--|

[Chorus]

Don't let yourself go, everybody cries
and everybody hurts sometimes

[Verse 2]

Sometimes everything is wrong, now it's time to sing along
When your day is night alone (hold on, hold on)
If you feel like letting go (hold on)
When you think you've had too much of this life, well hang on

E|-----|
B|-----|
G|-----|
D|-----|
A|-----|
E|---3---2---0--|

[Chorus]

Everybody hurts, take comfort in your friends
Everybody hurts,

[Bridge]

Don't throw your hand, oh no, don't throw your hand
when you feel like you're alone, no, no, no, you are not alone

[Verse 3]

If you're on your own in this life, the days and nights are long
When you think you've had too much, of this life, to hang on

E|-----|
B|-----|
G|-----|
D|-----|
A|-----|
E|---3---2---0--|

[Chorus]

Well everybody hurts, sometimes
Everybody cries, everybody hurts, sometimes

[Verse 4]

But everybody hurts sometimes so hold on, hold on, hold on,
Hold on, hold on, hold on, hold on, hold on,
Everybody hurts

[D](#) [G](#) [D](#) [G](#) [D](#) [G](#)

You are not alone

[Back to top of Everybody Hurts - R.E.M.](#)

Everybody Hurts - [R.E.M.](#) (Tab)

[Tab version 1 from ste rigs \(rated 4.879890 / 385 votes\)](#)

Difficulty: Unknown

Tuning: Standard

EVERYBODY HURTS

[Intro]

D	G	
e -----2-----2-----	-----3-----3-----	
B -----3---3-----3---3---	-----3-----3-----	
G ---2-----2---2-----2-	---0---0---0---0---0-	(x2)
D -0-----0-----	---0-----0-----	
A -----	-----	
E -----	-3-----3-----	

[Verse 1]

D	G	
e -----2-----2-----	-----3-----3-----	
B -----3---3-----3---3---	-----3-----3-----	
G ---2-----2---2-----2-	---0---0---0---0---0-	(x3)
D -0-----0-----	---0-----0-----	
A -----	-----	
E -----	-3-----3-----	

when your day is long
and the night is yours alone
when you're sure you've had enough of this...

D	G	
e -----2-----2-----	-----3-----	
B -----3---3-----3---3---	-----3-----	
G ---2-----2---2-----2-	---0---0---0---0---0-	
D -0-----0-----	---0---0---0---0---	
A -----	-----	
E -----	-3-----3---2-----	

...life, well hang on

[Chorus 1]

Em	A	
e -----0-----0-----	-----0-----0-----	
B -----0-----0-----	-----2-----	
G -----0-----0-----	---2---2---2---	(x2)
D ---2-----2-----	---2-----2-----	
A ---2-----2-----	-0-----0-----	
E -0-----0-----	-----3-2-	

don't let yourself go
'cause everybody cries

Em	A	
e -----0-----0-----	-----0-----	
B -----0-----0-----	-----2-----	
G -----0-----0-----	---2---2---	
D ---2-----2-----	---2-----	
A ---2-----2-----	-0-----0---(stop)---	
E -0-----0-----	-----	

and everybody hurts...

[Verse 2]

D	G	
e -----2-----2-----	-----3-----3-----	
B -----3---3-----3---3---	-----3-----3-----	
G ---2-----2---2-----2-	---0---0---0---0---0-	(x5)
D -0-----0-----	---0---0---0-----	
A -----	-----	
E -----	-3-----3-----	

...sometimes
sometimes everything is wrong
now it's time to sing along

when your day is night alone
 if you feel like letting go
 if you think you've had too much of this...

D	G
e -----2-----2-----	-----3-----
B -----3---3-----3---3---	-----3-----
G ---2-----2---2-----2-	---0---0---0---0---0-
D -0-----0-----	---0-----0---0---0---
A -----	-----
E -----	-3-----3---2-----

...life, well hang on

[Chorus 2]

Em	A
e -----0-----0-----	-----0-----0-----
B -----0-----0-----	-----2-----
G -----0-----0-----	---2---2---2---2---
D ---2-----2-----	---2-----2-----
A ---2-----2-----	-0-----0-----
E -0-----0-----	-----3-2-

'cause everybody hurts
 take comfort in your friends

(x2)

Em	A
e -----0-----0-----	-----0-----0-----
B -----0-----0-----	-----2-----2-----
G -----0-----0-----	---2---2---2---2---
D ---2-----2-----	---2-----2-----
A ---2-----2-----	-0-----0-----
E -0-----0-----	-----

everybody hurts

[Middle]

F#	Bm
e -----2-----2-----	---2-----2-----
B -----2-----2-----	-----3-----3---
G -----3-----3---	---4---4---4---4---
D ---4-----4-----	---4-----4-----
A ---4-----4-----	-2-----2-----
E -2-----2-----	-----

don't throw your hand, oh no
 don't throw your hand

(x3)

C	G
e -----0-----0-----	-----3-----3---
B -----1-----1---	-----3-----3---
G ---0---0---0---0---	---0---0---0---0---
D ---2-----2-----	---0-----0-----
A -3-----3-----	-----
E -----	-3-----3-----

if you feel like letting go

C	C/B	Am
e -----	-----	-----0-----
B -----	-----	-----1-----
G ---0---0---0---0---	---0---	---2---2---
D ---2---2---2---2---	---0---	---2-----
A -3---3---3---3---	-2---	-0-----0---(stop)-
E -----	-----	-----

no, no, no you're not alone

[Verse 3]

D	G
e -----2-----2-----	-----3-----3---
B ---3---3---3---3---	-----3-----3---
G ---2-----2---2-----2-	---0---0---0---0---0-
D -0-----0-----	---0-----0---0---0---
A -----	-----
E -----	-3-----3-----

if you're on your own in this life
 the days and nights are long
 when you think you've had too much of this...

(x3)

D	G
e -----2-----2-----	-----3-----
B ---3---3---3---3---	-----3-----

```

G|---2-----2---2-----2-|-----0-----0-----0-----0-|
D|-0-----0-----0-----|---0-----0-----0-----|
A|-----|-----|-----|
E|-----|-----3-----3-----2-----|
...life, to hang on

```

[Chorus 3]

```

Em A
e|-----0-----0-----|-----0-----0-----|
B|-----0-----0-----|-----2-----|
G|-----0-----0-----|---2---2---2---2---| (x3)
D|---2---2---2---2---|---2---2---2---2---|
A|---2---2---2---2---|---0-----0-----|
E|-0-----0-----|-----3-2-|
well everybody hurts sometimes
everybody cries

```

```

Em A
e|-----0-----0-----|-----0-----|
B|-----0-----0-----|-----2-----|
G|-----0-----0-----|---2---2---|
D|---2---2---2---2---|---2---|
A|---2---2---2---2---|---0-----0---(stop)---|
E|-0-----0-----|-----|
and everybody hurts...

```

[Verse 4]

```

D G
e|-----2-----2-----|-----3-----3-----|
B|---3---3---3---3---|-----3-----3-----|
G|---2---2---2---2---|---0---0---0---0---| (repeat
D|-0-----0-----|---0-----0-----| to fade)
A|-----|-----|
E|-----|---3-----3-----|
...sometimes
but everybody hurts sometimes
so hold on, hold on
hold on, hold on
(na, na, na, na, na)
hold on, hold on (agh)
hold on, hold on
(na, na, na, na, na)
everybody hurts
na, na, na, na, na
you are not alone

```

-rigs-

[Back to top of Everybody Hurts - R.E.M.](#)

Far From Any Road - [The Handsome Family](#) (Chords)

[Chords version 1 from Unregistered \(rated 4.876640 / 626 votes\)](#)

Difficulty: Unknown

Tuning: Standard

Whole: 120 bpm, triplet:0, denominator:8, 8 measures

```

↓ ↓ ↑ ↑ ↓ ↑
1 & 2 & 3 & 4 &
┌ └ ┌ └

```

[Am](#): x02210

[C](#): x32010

[Dm](#): xx0231

[E](#): 022100

[F](#): 133211

[G](#): 320003

The Handsome Family - "Far From Any Road" from their album "Singing Bones" (2003)
Also the official theme song of HBO series "True Detective"

[Intro]

```

| Am | % |
| Am | % |

```

[Verse 1]

[Am](#) [E](#) [Dm](#) [Am](#)

From the dusty Mesa her looming shadow grows
Am E Dm Am
Hidden in the branches of the poison creosote
C
She twines her spines up slowly
G
Towards the boiling sun
Dm
And when I touched her skin
F Am
My fingers ran with blood

[Interlude]
Am	%
N.C.	N.C.
Am	%

[Verse 2]
Am E Dm Am
In the hushing dusk under a swollen silver moon
Am E Dm Am
I came walking with the wind to watch the cactus bloom
C G
And strange hunger haunted me, the looming shadows danced
Dm F Am
I fell down to the thorny brush and felt a trembling hand

[Interlude]
Am	%
N.C.	N.C.
Am	%
Am	%

[Bridge]
Am E
When the last light warms the rocks
Dm Am
And the rattlesnakes unfold
Am E Dm Am
Mountain cats will come to drag away your bones

[Verse 3]
C
And rise with me forever
G
Across the silent sand
Dm
And the stars will be your eyes
F Am
And the wind will be my hands

[Outro]
Am	%
Am	%
Am	%
Am	%

[Back to top of Far From Any Road - The Handsome Family](#)

Far From Any Road - [The Handsome Family](#) (Tab)

[Tab version 1 from fogo8352 \(rated 4.729640 / 14 votes\)](#)

Difficulty: novice
Tuning: Standard

[Intro]
Am
e|----0-0---0-----|
B|---1-----1-|
G|---2-----2---| (x4)
D|---2-----|
A|-0-----|
E|-----|

[Verse 1]
Am E Dm Am
e|----0-0-0-0-----|----0-0-0-0-----|---1-1-1-1-----|----0-0-0-0-----|
B|---1-----1-|----0-----0-|---3-----3-|---1-----1-|
G|---2-----2---|---1-----1---|---2-----2---|---2-----2---| (x2)
D|---2-----|---2-----|-0-----|---2-----|
A|-0-----|---2-----|-----|---0-----|
E|-----|---0-----|-----|-----|

Am
e|---0-0---0-----|
B|---1-----1-|
G|---2-----2---|
D|---2-----|
A|-0-----|
E|-----|

[Chorus 1]

C G
e|---0-0-0-----|---0-0-0-----|---3-3-3-----|---3-3-3-----|
B|---1-----1-|---1-----1-|---0-----0-|---0-----0-|
G|---0-----0---|---0-----0---|---0-----0---|---0-----0---|
D|---2-----|---2-----|---0-----|---0-----|
A|-3-----|-3-----|-2-----|-2-----|
E|-----|-3-----|-3-----|-3-----|

Dm F Am
e|---1-1-1-----|---1-1-1-----|---1-1-1-----|---0-0-0-----|
B|---3-----3-|---3-----3-|---1-----1-|---1-----1-|
G|---2-----2---|---2-----2---|---2-----2---|---2-----2---|
D|-0-----|-0-----|-3-----|-2-----|
A|-----|-----|-----|-0-----|
E|-----|-----|-----|-----|

Am
e|---0-0-0-----|---0-0-0-----|
B|---1-----1-|---1-----1-|
G|---2-----2---|---2-----2---|
D|---2-----|---2-----|
A|-0-----|-0-----|
E|-----|-----|

[Rest 2 Measures]

Am
e|---0-0-0-----|---0-0-0-----|
B|---1-----1-|---1-----1-|
G|---2-----2---|---2-----2---|
D|---2-----|---2-----|
A|-0-----|-0-----|
E|-----|-----|

[Verse 2]

Am E Dm Am
e|---0-0-0-----|---0-0-0-----|---1-1-1-----|---0-0-0-----|
B|---1-----1-|---0-----0-|---3-----3-|---1-----1-|
G|---2-----2---|---1-----1---|---2-----2---|---2-----2---| (x2)
D|---2-----|---2-----|---0-----|---2-----|
A|-0-----|-2-----|-----|-0-----|
E|-----|-0-----|-----|-----|

Am
e|---0-0-0-----|
B|---1-----1-|
G|---2-----2---|
D|---2-----|
A|-0-----|
E|-----|

[Chorus 2]

C G
e|---0-0-0-----|---0-0-0-----|---3-3-3-----|---3-3-3-----|
B|---1-----1-|---1-----1-|---0-----0-|---0-----0-|
G|---0-----0---|---0-----0---|---0-----0---|---0-----0---|
D|---2-----|---2-----|---0-----|---0-----|
A|-3-----|-3-----|-2-----|-2-----|
E|-----|-3-----|-3-----|-3-----|

Dm F Am
e|---1-1-1-----|---1-1-1-----|---1-1-1-----|---0-0-0-----|
B|---3-----3-|---3-----3-|---1-----1-|---1-----1-|
G|---2-----2---|---2-----2---|---2-----2---|---2-----2---|
D|-0-----|-0-----|-3-----|-2-----|
A|-----|-----|-----|-0-----|
E|-----|-----|-----|-----|

Am
e|---0-0-0-----|---0-0-0-----|
B|---1-----1-|---1-----1-|
G|---2-----2---|---2-----2---|
D|---2-----|---2-----|
A|-0-----|-0-----|
E|-----|-----|

```
[Rest 2 measures]
Am
e|----0-0---0-----|
B|----1-----1-|
G|----2-----2---| (x4)
D|----2-----|
A|-0-----|
E|-----|

[Verse 3]
Am      E      Dm      Am
e|----0-0--0-0-----|----0-0--0-0-----|----1-1-1-----|----0-0--0-0-----|
B|----1-----1-|----0-----0-|----3-----3-|----1-----1-|
G|----2-----2---|----1-----1---|----2-----2---|----2-----2---| (x2)
D|----2-----|----2-----|----0-----|----2-----|
A|-0-----|----2-----|-----|----0-----|
E|-----|----0-----|-----|-----|

Am
e|----0-0--0-0-----|
B|----1-----1-|
G|----2-----2---|
D|----2-----|
A|-0-----|
E|-----|

[Chorus 3]
C      G
e|----0-0--0-0-----|----0-0--0-0-----|----3-3--3-----|----3-3--3-----|
B|----1-----1-|----1-----1-|----0-----0-|----0-----0-|
G|----0-----0---|----0-----0---|----0-----0---|----0-----0---|
D|----2-----|----2-----|----0-----|----0-----|
A|-3-----|----3-----|----2-----|----2-----|
E|-----|-----|----3-----|----3-----|

Dm      F      Am
e|----1-1-1-----|----1-1-1-----|----1-1-1-----|----0-0--0-0-----|
B|----3-----3-|----3-----3-|----1-----1-|----1-----1-|
G|----2-----2---|----2-----2---|----2-----2---|----2-----2---|
D|-0-----|----0-----|----3-----|----2-----|
A|-----|-----|-----|----0-----|
E|-----|-----|-----|-----|

[Outro]
Am
e|----0-0--0-0-----|----0-0--0-0-----|
B|----1-----1-|----1-----1-|
G|----2-----2---|----2-----2---|
D|----2-----|----2-----|
A|-0-----|----0-----|
E|-----|-----|
```

[Back to top of Far From Any Road - The Handsome Family](#)

Far From Any Road True Detective Theme - [The Handsome Family](#) (Chords)

[Chords version 2 from Reyk \(rated 4.952830 / 52 votes\)](#)
Difficulty: novice

- Am: x02210
- C: x32010
- Dm: xx0231
- E: 022100
- F: 133211
- G: 320003

Perform the down strum on beat 2 a bit slower as usual,
then just slightly brush the high E string on the way up.

Chords:

	Am	E	Dm	C	G	F
	v v^ ^v^	v v^ ^v^	v v^ ^v^	v v^ ^v^	v v^ ^v^	v v^ ^v^
	1 2+ +4+	1 2+ +4+	1 2+ +4+	1 2+ +4+	1 2+ +4+	1 2+ +4+
e	---00----	---00----	---11----	---00----	---33----	---11----
B	---1-----	---0-----	---3-----	---1-----	---0-----	---1-----
G	---2-----	---1-----	---2-2-2-	---0-----	---0-----	---2-2-2-
D	---2-2-2-	---2-----	---0-----	---2-2-2-	---0-----	---3-----
A	-0-----0-	---2-2-2-	-----	-3-----3-	---2-2-2-	-----
E	-----	---0-----	-----	-----	---3-----	-----

Baseline (2 bars - play this single notes or tab rhythm on guitar body):

	v	v^	v		v	v^	v	
	1	2+	4		1	2+	4	
e	-----				-----			
B	-----				-----			
G	-----				-----			
D	-----				-----			
A	-0-0-----				-0-0-----			
E	---0--3--				---0--3--			

[Intro]

	v	v^	v		v	v^	v	
	1	2+	4		1	2+	4	
e	-----				-----			
B	-----				-----			
G	-----				-----			
D	-----				-----			
A	-0-0-----				-0-0-----			
E	---0--3--				---0--3--			

[Am](#) (x4)

[Verse]

Am	E
From the dusty mesa	
Dm	Am
Her looming shadow grows	
Am	E
Hidden in the branches	
Dm	Am
of the poison creosote	Am

[Chorus]

C	C
She twines her spines up slowly	
G	G
Towards the boiling sun	
Dm	Dm
And when I touched her skin	
F	Am
My fingers ran with blood	

[Instrumental]

[Am](#) (x2)

	v	v^	v		v	v^	v	
	1	2+	4		1	2+	4	
e	-----				-----			
B	-----				-----			
G	-----				-----			
D	-----				-----			
A	-0-0-----				-0-0-----			
E	---0--3--				---0--3--			

[Am](#) (x2)

[Verse]

Am	E
In the hushing dusk	
Dm	Am
Under a swollen silver moon	
Am	E
I came walking with the wind	
Dm	Am
To watch the cactus bloom	Am

[Chorus]

C	C
And strange hunger haunted me,	
G	G
The looming shadows danced	

[Dm](#) [Dm](#)
I fell down to the thorny brush
[F](#) [Am](#)
And felt a trembling hand

[Instrumental]

[Am](#) (x2)

	v	v^	v		v	v^	v	
	1	2+	4		1	2+	4	
e	-----			-----				
B	-----			-----				
G	-----			-----				
D	-----			-----				
A	-0-0	-----		-0-0	-----			
E	---0--3--			---0--3--				

[Am](#) (x4)

[Verse]

[Am](#) [E](#)
When the last light warms the rocks
[Dm](#) [Am](#)
And the rattlesnakes unfold
[Am](#) [E](#)
Mountain cats will come
[Dm](#) [Am](#) [Am](#)
to drag away your bones

[Chorus]

[C](#) [C](#)
And rise with me forever
[G](#) [G](#)
Across the silent sand
[Dm](#) [Dm](#)
And the stars will be your eyes
[F](#) [Am](#)
And the wind will be my hands

[Outro]

[Am](#) (x2)

	v	v^	v		v	v^	v	
	1	2+	4		1	2+	4	
e	-----			-----				
B	-----			-----				
G	-----			-----				
D	-----			-----				
A	-0-0	-----		-0-0	-----			
E	---0--3--			---0--3--				

(multiple times, fade out)

[Back to top of Far From Any Road True Detective Theme - The Handsome Family](#)

Feeling Good - [Muse](#) (Chords)

[Chords version 1 from AidanHarkin \(rated 4.431650 / 313 votes\)](#)
Tonality: Bm
Difficulty: novice
Tuning: Standard

[A](#): x02220
[Bm](#): x24432
[F#](#): 244322
[G](#): 320003

Feeling Good - Muse
Posted by AidanHarkin

[Verse 1]
[Bm](#) [A](#) [G](#) [F#](#)
Birds flying high you know how I feel
[Bm](#) [A](#) [G](#) [F#](#)
Sun in the sky you know how I feel

[Bm](#) [A](#) [G](#) [F#](#)
Reeds driftin' on by you know how I feel

[Chorus]

[Bm](#)
It's a new dawn
[A](#)
It's a new day
[G](#)
It's a new life
[F#](#)
For me

[Bm](#) [A](#) [G](#) [F#](#) [F#](#) [A](#) [F#](#) [A](#) [Bm](#)
And I'm feeling good

[Verse 2]

[Bm](#) [A](#) [G](#) [F#](#)
Fish in the sea you know how I feel
[Bm](#) [A](#) [G](#) [F#](#)
River running free you know how I feel
[Bm](#) [A](#) [G](#) [F#](#)
Blossom in the tree you know how I feel

[Chorus]

[Bm](#)
It's a new dawn
[A](#)
It's a new day
[G](#)
It's a new life
[F#](#)
For me

[Bm](#) [A](#) [G](#) [F#](#) [F#](#) [A](#) [F#](#) [A](#) [Bm](#)
And I'm feeling good

[Verse 3]

[Bm](#) [A](#) [G](#) [F#](#)
Dragonfly out in the sun you know what I mean
[Bm](#) [A](#) [G](#) [F#](#)
Butterflies all havin' fun you know what I mean
[Bm](#) [A](#) [G](#) [F#](#)
Sleep in peace when the day is done, thats what i mean

[Chorus]

[Bm](#)
And this old world
[A](#)
Is a new world
[G](#)
And a bold world
[F#](#)
For me

[Bm](#) [A](#) [G](#) [F#](#) [F#](#) [A](#) [F#](#) [A](#) [Bm](#)
And I'm feeling good

(the last verse continues as the rest)

[Back to top of Feeling Good - Muse](#)

Fly Me To The Moon - [Frank Sinatra](#) (Ukulele)

[Ukulele version 1 from Unregistered \(rated 4.845190 / 511 votes\)](#)

Difficulty: intermediate

Tuning: G C E A

[A7](#): 0100
[Am7](#): 0000
[Bm7](#): 4220
[C](#): 0003
[C6](#): 0000
[C7](#): 5463
[Cmaj7](#): 0002
[D7sus](#): 0253
[Dm7](#): 2213
[E7](#): 1202
[Ebdim](#): 2320
[Em](#): 0402
[Fmaj7](#): 2410
[G7](#): 0212

[Verse]
[Am7](#) [Dm7](#) [G7](#) [Cmaj7](#) [C7](#)
Fly me to the moon, let me play among the stars
[Fmaj7](#) [Dm7](#) [E7](#) [Am7](#) [A7](#)
Let me see what spring is like on Jupiter and Mars
[Dm7](#) [G7](#) [Em](#) [Am7](#)
In other words, hold my hand
[Dm7](#) [G7](#) [Cmaj7](#) [Bm7](#) [E7](#)
In other words, baby kiss me

[Am7](#) [Dm7](#) [G7](#) [Cmaj7](#) [C7](#)
Fill my heart with song and let me sing forever more
[Fmaj7](#) [Dm7](#) [E7](#) [Am7](#) [A7](#)
You are all I long for, all I worship and adore
[Dm7](#) [Ebdim](#) [Em](#) [A7](#)
In other words, please be true
[Dm7](#) [G7](#) [C6](#) [E7](#)
In other words, I love you

[Instrumental]
[Am7](#) [Dm7](#) [G7](#) [Cmaj7](#) [C7](#)
[Fmaj7](#) [Dm7](#) [E7](#) [Am7](#) [A7](#)
[Dm7](#) [G7](#) [Em](#) [Am7](#)
[Dm7](#) [G7](#) [Cmaj7](#) [Bm7](#) [E7](#)

[Verse]
[Am7](#) [Dm7](#) [G7](#) [Cmaj7](#) [C7](#)
Fill my heart with song, let me sing forever more
[Fmaj7](#) [Dm7](#) [E7](#) [Am7](#) [A7](#)
You are all I long for, all I worship and adore
[Dm7](#) [Ebdim](#) [Em](#) [A7](#)
In other words, please be true
[Dm7](#) [G7](#) [C6](#) [E7](#) [Am7](#) [D7sus](#) [C](#) [Am7](#)
In other words, I love you

[Back to top of Fly Me To The Moon - Frank Sinatra](#)

Frozen - Let It Go - [Misc Cartoons](#) (Chords)

[Chords version 1 from mysoapbox \(rated 4.791400 / 3245 votes\)](#)

Capo: 1
Tonality: G
Difficulty: intermediate
Tuning: Standard

Verse (slow): 68 bpm, triplet:0, denominator:4, 8 measures
↓ ↓ ↓ ↓ ↓
1 2 3 4 5 6 7 8
| | | | | | | |

Prechorus & chorus 1: 68 bpm, triplet:0, denominator:4, 4 measures
> >
↓ ↓
1 2 3 4
| | | |

Verse (fast), onwards: 138 bpm, triplet:0, denominator:8, 8 measures
↓ ↓ ↑ ↓ ↑ ↓
1 & 2 & 3 & 4 &
└ └ └ └

Bridge (final line): 138 bpm, triplet:0, denominator:8, 32 measures
> > > >
↓ ↓ ↓ ↓ ↑ ↑ ↓ ↑ ↑ ↑
1 & 2 & 3 & 4 & 5 & 6 & 7 & 8 & 9 & 10& 11& 12& 13& 14& 15& 16&
└ └ └ └ └ └ └ └ └ └ └ └ └ └ └ └

- [A](#): x02220
- [Am](#): x02210
- [Asus4](#): x00230
- [Bb](#): x13331
- [Bm7](#): x20202
- [C](#): x32010
- [Cadd9](#): x32030
- [Cm](#): x35543
- [D](#): xx0232
- [Dsus4/F#](#): 200033
- [Em](#): 022000
- [Em7](#): 020000
- [G](#): 320003

[Verse]
[Em](#) [C](#)
The snow glows white on the mountain tonight

[D](#) [Asus4](#) [Am](#)
Not a footprint to be seen
[Em](#) [C](#)
A kingdom of isolation
[D](#) [Asus4](#) [A](#)
And it looks like I'm the queen
[Em](#) [C](#) [D](#) [Asus4](#) [Am](#)
The wind is howling like this swirling storm inside
[Em](#) [D](#) [A](#)
Couldn't keep it in, heaven knows I've tried

[Pre-Chorus]
[D](#) [C](#)
Don't let them in, don't let them see
[D](#)
Be the good girl you always have to be
[C](#)
Conceal, don't feel, don't let them know
[Cadd9](#)
Well, now they know

[Chorus]
[G](#) [Dsus4/F#](#)
Let it go, let it go
[Em7](#) [Cadd9](#)
Can't hold it back anymore
[G](#) [Dsus4/F#](#)
Let it go, let it go
[Em7](#) [Cadd9](#)
Turn away and slam the door
[G](#) [Dsus4/F#](#) [Em7](#) [Cadd9](#)
I don't care what they're going to say
[Bm7](#) [Bb](#)
Let the storm rage on
[C](#)
The cold never bothered me anyway

[Instrumental]
[G](#) [Dsus4/F#](#)

[Verse]
[Em](#) [C](#) [D](#) [Am](#)
It's funny how some distance makes everything seem small
[Em](#) [D](#) [Asus4](#) [A](#)
And the fears that once controlled me can't get to me at all

[Pre-Chorus]
[D](#) [Cadd9](#)
It's time to see what I can do
[D](#)
To test the limits and break through
[Cadd9](#)
No right, no wrong, no rules for me
[Cadd9](#)
I'm free

[Chorus]
[G](#) [Dsus4/F#](#)
Let it go, let it go
[Em7](#) [Cadd9](#)
I am one with the wind and sky
[G](#) [Dsus4/F#](#)
Let it go, let it go
[Em7](#) [Cadd9](#)
You'll never see me cry
[G](#) [Dsus4/F#](#) [Em7](#) [Cadd9](#)
Here I stand and here I'll stay
[Bm7](#) [Bb](#) [C](#)
Let the storm rage on

[Bridge]
[C](#)
My power flurries through the air into the ground
[C](#)
My soul is spiraling in frozen fractals all around
[D](#)
And one thought crystallizes like an icy blast
[Em](#) [C](#) [D](#) [Am](#) [C](#)
I'm never going back, the past is in the past

[Chorus]
[G](#) [Dsus4/F#](#)
Let it go, let it go

[Em7](#) [Cadd9](#)
 And I'll rise like the break of dawn
[G](#) [Dsus4/F#](#)
 Let it go, let it go
[Em7](#) [Cadd9](#)
 That perfect girl is gone
[G](#) [Dsus4/F#](#) [Em7](#) [Cadd9](#) [Cm](#)
 Here I stand in the light of day
[Bm7](#) [Bb](#) [C](#)
 Let the storm rage on
[C](#)
 The cold never bothered me anyway

[Back to top of Frozen - Let It Go - Misc Cartoons](#)

Grace - [Jeff Buckley](#) (Chords)

[Chords version 2 from Flym \(rated 4.713910 / 69 votes\)](#)

Difficulty: intermediate

[A6](#): x04220
[Bm](#): x24432
[D](#): xx0232
[E6/9](#): 044402
[Eb](#): xx1343
[Eb6/9](#): xx1311
[Em](#): 022000
[F#6/9](#): 211144
[F#m6](#): 264222
[F6/9](#): 100013
[Fm](#): 133111
[Fsus2](#): xx3011
[G6](#): 320000
[G6/9](#): 320200
[Gm](#): 355333

Artist: Jeff Buckley
 Album: Grace
 Song: Grace

[Intro]

[Fm](#) [Gm](#) [Em](#)
[D](#) [D](#) [D](#) [D](#)

[Verse]

[Em](#)
 There's the moon asking to stay
[Fsus2](#) [Em](#) [Eb](#)
 Long enough for the clouds to fly me away
[Fsus2](#) [Em](#) [Eb](#) [Em](#)
 Oooh, it's my time coming, I'm not afraid, afraid to die

[Em](#) [F#m6](#) [G6](#) [A6](#) [Bm](#) [A6](#) [Em](#)
 My fading voice sings of loooooooooooooove,
[Em](#) [F#m6](#) [G6](#) [A6](#) [Bm](#) [A6](#) [Em](#)
 But she cries to the clicking of time, of time

[Chorus]

[Fsus2](#)
 Wait in the fire
[Em](#) [Eb](#)
 Wait in the fire
[Fsus2](#)
 Wait in the fire
[Em](#) [Eb](#)
 Wait in the fire
[Em](#)
 The fire

[Fm](#) [Gm](#) [Em](#)
[D](#) [D](#) [D](#) [D](#)

[Verse]

[Em](#)

And she weeps on my arm
[Fsus2](#) [Em](#) [Eb](#)
 Walking to the bright lights in sorrow
[Fsus2](#) [Em](#) [Eb](#) [Em](#)
 Oh drink a bit of wine we both might go tomorrow, oh my love
[Em](#) [F#m6](#) [G6](#) [A6](#) [Bm](#) [A6](#) [Em](#)
 And the rain is faaalling and I believe, my time has come
[Em](#) [F#m6](#) [G6](#) [A6](#) [Bm](#) [A6](#) [Em](#)
 It reminds me of the pain I might leave, leave behind

[Chorus]

[Fsus2](#)
 Wait in the fire
[Em](#) [Eb](#)
 Wait in the fire
[Fsus2](#)
 Wait in the fire
[Em](#) [Eb](#)
 Wait in the fire
[Em](#)
 The fire

[Bridge]

[Eb6/9](#) [F6/9](#) [G6/9](#) [F#6/9](#) [F6/9](#) [E6/9](#) [Em](#)

[Em](#) [F#m6](#) [G6](#) [A6](#) [Bm](#) [A6](#)
[Em](#) [F#m6](#) [G6](#) [A6](#) [Bm](#) [A6](#)

[Em](#) [F#m6](#) [G6](#) [A6](#) [Bm](#) [A6](#) [Em](#)
 It reminds me of the pain I might leave, leave behind...

[Fm](#) [Gm](#) [Em](#)
[D](#) [D](#) [D](#) [D](#)

[Em](#)
 And I feel them drown my name
[Fsus2](#) [Em](#) [Eb](#)
 So easy to know and forget with this kiss
[Fsus2](#) [Em](#) [Eb](#) [Fsus2](#) [Em](#) [Eb](#)
 But I'm not afraid to go but it goes so sloooooooooooooooooow

[Fsus2](#) [Em](#) [Eb](#)
 Ooooooooooooooooooooooh

[Fsus2](#)
 Wait in the fire
[Em](#) [Eb](#)
 Wait in the fire ooooooh, ooooooh, ooooooh

[Fsus2](#) [Em](#) [Eb](#)

[Fsus2](#)
 Wait in the fire
[Em](#) [Eb](#)
 Wait in the fire
[Fsus2](#)
 Wait in the fire
[Em](#) [Eb](#)
 Wait in the fire
[Fsus2](#)
 Wait in the fire
[Em](#) [Eb](#)
 Wait in the fire

[Back to top of Grace - Jeff Buckley](#)

Grace - [Jeff Buckley](#) (Tab)

[Tab version 2 from Andrewbiles \(rated 4.852720 / 35 votes\)](#)

Difficulty: Unknown

Tuning: Drop D

Author/Artist: Jeff Buckley

Title: Grace

Tabber: Andrew Biles (from the Jeff Buckley book)

I've tried explaining the order of this song along the way, so before trying to play it straight out, I recommend just trying to follow the song through. This is probably one of the easier Jeff Buckley songs to play, but it has some

Drop D - D, A, D, G, B, d

E		-1-	-1-	-3p1-	-3-
B		-1-	-3p1-	-1-	-3p1-
G		-1-	-3p1-	-3p1-	-3p1-
D		-3-	-3-	-3-	-5p3-
A				/5-	-5-
D					

E	----	3-	----	5p3-	----	0-	----
B	----	3-	----	5p3-	----	5p3-	----
G	----	3-	----	5p3-	----	0-	----
D	----					2-	----
A	----					2-	----
D	----					2-	----

E	-----17-17-17-----15-----	
B	-14h15-15-14-x-14-14h15-15-14-x-14-14h15-15-15-15-15-14-14-14-17-14-14----	
G	-14----14-14-x-14-14----14-14-x-14-14----14-14-14-14-14-14-14-14-14-14-14-	
D	-14h16-16-14-x-14-14h16-16-14-x-14-14h16-16-----14-14-	
A	-----	
D	-----	x3

E	15-15-14-x-14-14h15-15-14-x-14-15--15-15--15-15-
B	14h15-15-14-x-14-14h15-15-14-x-14-15--15-15--15-15-
G	14-14-14-x-14-14-14-14-x-14-0--0-0--0-0--0-0--
D	14h16-16-14-x-14-14h16-16-14-x-14-0--0-0--0-0--0-0--
A	
D	

E	
B	
G	
D	
A	
D	

[illegible][illegible][illegible][illegible]

E	-----
B	-0-0-0-0-0-0-0-0-0-0-0-0-0-0-0-
G	-0-0-0-0-0-0-0-0-0-0-0-0-0-0-0-
D	-0-0-0-0-2-2-2-2-2-2-2-2-2-2-

A|-----2-2-2-2-2-2-2-2-2-2-|
D|-----2-----2-----|

[Chorus]

[illegible][illegible][illegible]

first time through, back to start. Second time, continue on.

[Bridge]

[illegible]

E	-----0-----																									
B	-----0-----																									
G	-0	-0	-0	-0	-0	-0	-0	-0	-0	-0	-0	-0	-0	-0	-0	-0	-0	-0	-0	-0	-0	-0	-0	-0		
D	-4	-4	-3	-3	-3	-3	-3	-2	-2	-2	-2	-2	-2	-2	-2	-2	-2	-2	-2	-2	-2	-5	-7	-7	-9	
A	-4	-4	-3	-3	-3	-3	-3	-2	-2	-2	-2	-2	-2	-2	-2	-2	-2	-2	-2	-2	-2	-5	-7	-7	-9	
D	----	-3	-3	-3	-3	-3	-2	-2	-2	-2	-2	-2	-2	-2	-2	-2	-2	-2	-2	-2	-2	-5	-5	-7	-7	-9

[Middle 8] (3:14)

[illegible][illegible]

```
E|-----0-0-0-0--0-0-0-0--0-----0-0-|
B|-10-0-0-0-0--0-0-0-0-0-0-0-0-0-4-4-4-4-5-5-5-5-5-7-7-7-7-7-7----0-0-|
G|-7--6-6-6-6-7-7-6-6-6-6-0-0-0-0-0-2-2-2-2-4-4-4-4-4-4-6-6-6-6-7----7-7-|
D|-9--7-7-7-7-7-7-7-7-7-0-2-2-2-2-4-4-4-4-4-5-5-5-5-5-7-7-7-7-7-7h9---9-9-|
A|-----2-----|
D|-----7-----7-----2-----4-----5-----5/7-----9-----|
```

[illegible]

[Intro]

$$\begin{array}{l} E | \text{-----} 1 \text{-----} 1 \text{-----} 3p1 \text{-----} 3 \text{-----} | \\ B | \text{-----} 1 \text{-----} 3p1 \text{-----} 1 \text{-----} 3p1 \text{-----} 3p1 \text{-----} 3 \text{-----} 5p3 \text{-----} | \end{array}$$

Oh drink a bit of wine we both might go tomorrow
Oh my love
And the rain is falling and i believe
My time has come
It reminds me of the pain
I might leave
Leave behind

Wait in the fire...

And I feel them drown my name
So easy to know and forget with this kiss
I'm not afraid to go but it goes so slow

| x Dead note
| h Hammer-on
| p Pull-off
| / Slide up

[Back to top of Grace - Jeff Buckley](#)

Hallelujah - [Jeff Buckley](#) (Chords)

[Chords version 2 from Unregistered \(rated 4.873470 / 34716 votes\)](#)

Capo: 1
Tonality: Db
Difficulty: novice
Tuning: Standard

Suggested Pattern: 69 bpm, triplet:1, denominator:8, 12 measures

> > > >
↓ ↓↑ ↓↑ ↓↑ ↓↑ ↓↑ ↓↑
1 2 3 4
┌┐ ┌┐ ┌┐ ┌┐
└3┐ └3┐ └3┐ └3┐

Alternative Pattern 1: 69 bpm, triplet:1, denominator:8, 12 measures

↓ ↓ ↑ ↓ ↓ ↑
1 2 3 4
┌┐ ┌┐ ┌┐ ┌┐
└3┐ └3┐ └3┐ └3┐

Alternative Pattern 2: 69 bpm, triplet:1, denominator:8, 12 measures

↓ ↑ ↓ ↑ ↓ ↑ ↓ ↑
1 2 3 4
┌┐ ┌┐ ┌┐ ┌┐
└3┐ └3┐ └3┐ └3┐

[Am](#): x02210
[C](#): x32010
[E7](#): 020100
[F](#): 133211
[G](#): 320003

Capo 1 for the official video <https://www.youtube.com/watch?v=y8AWFf7EAc4>
No capo for the original studio version https://www.youtube.com/watch?v=WIF4_Sm-rgQ

[Intro]
[C](#) [Am](#) [C](#) [Am](#)

[Verse 1]
[C](#) [Am](#)
I heard there was a secret chord
[C](#) [Am](#)
That David played and it pleased the lord
[F](#) [G](#) [C](#) [G](#)
But you don't really care for music, do you?
[C](#) [F](#) [G](#)
Well it goes like this the fourth, the fifth
[Am](#) [F](#)
The minor fall and the major lift
[G](#) [E7](#) [Am](#)
The baffled king composing hallelujah

[Chorus]
[F](#) [Am](#) [F](#) [C](#) [G](#) [C](#) [G](#)
Hallelujah, hallelujah, hallelujah, hallelu-u-u-u-jah

[Verse 2]

Well your faith was strong but you needed proof
You saw her bathing on the roof
Her beauty and the moonlight overthrew you
She tied you to her kitchen chair
She broke your throne and she cut your hair
And from your lips she drew the hallelujah

[Chorus]

Hallelujah, hallelujah, hallelujah, hallelu-u-u-u-jah

[Verse 3]

Baby I've been here before
I've seen this room and I've walked this floor
I used to live alone before I knew you
I've seen your flag on the marble arch
But love is not a victory march
It's a cold and it's a broken hallelujah

[Chorus]

Hallelujah, hallelujah, hallelujah, hallelu-u-u-u-jah

[Verse 4]

Well there was a time when you let me know
What's really going on below
But now you never show that to me do you
But remember when I moved in you
And the holy dove was moving too
And every breath we drew was hallelujah

[Chorus]

Hallelujah, hallelujah, hallelujah, hallelu-u-u-u-jah

[Verse 5]

Well, maybe there's a god above
But all I've ever learned from love
Was how to shoot somebody who outdrew you
It's not a cry that you hear at night
It's not somebody who's seen the light
It's a cold and it's a broken hallelujah

[Outro]

Hallelujah, hallelujah, hallelujah, hallelu-u-u-u-jah

[Back to top of Hallelujah - Jeff Buckley](#)

Hallelujah - [Jeff Buckley](#) (Tab)

[Tab from tabs4acoustic.com](#)

Key: G

Difficulty: Unknown

Tempo: 67bpm, Time signature: 4/4

Main : DuduDuDU

B7: x21202
C: x32010
Cadd9: x30010
Csus2: x30013
D: xx0232
Em: 022000
Em7: 022030
Em9: 022032
G: 320033

Intro :
NC

e	--0---0----		--0-----		-----		-----		-----0-----	
B	--0---3--		-----3--		--0---0----		-----0---3--		-----	
G	-----		--3---3----		-----		-----		--3---3----	
D	-----		-----		--2---2----		-----		-----2--	
A	-----		-----		-----		-----		-----	
E	-----		-----		-----		--0-----		-----	

	-----0-----		-----		-----		-----		-----	
	--0-----3--		--0-----0----		-----0---0--		-----		-----	
	-----3-----		-----0-----0-		-----0-----0-		-----0-----0-		-----	
	-----2-----2----		--2-----2-----2--		-----2-----2-2----		-----2-----2----		-----	
	-----		-----		-----		--1-----1-----		-----	
	-----		-----		--0-----		-----		-----	

	-----		-----		-----		-----		-----	
	-----0-----0----		-----0-----0----		-----0-----		-----3--3-----3--3--		-----	
	-----2-----2----		-----2-----2----		-----2-----0--		-----2--2-----2--2--		-----	
	--1-----1-----		--2-----2-----		--2-----2-----		--1-----1-----		-----	
	-----		-----		-----		-----		-----	

	-----		-----		-----		-----		-----	
	-----0-0----		-----		-----		-----1-----1-1--		-----	
	-----3--3-----3--3--		-----0-0-0-0-0-0-		-----0-0-0-0-0-0-		-----0-0-0-0-0-0-		-----	
	-----2--2-----2--2--		-----2--2-----		-----1-1-----1-0--		-----2--2-----2--2--		-----	
	--1-----1-----		--2-----2-3-2--		--0-----0-----		-----		-----	
	-----		-----		-----		--3-----3-----		-----	

	-----0-0-----0-0-0-		-----0-0-----0-0-0-		-----2--		--3--3--3--3-----		-----	
	-----1-1-----1-1-1-		-----1-1-----1-1-1-		-----3--		--3--3--3--3-----		-----	
	-----0-0-----0-0-0-		-----0-0-----0-0-0-		-----		--0-0-0-0-0-----		-----	
	-----		-----		-----		--0-0-0-0-0-0----		-----	
	-----		-----		-----		-----		-----	
	--3-----3-----		--3-----3-----		--3-----		-----2--		-----	

x3

	-----		-----		-----		-----		-----	
	-----3-----		-----3-----		-----3-----		-----		-----	
	-----0-0-----		-----0-0-----		-----0-0-----		-----		-----	
	-----0-----0----		-----0-----0----		-----0-----0----		-----		-----	
	-----		-----		-----		-----		-----	
	--0-----2--		--3-----2--		--0-----2--		-----		-----	

1st verse :

G Em7
Well I heard there was a secret chord
G Em7
That David played and it pleased the lord
C C - D - G D
But you don't really care for music, do ya
G C - D -
well it goes like this the fourth, the fifth
Em C
The minor fall and the major lift
D B7 Em Em - G-- D--
The baffled king composing hallelujah

Chorus :

C C
Hallelujah
Em Em
Hallelujah
C C
Hallelujah
G D
Hallelu____jah

Trans :

G Em7 X2
||-----|-----||

		-----3-----		-----3-----		
		-----0--0-----		-----0--0-----		
		-----0-----0-----		-----0-----0-----		
		-----		-----		
		--3-----2--		--0-----2--		

2nd verse :

G
 Your faith was strong but you needed Em7 proof
G Em7
 You saw her bathing on the roof
C C - D - G D
 Her beauty and the moonlight overthrew ya
G C - D -
 She tied you to her kitchen chair
Em C
 She broke your throne and she cut your hair
D B7 Em Em - G-- D--
 And from your lips you drew the hallelujah

Chorus :

C C
 Hallelujah
Em Em
 Hallelujah
C C
 Hallelujah
G D
 Hallelu____jah

Trans : x1

3rd verse :

G Em7
 Baby I've been here before
G Em7
 I've seen this room and I've walked this floor (you know)
C C - D - G D
 I used to live alone before I knew you
G C - D -
 I've seen your flag on the marble arch
Em C
 And love is not a victory march
D B7 Em Em - G-- D--
 It's a cold and it's a broken hallelujah

Chorus :

C C
 Hallelujah
Em Em
 Hallelujah
C C
 Hallelujah
G D
 Hallelu____jah

Trans : x1

4th verse :

G Em7
 Well there was a time when you let me know
G Em7
 What's really going on below
C C - D - G D
 But now you never show that to me do ya
G C - D -
 But remember when I moved in you
Em C
 And the holy dove was moving too
D B7 Em Em - G-- D--
 And every breath we drew was hallelujah

Chorus :

C C
 Hallelujah
Em Em
 Hallelujah

Hallelujah

Hallelu_____jah

Bridge :

Cadd9 G7M Em9

-----3-----3-----|-----2-----2-----|-----0-----0-----|
-----3-----3-----|-----3-----3-----|-----3-----3-----|
-----0-----0-----|-----0-----0-----|-----0-----0-----|
-----2-----2-----|-----4-----4-----|-----4-----4-----|
-----3-----3-----2-----0-----|-----0-----0-----|-----0-----0-----|
-----0-----0-----|-----0-----0-----|-----0-----0-----|

C G D

-----0-----|-----3-----2-----|
-----1-----1-----|-----3-----3-----|
-----0-----0-----|-----0-----2-----|
-----2-----2-----|-----0-----0-----|
-----2h-3-----3-----|-----2-----2-----|
-----0-----0-----|-----0-----0-----|

G Em7 G Em7

-----3-----3-----|-----3-----3-----|
-----3-----3-----|-----3-----0-----|
-----0-----0-----|-----0-----0-----|
-----0-----0-----|-----0-----0-----|
-----3-----2-----|-----3-----2-----|
-----0-----0-----|-----0-----0-----|

C NC G

-----0-----|-----3-----5-----|-----5/7-----|-----3-----3-----|
-----1-----1-----|-----1-----2-----|-----2/4-----|-----3-----3-----|
-----2-----2-----|-----2-----2-----|-----2-----2-----|
-----3-----3-----|-----3-----3-----|
-----0-----0-----|-----0-----0-----|
-----0-----0-----|-----0-----0-----|

NC

-----3-----5-----|-----7-----7-----|-----8-----8-----|-----10-----10-----|
-----5/7-----8-----|-----8-----8-----|-----8-----8-----|-----10-----10-----|
-----5-----5-----7-----7-----|-----9-----9-----|-----9-----9-----|-----11-----11-----|
-----0-----0-----|-----0-----0-----|-----0-----0-----|-----0-----0-----|
-----0-----0-----|-----0-----0-----|-----0-----0-----|-----0-----0-----|

-----10-----10-----|-----7-----12-----|-----8-----8-----|-----10-----10-----|
-----10-----11-----11\9-----|-----8-----9-----|-----9-----9-----|-----10-----10-----|
-----11-----11-----|-----10-----10-----|-----11-----11-----|-----12-----12-----|
-----0-----0-----|-----0-----0-----|-----0-----0-----|-----0-----0-----|
-----0-----0-----|-----0-----0-----|-----0-----0-----|-----0-----0-----|

5th verse :

G Em7
Well maybe there's a god above

G Em7
But all I've ever learned from love

C C - D - G D
Was how to shoot somebody who outdrew ya

G C - D -
It's not a cry that you hear at night

Em C
It's not somebody who's seen the light

D B7 Em Em - G - D - -
It's a cold and it's a broken hallelujah

Chorus :

C C
Hallelujah

Em Em
Hallelujah

C C
Hallelujah

G D
Hallelujah

Hallelujah

Em Em
Hallelujah

C C
Hallelujah

Em D
Hallelu...

```
Outro :
      C      C
Hallelujah !
      Em7    Em
Hallelujah !
      C      C>let ring
Hallelujah !
      (C)      G  (G)  D  (D)
Hallelu.....
Outro :
      Csus2    Em7 - G - Em      C      Em
|--3~----|--3~----3~--|--0~----|--0~--0~--0~--0~--|--3~----|---|--0~----|-----0~--|
|--3~----|--3~----3~--|--0~----|--0~--0~--0~--0~--|--1~----|---|--0~----|-----0~--|
|--0~----|--0~----0~--|--0~----|--0~--0~--0~--0~--|--0~----|---|--0~----|-----0~--| | |
|---|---|---|---|---|---|---|---|---|---|
|--3~----|--2~----|-----|-----|-----|-----|-----|-----|-----|-----|
|-----|-----|-----|-----|-----|-----|-----|-----|-----|-----|
|-----|-----|-----|-----|-----|-----|-----|-----|-----|-----|
.....jah
      C      D      G>let ring
Hallelu_____jah
```

[Back to top of Hallelujah - Jeff Buckley](#)

Harvest Moon - [Neil Young](#) (Chords)

[Chords version 1 from Unregistered \(rated 4.561390 / 28 votes\)](#)
Difficulty: Unknown

- [A](#): x02220
- [A5](#): x02xxx
- [Am](#): x02210
- [B](#): x24442
- [Bb](#): x13331
- [Bb/D](#): xx0331
- [Bb5](#): x13xxx
- [Bm](#): x24432
- [Bm7](#): x20202
- [C](#): x32010
- [C\(add9\)](#): x32030
- [C/D](#): xx0010
- [C5](#): x35xxx
- [Cmaj9](#): x32430
- [Csus2](#): x30013
- [D](#): xx0232
- [D#](#): xx1343
- [D/C](#): x30232
- [DM7](#): xx0222
- [Dm](#): xx0231
- [Dm7](#): xx0211
- [Dsus4](#): xx0233
- [E](#): 022100
- [Em](#): 022000
- [Em7](#): 020000
- [F](#): 133211
- [F#m](#): 244222
- [FM7](#): xx3210
- [G](#): 320003
- [Gm](#): 355333
- [H](#): x24442

#-----PLEASE NOTE-----#
#This file is the author's own work and represents their interpretation of the #
#song. You may only use this file for private study, scholarship, or research. #
#-----##
corrections/additions welcome
(compilation of tracks)
rcwoods@alf2.tcd.ie

Harvest Moon : Neil Young

- Tracks:
- | | |
|-------------------------|-----------------------------------|
| @1 Unknown Legend | (tcd.ie,zito@elec.mids.gmeds.com) |
| @2 From Hank to Hendrix | (tcd.ie) |
| @3 You and Me | (tcd.ie) |
| @4 Harvest Moon | (brownw@cs.uregina.ca) |
| @5 War of Man | (whc2993@ritvax.isc.rit.edu) |
| @6 One of These Days | (zito@elec.mids.gmeds.com) |
| @7 Such a Woman | (tcd.ie) |
| @8 Old King |needed |
| @9 Dreamin' Man | (zito@elec.mids.gmeds.com) |
| @10 Natural Beauty | (vettters@vax1.elon.edu) |

search for individual tracks by @number

@1
Unknown Legend : Harvest Moon : Neil Young

intro:

Strum G chord	Strum...
-----3-----	-----3-----3--
-----0-----	-----0-----0--
-----0-----	-----0-----0--
-----0-0-----	-----0-0-----0-0--
-2--3-----2-----	-2--3-----2-----2--3-----2--
-----3-----	-----3-----3--

Strum C chord	Strum G chord
-----0-----	-----3-----
-----1-----	-----0-----
-----0-----	-----0-----
-----2-----	-----0-0-----
-3--2-----3-----	-----2-----
-----0-0-----	-----0-3-----3-----

G
She used to work in a diner, never saw a woman look finer

C
I used to order just to see her float across the floor.

C G C G
She grew up in a small town, never put her roots down.

C
Daddy kept movin so she did too.

chorus:

C G C G
Somewhere on a desert highway, she rides a Harley Davidson

C
Her long blonde hair flyin' in the wind.

C G
She's been runnin half of her life.

C G
The chrome and steel she rides,

C G
Collidin' with the very air she breathes, the air she breathes.

intro:

You know it ain't easy, you got to hold on.
She was an unknown legend in her time.
Now whe's dressin' two kids, lookin' for that magic kiss.
She gets that far away look in her eyes.

chorus:

intro:

chorus:

notes:
tab at beginning by zito@cpchq.cpc.gmeds.com (James L. Zito)

@2
>From Hank to Hendrix : Harvest Moon : Neil Young

G Bm C Am

G Bm C Am
>From Hank to Hendrix, I walked these streets with you.

[Em](#) [G](#) [C](#) [Am](#)
Here I am with this old guitar, doing what I do.

[G](#) [Bm](#) [C](#) [Am](#)
I always expected, that you would see me through.

[Em](#) [G](#) [C](#) [Am](#) [G](#)
I never believed in much, but I believed in you.

Chorus

[F](#) [FM7](#) [C](#) [G](#)
Can we get it together, can we still stand side by side.

[F](#) [FM7](#) [C](#) [G](#)
Can we make it last, like a musical ride?

>From Marilyn to Madonna, I always loved your smile,
Now we're headed for the big divorce, California style.
I found myself singin' like a long lost friend
The same thing that makes you live can kill you in the end.

chorus:

Sometimes its distorted not clear to you.
Sometimes the beauty of love just comes ringin' through.
New glass in the window, new leaf on the tree,
new distance between us you and me.

chorus:

notes:
use G 320033 or GIII rather than a straight open G.. a straight open G.

@3

This looks formidable, but is actually quite easy to play, and gives
a great sound. Be sure to read the notes before attempting to play.

You and Me: Harvest Moon: Neil Young

drop bass E to D

Intro: see notes
Cviii Dx Cviii Fv Gvii Ciii Dv F Giii D

Cviii Dx Cviii
O pen up your eyes

Fv Gvii Ciii Dv
See how life time f lies

[F](#) [G*](#) [D](#) [G*](#) see notes
Open up and let the light back in

Cviii Dx Cviii
O pen up your heart

Cviii Dx Cviii
Let the lovin' start

[F](#) [Giii](#) [D](#)
Open up and let the light back in

[D](#) Fv Gvii [Bb](#) [F](#) [Am](#) [Gm](#) [C](#)

[D](#) Fv
I was thinkin' of you and me

Gvii [Bb](#)
Making love beneath the tree

[F](#) [Am](#) [Gm](#) [C](#)
And now I wonder could it be

[D](#) Fv
Thinkin' 'bout the times we had

Gvii [Bb](#)
Some were good and some were bad

[F](#) [Am](#) [Gm](#) [C](#)
Guitar fightin' the T.V.

[D](#) [F](#) [FM7](#) [FM7](#) [C](#) [F**](#) [G**](#) [D](#) see notes
I was thinkin' bout you and me-e (x2)

[D](#) [F](#) [FM7](#) [FM7](#) [C](#) [F**](#) [G**](#) [D](#)
I was thinkin' of you and me-e

[D](#) [F](#) [FM7](#) [FM7](#) [C](#) [F**](#) [G**](#) [D](#)
I was thinkin' bout you and me-e

[D](#) Fv Gvii [Bb](#) [F](#) [Am](#) [Gm](#) [C](#)

Lookin' at you just the other night
Dancin' in the evenin' light
True love conquers all

Old man sittin' there
Touch of grey but he don't care
When he hears his children call

I was thinkin' 'bout you and me
I was thinkin' 'bout you and me
I was thinkin' of you and me
I was thinkin' 'bout you and me

Cviii Dx Cviii Fv Gvii Ciii Dv F Giii D

Cviii Dx Cviii
O pen up your eyes

Fv Gvii Ciii Dv
See how life time f lies

[F](#) [G](#) [D](#)
Open up and let the light back in

notes:

Cviii xxa988 (F at eighth fret) a=10, b=11, c=12 etc

Dx xxcbaa (F at tenth fret)

Ciii xx5553 ([A](#) at third fret)

Dv xx7775 ([A](#) at fifth fret)

[F](#) x33211

Giii x33211 ([F](#) at third fret)

[D](#) 000323

Fv x00565 ([D](#) at fifth fret)

Gvii x00787 ([D](#) at seventh fret)

[Bb](#) xx3331 ([A](#) at first fret)

[Am](#) x02210

[Gm](#) x55333 ([Em](#) at third fret)

[C](#) x32010

[FM7](#) x03210 or x33210

intro, verses1 and 2 and last verse:

slide an 'F' shape from 8th to 10th and back;

slide a 'D' shape from 5th to 7th;

slide an 'A' shape from 3rd to 5th

and finally play F Giii and D!)

G*: here, and at the end, neil gets the bass sound by
sliding from 333211 to 555433

'i was thinkin bout you and me': over 'me-e' hammer from F to FM7

([F**](#)) [G**](#) [F**](#) [D](#): slide 333xxx to 555xxx before strumming 333xxx
and a full D 000323

neil also uses Bb of x88766 on some occasions.

when ending a section on a D, eg at the very end of the song, neil hammers
the first string, then the third.

when sliding up through D Fv Gvii, neil hammers the third string, then
the first.

addition/correction by Howard Wright (Hman) <spxhaw@thor.cardiff.ac.uk>

Chords

Low E is tuned down to D.

[B](#) = beat
[H](#) = harmonic
v = strum down
^ = strum up

I don't know the proper name for some of these strange chords, so I'll just tab the different parts.

Part 1 - intro

```
e -----09-09-09---09-09-09----|
B -----10---12-12-12-12-----10-10-10---10-10-10----|
G -----11---11-11-11-11-----11-11-11---11-11-11----|
D -----12---12-12-12-12-----|
A -----|
D --0-----0-----|
   B   B   B   B   B   B   B   B   B
   v   v   ^   v   ^   v   ^   v   ^
   v   v   ^   v   ^   v   ^   v   ^
```

Part 2 - harmonics part

```
e-----h12-----|
B-----h12-----|
G-----h12-----|
D-----h12-----|
A-----h7-----|
```

Part 3

```
   D           DM7 A  Bm7 (with A bass)
e--2--2--2--2--2--x--2---
B--3--3--3--3--2--2--3---
G--2--2--2--2--2--2--2---
D--0--0--0--0--0--2--4---
A-----0--0-----
D----- ]

e-----|-----|-----|
B-----|---2---|-----|   Since the strumming pattern is
G-----|---2---|-----|   the same for this area too, I
D--2---|---2---|-----|   left it out.
A--2---|-----|---5---|
D--2---|-----|---5---|
   Em       A       G (variation)
```

He drags his first few fingers back across the strings on the up strum; so if you have nails, it sounds better.

Strumming pattern is the same for all the chords.

Part 1 - intro X 4

Part 2 - harmonics Come a little bit closer

Part 2 - harmonics Hear what I have to say

Part 3 - X 2

Part 2 - harmonics Just like children sleepin'

Part 2 - harmonics We could dream this night away

Part 3 - X 2

[G](#) But there's a full moon risin'

[G](#) Let's go dancing in the light

Part 1 - intro X 2

[G](#) We know where the music's playin'

G intro (actually starts here)
Let's go out and feel the night

Part 1 - intro X 2

[Em](#) Because I'm still in love with you [A](#)
I want to see you dance again [Em](#)
Because I'm still in love with you [A](#)
stop (and here)
On this harvest moon

and finish up with slow strum of this chord:
([D](#) with add ons)

```
e-----2-----|
B-----3-----|
G-----2-----|
D-----4-----|
A-----5-----|
D-----|
```

notes: correction/addition rcwoods

@5

~From: whc2993@ritvax.isc.rit.edu;

War of Man
by
Neil Young

listen to recording for strumming and rythm.

verse progression:

```
Dm Dm Dm7 Bb C
--1---|-5---|-1---|-1---3-|---
--3---|-6---|-1---|-3---5-|---
--2---|-7---|-2---|-3---5-|---
--0---|-0---|-0---|-----|---
-----|-----|-----|-----|---
-----|-----|-----|-----|---
```

chorus progression:

"No one wins...."

```
Dm Dm Bb Bb C C A
--1-----|-1---|-----|-----|
--3-----|-3---|-3-----|--3/5--5-2--|
--2-----|-2---|-3-----|--3/5--5-2--|
--0-----|-0---|-3-----|--3/5--5-2--|
-----|---|-1-----|--1/3--3-0--|
-----|---|-----|-----|
```

Verse1

[Dm](#) [Dm7](#)
The little creatures run in from the cold, back to the nest just like

[Bb](#) [C](#) [Dm](#) [Dm7](#)
the days of old. There in the safety of a mother's arms the warmth

[Bb](#) [C](#) [Dm](#)
of ages far away from harm again.

Solo riff: ^ means hammer on quickly, the first note is a grace note.

```
-----|
-----|
--0--0^2--0-----0--0^2--|
--0--3-----3--0--3-----|
-----|
-----|
-----|
--0--0^2--0-----0^2--0--|
--0--3-----3--0--3-----|
-----|
-----|
```

Verse 2

Ears ringin' from the battle fire,
the tired warrior aims a little higher.

The black falcon or the little sparrow,
the healing light or the flash of the barrel.

Chorus:

[Dm](#) [Bb](#) [Bb](#) [C](#) [C](#) [A](#)
No one wins, it's a war of man. (repeat like the recording)

Verse 3
Silver mane flying in the wind
down through the planets on the run again.
No one knows where they're running to
but every kind is coming two by two
Out on the delta where the hoofbeats pound
the daddy's runnin ont the frozen ground.
Can't smell the poison as it follows him,
can't smell the gas and machines
its a war of men.

>From: pchuss@megatest.com (William Pat Chuss)
war of man

Tune Guitar: DADGBD (tune 1st and 6th strings down one full step)

INTRO CRDS (play twice)

[C/D](#) | [D](#) | [Dm7](#) | [Bb](#) [C](#)

And now the song:

[C/D](#) | [D](#) | [Dm7](#)
The lit-tle crea-tures run | in from the cold,- | back from the nest,

| [Bb](#) [C](#) | [C/D](#) | [D](#)
just like the | days of old. | There in the safety | of a mother's arms

[Dm7](#) | [Bb](#) [C](#)
The warmth of ages far | away from harm again.

The riff at this point is on the third and second string (G and B), open to third fret, to second string open then second and third frets, then play the D5 to fill it in. If you listen you'll get it. I'm not too good at typing this stuff in (sorry).

Then the next bit goes like this:

[Dm7](#) | | [Bb](#) | [Bb5](#) [C5](#) [A5](#) | [Dm](#) (x4)
No one wins, | it's a war of man. | | |

Now here's my attempt at tabbing the chords. They sound so good because of that DADGBD tuning. Let that Sixth string D wring out. Neil would ;-)

C/D	D	Dm7	Bb	C
0 0 5 5 5 5	0 0 7 7 7 7	0 0 0 5 6 0	x 8 8 7 6 x	x1010 9 8 x
Bb5	C5	A5	Dm	
x 8 8 x x x	x1010 x x x	x 7 7 x x x	0 0 01010 x	(that's 2nd and 3rd strings on 10th ft)

Here's the lyrics just to round things out:

The little creatures run in from the cold
Back to the nest just like the days of old
There in the safety of a mother's arms
The warmth of ages, far away from harm again.

Ears ringin' from the battle fire
The tired warrior aims a little higher
The black falcon or the little sparrow
The healing light or the flash of the barrel

No one wins

It's a war of man
No one wins
It's a war of man

Silver mane flyin' in the wind
Down through the planets on the run again
No one knows where they're runnin' to
But every kind is comin' two by two

Out on the delta where the hoofbeats pound
The daddy's runnin' on the frozen ground
Can't smell the poison as it follows him
Can't see the gas and machines, it's a war of man

No one wins
It's a war of man
No one wins
It's a war of man

The windows open and the little girl dreams
The sky's her playground as she mounts her steed
Across the heavens to the other side
On wings of magic does the little girl ride

The little creatures run in from the cold
Back to the nest just like the days of old
There in the safety of a mother's arms
The warmth of ages, far away from harm again.

No one wins
It's a war of man
No one wins
It's a war of man
No one wins

@6
From zito@elec.mid.gmeds.com Thu Jun 2 21:09:24 1994

One of These Days By Neil Young

Intro: [/A](#) [/F#m](#) [/D](#) [/D](#)
[/A](#) [/F#m](#) [/D](#) [/D](#)

[/A](#) [/F#m](#) [/D](#) [/D](#)
One of these days I'm going to sit down and write a long letter
[/A](#) [/F#m](#) [/D](#) [/D](#)
to all the good friends I've known.
[/A](#) [/F#m](#) [/D](#) [/D](#)
And I'm goin' to try to thank them all for the good times together
[/A](#) [/F#m](#) [/D](#) [/D](#)
though so apart we've grown.

Chorus:
[/A](#) [/F#m](#) [/Em](#) [/](#)
One of these days I'm going to sit down and write a long letter
[/A](#) [/F#m](#) [/D](#) [/](#)
to all the good friends I've known.
[/A](#) [/F#m](#) [/A](#) [/F#m](#) [/A](#) [/F#m](#)
One of these days, One of these days, One of these days
[/D](#) [/E](#)
And it won't be long It won't be long.

[/A](#) [/F#m](#) [/D](#) [/D](#)
[/A](#) [/F#m](#) [/D](#) [/D](#)

And I'm goin' to thank that old country fiddler
And all those ruff boys who play that rock and roll
I never tried to burn any bridges
Though I know I let some good things go.

repeat Chorus and Intro

>From down in L. A., all the way to Nashville
New York City, to my Canadian prairie home.
My friends are scattered like leafs from an old maple
Some are weak some are strong.

repeat Chorus

[/A](#) [/F#m](#) [/A](#) [/F#m](#) [/A](#) [/F#m](#)
One of these days, One of these days, One of these days

/D /E /A
And it won't be long It won't be long.

Date: Tue, 07 Nov 1995 18:10:53 -0800
correctionFrom: mtn-cw@whistler.net (MTN Creative Works)

rcwoods@alf2.tcd.ie
zito@elec.mids.gmeds.com

A correction to your posting of Niel Young's "One of These Days"

Chorus:(wrong /as posted)
/A /F#m /Em /
One of these days I'm going to sit down and write a long letter
/A /F#m /D /
to all the good friends I've known.
/A /F#m /A /F#m /A /F#m
One of these days, One of these days, One of these days
 /D /E
And it won't be long It won't be long.

Chorus:(right)
/A / /Em /
One of these days I'm going to sit down and write a long letter
/D / /Bm /
to all the good friends I've known.
/A /F#m /A /F#m /A /F#m
One of these days, One of these days, One of these days
 /D /E
And it won't be long It won't be long.

Also, instad of playing the very plain F#m throughout the song, use instead
F#mb5maj7
This is also referred to as a half-diminished (F#-1/2dim)

F#mb5maj7 play all 6 strings
e|-----|-----|-----|-----|
b|-----|-----|-----|-----|
g|-----|--1--|-----|-----|
d|-----|-----|-----|--4--|
a|-----|-----|-----|--3--|
E|-----|--T--|-----|-----|

Peace, Love, Skiing, Climbing & Guitar-Picking
Mitch Thornton
mtn-cw@whistler.net or mrthornton@intrawest.com

@7
lyrics: from the c-d sleeve
music: audio
corrections: invited
rcwoods@alf2.tcd.ie

Such a Woman : Neil Young : Harvest Moon

[Bb] [Dm] [xx1331] [Bb/D] [F] [Bb]
[Bb]You are such a [Dm]woman to [1331]me,
and [Bb/D]I [F]love [Bb]you
[Bb]Our love, will [Dm]live [1331]
until the [Bb/D]end [F]of [Bb]time
[F]No one else, [Bb]can [D#]kill [Bb]me [Gm]like you [F]do
[F]No one else, [Bb]can [D#]fill [Bb]me [Gm]like you [F]do
and [Bb]no - one [Gm]else, can [D#]feel [F]our [Bb]pain

[Bb]Love is a [Dm]healer, [1331] and [Bb/D]I [F]love [Bb]you.

[C] [Em] [3553] [C] [G] [C]
[G]No one else [C]can [F]fill [C]me [Am]like you [G]do
[G]No one else [C]can [F]fill [C]me [Am]like you [G]do

And [C]I [Am] [F]love [G] [C]you.

[Bb]You are such a [Dm]woman, to [1331]me. [Bb/D] [F] [Bb]

playing sequence:
Part I x3 (Intro, v1 v2)
Part II x2 (No one else...)
Part III (...feel our pain.)
Part I (Love is a a healer...)
Part IV (harmonica solo at C)
Part V (No one else...)
Part VI (move back to Bb)
Part I (You are...)

Part I x3
Bb
E -----
B -----3-----3-----3-----3-----
G ---3---3---3---3---3---3---3---3---2- <-- i do this, but it's
D ----- not actually played
A -1-----1-----1-----1-----
E -----
Intro, first and second verses
1. You are such a
2. Our love will

Dm

-----3-----3-----3-----3-----
---2---2---2---2---2---2---2---2---3- <--- and here
-0-----0-----0-----0-----

wom- an to
live

-----3-----3-----3-----3-----
---3---3---3---3---3---3---3---3---
-1-----1-----1-----1-----

me and
until the

F Bb

-3--3--3--3--1--1--1--1-----3-----3-----3-----3----- ||
-3--3--3--3--2--2--2--2---3---3---3---3---3---3---3---3---3--- ||
-0--0--0--0--3--3--3--3----- ||
-----1-----1-----1-----1----- ||
----- ||
I love you
end of time

Part II x2
F D# Gm F

-3--3--3--3--1-----1----- ||
-1--1--1---3--4--3--3---1----- ||
-2--2--2---3--3--3--3--0--2---F chord----- ||
-3--3--3---0--5--3--5--0--3-- 2measures----- ||
----- ||
1.no one can me you
else fill like do
2.no one else can kill me like you do and

Part III
Bb Gm D# F
-1-----3-----3-----1-----
-3-----3-----4-----1-----
-3---Bb chord---3---Gm---3---D#---2---F-----
-3---2 measures-----5--2 measures---5---1 measure-3---1 measure-
(1)----- (5)----- (6)-----3-----
(1)----- (3)-----
no no one else feel our

Bb

```
-----
-----3-----3-----3-----3-----
---3---3---3---3---3---3---3---3---
-----
-1-----1-----1-----1-----
-----
pain
```

Part I
Love is a healer, and I love you.

Part IV
(Part I) C

```
-----
-----3-----5-----5-----5-----5-----
---3---3slide5--5---5---5---5---5---5---4--
-----
-1-----3-----3-----3-----3-----
-----
<harmonica solo.....
again, the slide is not in the music. sorry :-)
```

```
-----
-----5-----5-----5-----5-----
---4---4---4---4---4---4---4---4---
-2-----2-----2-----2-----
-----

-----
-----5-----5-----5-----5-----
---5---5---5---5---5---5---5---5---
-3-----3-----3-----3-----
-----
```

Part IV less-stretchy way :-)
[begin...

C

```
-----0-----0-----0-----0-----
---1---1---1---1---1---1---1---1---
-----
-3-----3-----3-----3-----
-----
```

Em

```
-----0-----0-----0-----0-----
---0---0---0---0---0---0---0---0---1---
-----
-2-----2-----2-----2-----
-----

-----0-----0-----0-----0-----
---1---1---1---1---1---1---1---1---
-----
-3-----3-----3-----3-----
-----
...end]
```

C G C

```
-0--0--0--0--0-----0-----0-----0-----0-----
-1--1--1--1--3--3--3--3---1---1---1---1---1---1---1---1---
-0--0--0--0--0--0--0--0--0-----
-2--2--2--2--0--0--0--0-----
-----3-----3-----3-----3-----
-----
...end harmonica solo.>
```

Part V

G C F C Am G

```
-----0--1--0-----3----- ||
-3--3--3---1--1--1--1---3----- ||
-0--0--0---0--2--0--2--0---G chord--. ||
-0--0--0---2--3--2--(2)--2--0--2 measures--. ||
-----2----- ||
-----3----- ||
No oneelse canfilme likyoudo
```

No oneelse cankilme likyoudo And

C	Am	F	Giii
-3-----	0-----	1-----	3-----
-1-----	1-----	1-----	3-----
-0--2 measures-----	2---2 measures-----	2---1 measure---	4---1 measure--
-2-----	2-----	3-----	5-----
-3-----	0-----	3-----	5-----
-3-----	0-----	1-----	3-----
I		love	

Part VI

-----3-----3-----3-----
-----5-----5-----5-----5-----5-----5-----5-----
-----5-----3-----5-----5-----
-3-----3-----

you

[or alternatively...

C

---1-3-1---1-3-----1---1---1-3-1-
-----0-----0-----
-----3-----3-----
-3-----3-----

you ...]

Part I

Bb

-----3-----3-----3-----3-----
---3---3---3---3---3---3---3---3---3---

-1-----1-----1-----1-----

You are such a

-----3-----3-----3-----3-----
---2---2---2---2---2---2---2---2---2---
-0-----0-----0-----0-----

wom- an to

-----3-----3-----3-----3-----
---3---3---3---3---3---3---3---3---3---
-1-----1-----1-----1-----

me

F

Bb

-3--3--3--3--1--1--1--1-----3-----3-----3---
-3--3--3--3--2--2--2--2---3---3---3---3---3---3---
-0--0--0--0--3--3--3--3-----
-----1-----1-----1-----

notes:
where it says (eg) 'F chord 2 measures' you can do a number of things-
usually on the piano, a chord is struck and held, so you may want
to do this. alternatively, play the chord arpeggio, or pinch it
in time with beat. whatever.... you decide :-)
cal woods - rcwoods@unix1.tce.ie

@8
Old King

@9

~From: zito@elec.mid.gmeds.com (James Zito)

Dreamin Man

Neil Young

Intro:

[/G](#) [/Em](#) [/C](#) [/C](#) /
[/G](#) [/Em](#) [/C](#) [/C](#) /

[/G](#) [/Em](#) [/C](#) [/C](#) /
I'm a dreamin' man, Yes that's my problem
[/G](#) [/Em](#) [/C](#) [/C](#) /
I can't tell when I'm not being real.
[/G](#) [/Em](#) [/C](#) [/C](#) /
In the meadow dusk, I park my Aerostar
[/G](#) [/Em](#) [/C](#) [/C](#) /
With a loaded gun and sweet dreams of you.

chorus:

[/G](#)
I'll always be a dreamin man
[/Em](#)
I don't have to understand
[/C](#) [/D](#) /
I know it's alright

Repeat this instumental twice after each chorus:

Chord :[G](#) [G](#)
Notes : [B](#) [C](#) [D](#) [C](#) [B](#) [A](#) [B](#) [C](#) [B](#) [A](#)

Beat :1 an 2 an 3 an 4 an 1 an 2 an 3 an 4 an 1 an 2 an 3 an 4

Chord :[C](#) [D](#) [C](#) [D](#) [C](#) [D](#)

I see your curves and I feel your vibrations
You dress in black and white, your lost in the mall
I watch you disappear past "Club Med Vacations"
Another sleepless night a sun that won't fall

chorus

Now the night is gone, a new day is dawning.
And our homeless dreams go back to the street.
Another time or place, another civilization
would really make this life feel so complete

chorus

[/G](#) [/Em](#) [/C](#) [/C](#) [/G](#) [/Em](#) [/C](#) [/C](#)
Dreamin Man (he's got a problem) Dreamin Man
[/G](#) [/Em](#) [/C](#) [/C](#) [/G](#) [/Em](#) [/C](#) [/C](#)
Dreamin Man (he's got a problem) Dreamin Man

~From: rcwoods@alf2.tcd.ie
try changing some of the Em to Em7, and C to C9 x32030

~From: jdlscpash@aol.com (JDLSCPash)
~Subject: Re: CRDS: DREAMIN MAN - NEIL YOUNG

it is tune down to D
the crds are
[G/](#) [Em7/](#) CaddD/[Csus2](#)
[G/F](#)(as below)/[C](#) add [D/C](#) sus 2

---0---
---1---
---0---
---3---
---3---
---3---

@10
Natural Beauty - Neil Young
from the book _Harvest Moon_
typed by Steve Vetter

Important - tune both "E" strings to "D" or else it'll sound terrible

Chords:	Em7	222000	022030
	Cmaj9	x32000	x32030
	D	000230	000232
	C (addD)	x32010	x32030
	G	550000	350000

[Dsus4](#) x54030 x5403x x00233
DaddE xx0232 xx0230

Intro: 4x

[Em7](#) [Cmaj9](#)
[D](#) [C\(add9\)](#)

[Em7](#) [Cmaj9](#)

On the roller coaster ride

[D](#) CaddD

that my emotions have to take me on

[Em7](#) [Cmaj9](#) [D](#) CaddD

I heard a newborn baby cry through the night

[Em7](#) [Cmaj9](#)

I heard a perfect echo die

[D](#) CaddD

Into an anonymous wall of digital sound

[Em7](#) [Cmaj9](#) [D](#) CaddD

Somewhere deep inside of my soul

[G](#) CaddD [Dsus4](#) [G](#)
A natural beauty should be preserved like a monument

CaddD [Dsus4](#)
to na ----- ture

[G](#) CaddD

Don't judge yourself to harsh my love

[Dsus4](#) [G](#)

or someday you might find your soul

CaddD [Dsus4](#)

endan ----- gered

[G](#) CaddD [Dsus4](#) [G](#)
A natural beauty should be preserved like a monument

CaddD [Dsus4](#)
to na ----- ture

3x

[Em7](#) [Cmaj9](#)
[D](#) [C\(add9\)](#)

[Em7](#) [Cmaj9](#)

Amazon

[D](#) [C](#)

You had so much and now so much is gone

[Em7](#) [Cmaj9](#) [D](#) CaddD

What are you gonna do with your life?

[Em7](#) [Cmaj9](#)

What a lucky man

[D](#) CaddD

to see the earth before it touched his hand

[Em7](#) [Cmaj9](#) DaddE CaddD

What an angry fool to condemn

[Em7](#) [Cmaj9](#)

One more night to go

[D](#) CaddD

One more sleep upon your burning banks

[Em7](#) [Cmaj9](#) [D](#) CaddD

A greedy man never knows what he's done

[G](#) CaddD [Dsus4](#) [G](#)
A natural beauty should be preserved like a monument

CaddD [Dsus4](#)
to na ----- ture

[G](#) CaddD

Don't sell yourself to short my love

[Dsus4](#) [G](#)

or someday you might find your soul

CaddD [Dsus4](#)

endan ----- gered

[G](#) CaddD [Dsus4](#) [G](#)
A natural beauty should be preserved like a monument

CaddD [Dsus4](#)
to na ----- ture

[Em7](#) [Cmaj9](#)

Went to the rodeo today

[D](#) CaddD

I saw the cowgirls lined up on the fence

[Em7](#) [Cmaj9](#) DaddE CaddD

A brand new Chevrolet A brand new pair of seamless pants

[Em7](#) [Cmaj9](#)

We watched the moment of defeat

$$\begin{array}{c|c} e & -3 \\ \hline B & -0 \\ \hline G & -0 \end{array}$$


```
D|-----0-----|
A|--3--2--0--2-----|
E|-----3-----|
```

```
[Harmonica Solo]
| Em C | D G |
| Em C | D G |
| Em C | D G |
| Em7 | D Em |
```

```
[Verse 2]
Em C D G
I've been to Hollywood, I've been to Redwood
Em C D G
I've crossed the ocean for a heart of gold
Em C D G
I've been in my mind, it's such a fine line

Em G
That keeps me searching for a heart of gold
C G
And I'm getting old
Em G
That keeps me searching for a heart of gold
C G
And I'm getting old
```

```
[Harmonica Solo]
| Em C | D G |
| Em C | D G |
| Em C | D G |
```

```
[Outro]
Em D Em
Keep me searching for a heart of gold
Em D Em
You keep me searching and I'm growin' old
Em D Em
Keep me searching for a heart of gold
Em G C G
I've been a miner for a heart of gold ahhhhh
```

| h Hammer-on

[Back to top of Heart Of Gold - Neil Young](#)

Here Comes The Sun - [The Beatles](#) (Chords)

[Chords version 9 from asdsoupsda \(rated 4.868210 / 927 votes\)](#)

Capo: 7
Difficulty: intermediate
Tuning: Standard

Main Pattern: 129 bpm, triplet:0, denominator:8, 8 measures

```
↓ ↓ ↑ ↓ ↑ ↓ ↑
1 & 2 & 3 & 4 &
┌ ┌ ┌ ┌
```

- [A7](#): x02020
- [C](#): x32010
- [D](#): xx0232
- [E7](#): 020100
- [F](#): 133211
- [G](#): 320003
- [G/B](#): x20003

Here Comes The Sun - The Beatles
Tabbed by Daloonik daloonik@gmail.com
Capo 7th fret

```
D G A7
e|---2---0--2---2--0-----0-----0-----|
B|---3--3-----3-----3--0--3--(0)--3--0--2--0--2--3--(2)---|
G|---2-----0-----0-----0-----0-----|
D|---0-----0-----2-----0-----0-----|
A|-----0-----0-----0-----0-----|
E|-----3-----0-----0-----0-----|
```

D G A7
e|-----2-----0--2-----2--0-----2--0-----|
B|---3---3-----3-----3--0-----3---2--|
G|---2-----0-----0-----0-----|
D|---0-----0-----2-----|
A|-----0-----|
E|-----3-----|

D G E7 D
e|-----2--0--2-----2-----0--2-----2--0--2-----2--0-----|
B|---3-----3-----3-----0-----3---3-----3---|
G|---2-----0-----1---2-----|
D|---0-----0-----2---0-----|
A|-----2-----|
E|-----3-----0-----|

D G E7 D
Here comes the sun, here comes the sun And I say it's all right

e|-----0-----0-----0-----0-----|
B|-----3-----3-----3-----3---3--2--0-----|
G|---2--4-----2-----0-----2-----2---|
D|-----|
A|-----|
E|-----|

D G A7
Little darling, it's been a long cold lonely winter

D G A7
Little darling, it feels like years since it's been here

D G E7 D
Here comes the sun, here comes the sun And I say it's all right

e|-----0-----0-----0-----0-----|
B|-----3-----3-----3-----3---3--2--0-----|
G|---2--4-----2-----0-----2-----2---|
D|-----|
A|-----|
E|-----|

e|-----2-----0--2-----0---|
B|---3---3-----0--2--0--2--3--(2)--|
G|---2-----0-----|
D|---0-----2-----|
A|-----0-----|
E|-----|

D G A7
Little darling, the smiles returning to the faces

D G A7
Little darling, it feels like years since it's been here

D G E7 D
Here comes the sun, here comes the sun And I say it's all right

e|-----0-----0-----0-----0-----2---0--2-----|
B|-----3---3-----3---3---3--2--0-----3---3-----2-2-|
G|---2--4-----2-----0-----2-----2-----0-0-|
D|-----0-----2-2-|
A|-----0-0-|
E|-----|

F C G/B G D A7
e|-----|
B|-----1-----2--2-|
G|-----2-----0-----0-----0--0-|
D|-----2--3-----2-----0-----0--2--2-|
A|---0--4-----3-----2-----2-----0--0-|
E|-----3-----|

F C G/B G D | A7 (x5)
Sun, sun, sun, here it comes

A7
e|-----0-----0---3---5--5--|
B|---2--0--2--3--2--3--(2)--3--(2)-----|
G|---0-----|
D|---2-----|
A|---0-----|
E|-----|

D G A7
Little darling, I feel that ice is slowly melting

D G A7

Little darling, it seems like years since it's been clear
D G E7 D
Here comes the sun, here comes the sun And I say it's all right

e|-----0-----0-----0-----0-----|
B|-----3-----3-----3-----3-----3--2--0-----|
G|--2--4-----2-----0-----2-----2-----|
D|-----|
A|-----|
E|-----|

D G E7
Here comes the sun, here comes the sun
D
it's all right

e|-----0-----0-----0-----0-----|
B|-----3-----3-----3-----3-----3--2--0-----|
G|--2--4-----2-----0-----2-----2-----|
D|-----|
A|-----|
E|-----|

D
It's all right.

e|-----0-----0-----0-----0-----|
B|-----3-----3-----3-----3-----3--2--0-----|
G|--2--4-----2-----0-----2-----2-----|
D|-----|
A|-----|
E|-----|

F C G/B G D
e|-----2-----|
B|-----1-----3-----|
G|-----2-----0-----2-----|
D|--3-----2-----0-----0-----|
A|-----3-----2-----2-----|
E|-----3-----|

| (n) Ghost note

[Back to top of Here Comes The Sun - The Beatles](#)

Here Comes The Sun - [The Beatles](#) (Tab)

[Tab version 3 from Unregistered \(rated 4.852770 / 2188 votes\)](#)
Capo: 7
Tonality: D
Difficulty: intermediate
Tuning: Standard

[Intro]

D G A7
e|--2---0-2---2-0-----0-----|
B|--3-3-----3-----3-0-3--(0)--3-0-2-0-2-3--(2)---|
G|--2-----0-----0-----|
D|--0-----0-----2-----|
A|-----2-----0-----|
E|-----3-----|

D G A7
e|--2---0-2---2-0-----2-0-----|
B|--3---3-----3-----3-0-----3---2---|
G|--2-----0-----0-----|
D|--0-----0-----2---|
A|-----2-----0---|
E|-----3-----|

[Verse 1]

D G E7
e|--2--0-2---2---0-2---2-----|
B|--3-----3-----0-----3---|
G|--2-----0-----1---|

D|---0-----0-----0--|
A|-----2-----2--|
E|-----3-----0--|
Here comes the sun Here comes the sun

D
e|-----2--0----|
B|---3-----3--|
G|---2-----|
D|---0-----|
A|-----|
E|-----|
It's all right

[Fill]

e|-----0-----0-----0-----0-----|
B|-----3-----3-----3-----3-----3--2--0-----|
G|--2/4-----2-----0-----2-----2-----2--|
D|-----|
A|-----|
E|-----|

D A7
e|-----2-----0--2-----0---|
B|---3---3-----0--2--0--2--3--(2)--|
G|---2-----0-----|
D|---0-----2-----|
A|-----0-----|
E|-----|

[Verse 2]

D G A7
e|--2---0--2---2--0-----0-----0---|
B|---3--3-----3-----3--0--3--(0)--3--0--2--0--2--3--(2)--|
G|---2-----0-----0-----|
D|---0-----0-----2-----|
A|-----2-----0-----|
E|-----3-----|
Little darling It's been a long cold lonely winter

D G A7
e|---2--2---0--2---2--0-----2--0-----|
B|---3---3-----3-----3--0-----3--2--|
G|---2-----0-----0---|
D|---0-----0-----2---|
A|-----2-----0---|
E|-----3-----|
Little darling It's seems like years since it's been here

D G E7
e|-----2--0--2---2---0--2---2--0--2-----|
B|---3-----3---3-----0-----3--|
G|---2-----0-----1--|
D|---0-----0-----0---|
A|-----2-----2---|
E|-----3-----0---|
Here comes the sun Here comes the sun

D
e|-----2--0----|
B|---3-----3--|
G|---2-----|
D|---0-----|
A|-----|
E|-----|
It's all right

e|-----0-----0-----0-----0-----|
B|-----3-----3-----3-----3-----3--2--0-----|
G|--2/4-----2-----0-----2-----2-----2--|
D|-----|
A|-----|
E|-----|

e|-----2-----0--2-----0---|
B|---3---3-----0--2--0--2--3--(2)--|
G|---2-----0-----|
D|---0-----2-----|
A|-----0-----|

E|-----|
D A7

[Verse 3]

D G A7
e|---2---0--2---2--0-----0-----|
B|---3--3-----3-----3--0--3--(0)--3--0--2--0--2--3--(2)---|
G|---2-----0-----0-----|
D|---0-----0-----2-----|
A|-----2-----0-----|
E|-----3-----|
Little darling The smiles returning to the faces

D G A7
e|---2--2---0--2---2--0-----2--0-----|
B|---3---3-----3-----3--0-----3--2--|
G|---2-----0-----0-----|
D|---0-----0-----2--|
A|-----2-----0--|
E|-----3-----|
Little darling It seems like years since it's been here

D G E7
e|-----2--0--2---2---0--2---2--0--2-----|
B|---3-----3-----3-----0-----3--|
G|---2-----0-----1--|
D|---0-----0-----0--|
A|-----2-----2--|
E|-----3-----0--|
Here comes the sun Here comes the sun

D
e|-----2--0---|
B|---3-----3--|
G|---2-----|
D|---0-----|
A|-----|
E|-----|
It's all right

[Bridge]

e|-----2-----|
B|-----1-----3--2--|
G|-----2-----0-----0-----2--0--| (x6)
D|-----2--3-----2-----0-----0--2--|
A|--0-4-----3-----2-----2-----0--|
E|-----3-----|

e|-----0-----0--3--5--5--|
B|-2--0--2--3--2--3--(2)--3--(2)-----|
G|-0-----|
D|-2-----|
A|-0-----|
E|-----|

[Verse 4]

D G A7
e|---2---0--2---2--0-----0-----0-----|
B|---3--3-----3-----3--0--3--(0)--3--0--2--0--2--3--(2)---|
G|---2-----0-----0-----|
D|---0-----0-----2-----|
A|-----2-----0-----|
E|-----3-----|
Little darling I feel that ice is slowly melting

D G A7
e|---2--2---0--2---2--0-----2--0-----|
B|---3---3-----3-----3--0-----3--2--|
G|---2-----0-----0-----|
D|---0-----0-----2--|
A|-----2-----0--|
E|-----3-----|
Little darling It seems like years since it's been clear

D G E7
e|-----2--0--2---2---0--2---2--0--2-----|
B|---3-----3-----3-----0-----3--|

```
G|---2-----0-----1--|
D|---0-----0-----0--|
A|---2-----2-----|
E|---3-----0-----|
      Here comes the sun      Here comes the sun

      D
e|-----2--0----|
B|---3-----3--|
G|---2-----|
D|---0-----|
A|-----|
E|-----|
      It's all right
```

```
[Fill]

e|-----0-----0-----0-----0-----|
B|-----3-----3-----3-----3-----3--2--0----|
G|--2/4-----2-----0-----2-----2-----2--|
D|-----|
A|-----|
E|-----|

      D              G              E7
e|-----2--0--2-----2-----0--2-----2--0--2-----|
B|---3-----3-----3-----0-----3--|
G|---2-----0-----1--|
D|---0-----0-----0--|
A|-----2-----2--|
E|-----3-----0--|
      Here comes the sun      Here comes the sun
```

```
      D
e|-----2--0----|
B|---3-----3--|
G|---2-----|
D|---0-----|
A|-----|
E|-----|
      It's all right
```

```
[Coda]

e|-----0-----0-----0-----0-|-----|----2-0-----|
B|---3-----3-----3-----3--|3p2-0--|---3-----3-----|
G|2/4-----2-----0-----2-----|-----2-|---2-----2-/|
D|-----|-----|0-----|
A|-----|-----|-----|
E|-----|-----|-----|
      1 & 2 & 3 & 4 & 5 & 6 & 1 & 2 & 1 & 2 & 3 & 4 &

e|---0-----0-----0-----0-|-----|-----2-|
B|--3-----3-----3-----3--|3p2-0--|---1-----3-|
G|4-----2-----0-----2-----|-----2-|--2-----0-----2-|
D|-----|-----|3-----2-----0-----0-|
A|-----|-----|---3-----2-----2--|
E|-----|-----|-----3-----|
      1 & 2 & 3 & 4 & 5 & 6 & 1 & 2 &
```

| (n) Ghost note
| / Slide up
| p Pull-off

[Back to top of Here Comes The Sun - The Beatles](#)

Here There And Everywhere - [The Beatles](#) (Chords)

[Chords version 1 from Unregistered \(rated 4.890120 / 1431 votes\)](#)

Difficulty: Unknown
Tuning: Standard

All: 82 bpm, triplet:0, denominator:8, 8 measures

> >

↓ ↑ ↓ ↑ ↓ ↑ ↓ ↑
1 & 2 & 3 & 4 &

□ □ □ □

[Am](#): x02210
[Am7](#): x02010
[B7](#): x21202
[Bb](#): x13331
[Bm](#): x24432
[C](#): x32010
[Cm](#): x35543
[D7](#): xx0212
[Em](#): 022000
[F](#): 133211
[F#m7](#): 202220
[G](#): 320003
[Gm](#): 355333

The Beatles - Here There and Everywhere
Written by: Lennon/McCartney
Released on "Revolver" (1966)

SPECIAL CHORDS

[Am7](#) x-0-2-2-1-3
[F#m7](#) 2-x-2-2-1(0) = actually [F#m7](#)(b5)

Guitar line in the second part of the Middle 8:

[Gm](#) [Cm](#) [D7](#) [[G](#)]
1 + 2 + 3 + 4 + 1 + 2 + 3 + 4 +
e|-----|----3-----|
B|--3-4-5-6-5-4-3-|4-6---4-1-1-3-4-|3
G|--3-----|5-----2-----|4
D|-----|5-----0-----|5
A|5-----|3-----|
E|3-----|-----|

or (just the line without chords)

[Gm](#) [Cm](#) [D7](#) [[G](#)]
1 + 2 + 3 + 4 + 1 + 2 + 3 + 4 +
e|-----|-----|
B|-----|----8-----|
G|--7-8-9-109-8-7-|8-10--8----7-8-|7
D|-----|-----1010----|
A|-----|-----|
E|-----|-----|

[Intro]

[G](#) [Bm](#)
To lead a better life,
[Bb](#) [Am7](#) [D7](#)
I need my love to be here

[Verse]

[G](#) [Am](#) [Bm](#) [C](#) [G](#) [Am](#)
Here, making each day of the year
[Bm](#) [C](#) [F#m7](#) [B7](#)
Changing my life with a wave of her hand,
[F#m7](#) [B7](#) [Em](#) [Am](#) [Am7](#) [D7](#)
Nobody can deny that there's something there

[Verse]

[G](#) [Am](#) [Bm](#) [C](#) [G](#) [Am](#)
There, running my hands through her hair
[Bm](#) [C](#) [F#m7](#) [B7](#)
Both of us thinking how good it can be
[F#m7](#) [B7](#) [Em](#) [Am](#) [Am7](#) [D7](#)
Someone is speaking, but she doesn't know he's there

[Middle 8]

[F](#) [Bb](#) [Gm](#)
I want her everywhere
[Cm](#) [D7](#) [Gm](#)
And if she's beside me I know I need never care
[Cm](#) [D7](#)
But to love her is to need her

[Verse]

[G](#) [Am](#) [Bm](#) [C](#) [G](#) [Am](#)
 everywhere knowing that love is to share,
[Bm](#) [C](#) [F#m7](#) [B7](#)
 Each one believing that love never dies
[F#m7](#) [B7](#) [Em](#) [Am](#) [Am7](#) [D7](#)
 Watching her eyes, and hoping I'm always there

[Middle 8]
[F](#) [Bb](#) [Gm](#)
 I want her everywhere
[Cm](#) [D7](#) [Gm](#)
 And if she's beside me I know I need never care
[Cm](#) [D7](#)
 But to love her is to need her

[Verse]
[G](#) [Am](#) [Bm](#) [C](#) [G](#) [Am](#)
 everywhere knowing that love is to share,
[Bm](#) [C](#) [F#m7](#) [B7](#)
 Each one believing that love never dies
[F#m7](#) [B7](#) [Em](#) [Am](#) [Am7](#) [D7](#)
 Watching her eyes, and hoping I'm always there

[Coda]
[G](#) [Am](#) [Bm](#) [C](#)
 I will be there, and everywhere
[G](#) [Am](#) [Bm](#) [C](#) [G](#)
 Here, there, and everywhere

[Back to top of Here There And Everywhere - The Beatles](#)

Hey Jude - [The Beatles](#) (Chords)

[Chords version 6 from Pencom \(rated 4.883970 / 3795 votes\)](#)

Capo: 3
 Tonality: D
 Difficulty: intermediate
 Tuning: Standard

[A](#): x02220
[A7](#): x02020
[Bb](#): x13331
[Bm](#): x24432
[C](#): x32010
[C7](#): x32310
[D](#): xx0232
[D7](#): xx0212
[Dm](#): xx0231
[Eb](#): xx1343
[Em](#): 022000
[F](#): 133211
[F7](#): 131211
[G](#): 320003
[G7](#): 320001
[Gm](#): 355333

Hey Jude chords
 The Beatles 1968 *

Capo III

[Verse]

[D](#) [A](#) [A7](#) [D](#)
 Hey Jude, don't make it bad, take a sad song and make it better
[G](#) [D](#) [A](#) [A7](#) [D](#)
 Remember to let her into your heart, then you can start to make it better

[D](#) [A](#) [A7](#) [D](#)
 Hey Jude, don't be afraid, you were made to go out and get her
[G](#) [D](#) [A](#) [A7](#) [D](#)
 The minute you let her under your skin, then you begin to make it better

[Chorus]

[D7](#) [G](#) [Bm](#) [Em](#) [G](#) [A7](#) [D](#)
 And anytime you feel the pain, hey Jude, refrain, don't carry the world upon your shoulders
[D7](#) [G](#) [Bm](#) [Em](#) [G](#) [A7](#) [D](#)
 For well you know that it's a fool who plays it cool by making his world a little colder

[Interlude]

[D](#) [D7](#) [A7](#)

Da da da da da da da

[Verse]

[D](#) [A](#) [A7](#) [D](#)
Hey Jude, don't let me down, you have found her, now go and get her
[G](#) [D](#) [A](#) [A7](#) [D](#)
Remember to let her into your heart, then you can start to make it better

[Chorus]

[D7](#) [G](#) [Bm](#) [Em](#) [G](#) [A7](#) [D](#)
So let it out and let it in, hey Jude, begin, you're waiting for someone to perform with
[D7](#) [G](#) [Bm](#) [Em](#) [G](#) [A7](#) [D](#)
And don't you know that it's just you, hey Jude, you'll do, the movement you need is on your shoulders

[Interlude]

[D](#) [D7](#) [A7](#)

Da da da da da da da

[Verse]

[D](#) [A](#) [A7](#) [D](#)
Hey Jude, don't make it bad, take a sad song and make it better
[G](#) [D](#) [A](#) [A7](#) [D](#)
Remember to let her under your skin, then you begin to make it better

[Outro]

[D](#) [C](#) [G](#) [D](#)
Na na na na na na na na, hey Jude
[D](#) [C](#) [G](#) [D](#)
Na na na na na na na na, hey Jude
[D](#) [C](#) [G](#) [D](#)
Na na na na na na na na, hey Jude
[D](#) [C](#) [G](#) [D](#)
Na na na na na na na na, hey Jude
[D](#) [C](#) [G](#) [D](#)
Na na na na na na na na, hey Jude
[D](#) [C](#) [G](#) [D](#)
Na na na na na na na na, hey Jude
[D](#) [C](#) [G](#) [D](#)
Na na na na na na na na, hey Jude
[D](#) [C](#) [G](#) [D](#)
Na na na na na na na na, hey Jude
[D](#) [C](#) [G](#) [D](#)
Na na na na na na na na, hey Jude

* Alternates:

Capo V

[D](#) = [C](#)
[A](#) = [G](#)
[A7](#) = [G7](#)
[D7](#) = [C7](#)
[G](#) = [F](#)
[Em](#) = [Dm](#)
[C](#) = [Bb](#)

open

[D](#) = [F](#)
[A](#) = [C](#)
[A7](#) = [C7](#)
[D7](#) = [F7](#)
[G](#) = [Bb](#)
[Em](#) = [Gm](#)
[C](#) = [Eb](#)

Set8

<http://sites.google.com/site/guitarmusicchordsandlyrics/>

[Back to top of Hey Jude - The Beatles](#)

Hotel California - [Eagles](#) (Chords)

[Chords version 1 from EmeraldEyzs \(rated 4.833200 / 10555 votes\)](#)

Capo: 2
Tonality: Bm
Difficulty: novice
Tuning: Standard

Verse: 73 bpm, triplet:0, denominator:16, 32 measures

[illegible]

Chorus: 73 bpm, triplet:0, denominator:16, 16 measures

↓ ↑ ↑ ↓ ↓ ↑ ↓ ↓ ↑
1 & 2 & 3 & 4 &
⏟ ⏟ ⏟ ⏟ ⏟ ⏟ ⏟ ⏟

Am: x02210

C: x32010

D: xx0232

Dm: xx0231

E: 022100

E7: 020100

F: 133211

G: 320003

Tabbed by: Emrldeyzs

CAPO 2

[Verse]

Am E7
On a dark desert highway, cool wind in my hair

G Warm smell of colitas rising up through the air D

F Up ahead in the distance, C I saw a shimmering light

Dm My head grew heavy and my sight grew dim

E
I had to stop for the night

Am E7

There she stood in the doorway; I heard the mission bell

G And I was thinking to myself

D
This could be heaven or this could be hell

E Then she lit up a candle, and she showed me the way C

Dm There were voices down the corridor,

E
I thought I heard them say...

[Chorus]

F C
Welcome to the Hotel California.

E7 Am

Such a lovely place, (such a lovely place), such a lovely face

F C
Plenty of room at the Hotel California

Dm E
Any time of year, (any time of year) You can find it here

[Verse]

Am E7
Her mind is Tiffany-twisted, She got the Mercedes bends

G She got a lot of pretty pretty boys D she calls friends

E How they danced in the courtyard, C sweet summer sweat

Dm E
Some dance to remember, some dance to forget

Am E7

So I called up the captain; Please bring me my wine (he said)

G We haven't had that spirit here since 1969 D

E and still those voices are calling from C far away

Dm
Wake you up in the middle of the night

E Just to hear them say...

[Chorus]

[F](#) Welcome to the Hotel California. [C](#)

[E7](#) Such a lovely place, (such a lovely place), such a lovely face [Am](#)

[F](#) They're livin' it up at the Hotel California [C](#)

[Dm](#) What a nice surprise, (what a nice surprise) Bring your alibis [E](#)

[Verse]

[Am](#) Mirrors on the ceiling; the pink champagne on ice (and she said) [E7](#)

[G](#) We are all just prisoners here, of our own device [D](#)

[F](#) and in the master's chambers, they gathered for the feast [C](#)

[Dm](#) They stab it with their steely knives but they

[E](#) just can't kill the beast

[Am](#) Last thing I remember, I was running for the door [E7](#)

[G](#) I had to find the passage back to the place I was before [D](#)

[F](#) "Relax" said the night man; we are programmed to receive [C](#)

[Dm](#) You can check out any time you like

[E7](#) But you can never leave...

[Back to top of Hotel California - Eagles](#)

Hotel California - [Eagles](#) (Official)

[Official version 1 from Virgil47 \(rated 4.790740 / 2709 votes\)](#)

Tonality: Bm

Difficulty: Unknown

Tuning: Standard

[Back to top of Hotel California - Eagles](#)

Hotel California - [Eagles](#) (Guitar Chords)

[From e-chords.com](#)

Capo: 0

Key: Em

Difficulty: Beginner

[A](#): X02220

[A9/C#](#): X4220X

[Am](#): X02210

[Am7](#): X02010

[B7](#): X21202

[B7/D#](#): XX1202

[C](#): X32010

[D](#): XX0232

[Dsus2](#): XX0230

[Em](#): 022000

[G](#): 320033

Intro: [Em](#) [B7](#) [D](#) [A](#) [C](#) [G](#) [Am](#) [B7](#) (2X)

[Em](#) On a dark desert highway, cool wind in my hair, [B7](#)
[Dsus2](#) Warm smell of 'colitas' rising up through the air, (Br to [C](#)) [A9/C#](#)

[C](#) Up ahead in the distance I saw a shimmering light. [G](#)

[Am7](#) My head grew heavy and my sight grew dim,

[B7](#) I had to stop for the night.

[Em](#) There she stood in the doorway. I heard the mission bell, [B7](#)

[Dsus2](#) And I was thinking to myself "This could be heaven or this could be hell." (Br to [C](#)) [A9/C#](#)
[C](#)

Then she lit up a candle, and she showed me the way.
 There were voices down the corridor; I thought I heard them say:

"Welcome to the Hotel California
 Such a lovely place, such a lovely face.
 Plenty of room at the Hotel California.
 Any time of year you can find it here." /R

Her mind is Tiffany-twisted, she got the 'Mercedes bends'. uh!
 She got a lot of pretty, pretty boys that she calls 'friends'.
 How they dance in the courtyard, sweet summer sweat!
 Some dance to remember, some dance to forget.

So I called up the captain, "Please bring me my wine." He said
 "We haven't had that spirit here since nineteen sixty-nine,"
 And still those voices are calling from far away,
 Wake you up in the middle of the night, just to hear them say:

"Welcome to the Hotel California,
 Such a lovely place, such a lovely face.
 Livin' it up at the Hotel California.
 What a nice surprise! Bring your alibis." /R

Mirrors on the ceiling, the pink champagne on ice, and she said,
 "We are all just prisoners here, of our own device."
 And in the master's chambers, they gathered for the feast.
 They stab it with their steely knives, but they just can't kill the beast.

Last thing I remember, I was running for the door.
 I had to find the passage back to the place I was before.
 "Relax," said the night man, "We are programmed to receive.
 You can check out anytime you like, but you can never leave."

[Back to top of Hotel California - Eagles](#)

Hotel California - [Eagles](#) (Guitar Tabs)

[From e-chords.com](#)

Capo: 7
 Key: Em
 Difficulty: Beginner

[Am](#): X02210
[Am7](#): X02010
[B7](#): X21202
[C](#): X32010
[Dsus2](#): XX0230
[E9](#): 024100
[Em](#): 022000
[G](#): 320033

This first part is the intro. It is repeated throughout the song (except during the Chorus).

GUITAR 1 (12-string electric,)
A 7 means open string, so it is easier to read.
These are easier if you realize that the chords they outline are:
[Em](#) [B7](#) [Dsus2](#) [E9](#) [C](#) [G](#) [Am7](#) [B7](#)

This next part joins the intro on its first repeat.

GUITAR 2 (six-string acoustic)

In all, Don Felder, Joe Walsh and Glenn Frey managed to fit eight different guitars in for this song. GUITAR 3 plays the cool "chicka" chords you hear during the verses. Listen closely and you can pick this part out. Use fret-hand muting on the following chords to get the percussive sound. In other words, don't push the strings down on the fretboard, just touch the strings so they can't vibrate much. In addition, palm-mute them to give a sharper sound.

GUITAR 3 (slightly distorted electric, palm-muted)

```
B---7--7-----7--7-----7--7-----7--7--|--2--2-----2--2-----2--2-----2--2--|
G---7--7-----7--7-----7--7-----7--7--|--3--3-----3--3-----3--3-----3--3--|
D---9--9-----9--9-----9--9-----9--9--|--4--4-----4--4-----4--4-----4--4--|
A-----|-----|-----|-----|
E-----|-----|-----|-----|
```

warm smell of co-li- tas rising up in the air.

```
E---5--5-----5--5-----5--5-----5--5--|--7--7-----7--7-----7--7-----7--7--|
B---5--5-----5--5-----5--5-----5--5--|--7--7-----7--7-----7--7-----7--7--|
G---6--6-----6--6-----6--6-----6--6--|--7--7-----7--7-----7--7-----7--7--|
D---7--7-----7--7-----7--7-----7--7--|--6--6-----6--6-----6--6-----6--6--|
A-----|-----|-----|-----|
E-----|-----|-----|-----|
```

Up ahead in the dis-tance, I saw a shimmering light.

```
E---3--3-----3--3-----3--3-----3--3--|--2--2-----2--2-----2--2-----2--2--|
B---3--3-----3--3-----3--3-----3--3--|--3--3-----3--3-----3--3-----3--3--|
G---4--4-----4--4-----4--4-----4--4--|--2--2-----2--2-----2--2-----2--2--|
D---5--5-----5--5-----5--5-----5--5--|--4--4-----4--4-----4--4-----4--4--|
A-----|-----|-----|-----|
E-----|-----|-----|-----|
```

My head grew heavy and my sight grew dim

```
E---3--3-----3--3-----3--3-----3--3--|
B---5--5-----5--5-----5--5-----5--5--|
G---4--4-----4--4-----4--4-----4--4--|
D---5--5-----5--5-----5--5-----5--5--|
A-----|
E-----|
```

I had to stop for the night.

```
E---2--2-----2--2-----2--2-----2--2--|
B---2--2-----2--2-----2--2-----2--2--|
G---3--3-----3--3-----3--3-----3--3--|
D---4--4-----4--4-----4--4-----4--4--|
A-----|
E-----|
```

GUITARS 4 and 5 (distorted electrics) play chord tones in 3rds during the verses. GUITAR 4 plays upper voicing, GUITAR 5 plays the lower voicing. All the while, the 12-string continues playing the intro chords.

```
There she stood... I heard the... And I was thinking..
E-----|-----|-----|
B-----|-----|-----|
G---7~~~~~|---6~~~~~|---6~~~~~|
D---9~~~~~|---8~~~~~|---7~~~~~|
A-----|-----|-----|
E-----|-----|-----|
```

```
...heaven and this... Then she lit up... And she showed me...
E-----|-----|-----|
B-----|-----|-----|
G---4~~~~~|---4~~~~~|---2~~~~~|
D---6~~~~~|---5~~~~~|---4~~~~~|
A-----|-----|-----|
E-----|-----|-----|
```

```
There were voices down... thought I heard them say.
1
E-----|-----|
B-----|-----|
G-----|-----|
D---4/5~~~~~|---8^r-8~~~~~|---8-----|
A---5/7~~~~~|---9^r-9~~~~~|---9-----|1-2-4-|
E-----|-----|---2-----|
```

This is the Chorus. GUITAR 1 strums the following chords (instead of picking them):

C G B7 Em
C G Am B7

GUITAR 4 & 5 play the following bit:

Welcome to the

Hotel California

E	-----		-----	-----	
B	-----		--10-----10--12-----10--12/14-----12-----10--		
G	-----		--11-----12-----11--12/14-----12-----11--		
D	-----		-----	-----	
A	--5~~~~~		-----	-----	
E	-----		-----	-----	

... such a lovely face

E	---		-----	
B	---		-----	
G	---		-----	
D	---		-----2-----4--	
A	---		--2~~~~~4~~~~~5-----	
E	---		-----	

Plenty of room...

E	-----		-----	-----	
B	-----		-----15-----15--15-----12--10--		
G	-----		--14h16-----14h16--14-----7--12--11--		
D	--5~~~~~		-----16\7-----		
A	-----		-----	-----	
E	-----		-----	-----	

Back to another verse. GUITAR 4 & 5 play
this now (similar to part one with bends):

Her mind is Tiffany... she got the Mercedes bends

E	-----		-----	
B	-----		-----	
G	--7~~~~~9--9^--		--6-----6-----	
D	--9~~~~~11--11^--		--8-----8-----	
A	-----		-----	
E	-----		-----	

She got a lot of pretty,... That she calls friends

E	-----		-----	-----	
B	-----		-----5--5^--		
G	--6-----		--4~~~~~6--6^--		
D	--7-----		--6~~~~~		
A	-----		-----	-----	
E	-----		-----	-----	

How they dance in ... sweet summer sweat

E	-----		-----	-----	
B	-----		-----	-----	
G	--4-----		--2-----	-----	
D	--5-----		--4-----4/-	-----	
A	-----		-----5/-	-----	
E	-----		-----	-----	

Some dance to remember Some dance to forget

E	---		-----	-----	
B	---		-----	-----	
G	---		-----6--		
D	---		--5-----8^--8~~~~8--9-----8--		
A	---		--7-----9^--9~~~~9--10-----		
E	---		-----	-----	

Now, here's the reason for so many guitars. On the "So I called up the Captain" verse, GUITAR 4 & 5 repeat the part from the last verse, while GUITAR 7 & 8 (distorted electrics) introduce this "answer" harmony. The 12-string is (still) playing the verse chords.

So I called up the Captain

E	---		-----14p13--14~~~~~	
B	---		-----15--15p14--15~~~~~	
G	---		-----16-----	
D	---		-----	
A	---		-----	
E	---		-----	

Please bring me my wine He said

E	-----		-----14p13--14~~~~~	
B	-----		-----14--14p13--14~~~~~	
G	-----		-----15-----	
D	-----		-----	
A	-----		-----	

E-----|

We haven't had that spirit here since

E-----12p11--12~~~~~|

B-----14--14p13--14~~~~~|

G-----14-----|

D-----|

A-----|

E-----|

nine - teen six - ty nine

E-----12p11--12~~~~~|

B-----12--12p11--12~~~~~|

G-----13-----|

D-----|

A-----|

E-----|

And still those voices are calling from

E-----10p9--10~~~~~|

B-----12--12p10--12~~~~~|

G-----12-----|

D-----|

A-----|

E-----|

far away

E-----10p9--10~~~~~|

B-----10--10p9--10~~~~~|

G-----11-----|

D-----|

A-----|

E-----|

Wake you up in the middle of the night just to hear...

E-----|-----

B-----12p10--12-----14^p12--|--14----

G-----12--12p11--12-----14^p12--|--15----

D-----14-----|-----

A-----|-----

E-----|-----

GUITAR 4 & 5 have a new Chorus thing,
GUITAR 1 plays Chorus chords.

Welcome to the Hotel California such a ...

rake---| pinch harmonics

E-----10-----10--9-----|

B-----x-----10-----|

G-----x-----9^r7-----9^-----|

D-----x-----|

A-----|

E-----|

Such a lovely face They're livin' it up at the Hotel California

E-----|-----

B-----|-----

G-----|-----

D-----2--4--|5~~~~~

A--2--4--5-----|-----

E-----|-----

pinch harmonics

1 1 1

E-----22--22-----|

B-----22^-----22^r19-----|

G-----21^-----21~~~~~|

D-----|

A-----|

E-----|

The rest of the song repeats parts I've already tabbed. If you've got the tape or CD, I suggest you listen to it while looking at the tab to find these parts. Now the solos. These are tough, so practice a lot and look at the rhythm I have laid out so you

can get a feel for how it's supposed to sound.

GUITAR 7

never leave.

1 1/2

+ + + + + + +

e:-----|-----|

B:-----10h12---| -12^-----10-12-----7---|

G:-----3//11-----|-----9-----7-9---7-|

D:-----|-----|

A:-----|-----|

E:-----|-----|

slow bend and release

1/2

+ + + + + + +

e:-----|-----|

B:-----|-----7-----7-----|

G:-----| -7h9---7-----7h9---7-----|

D: -8-----9h12p9-7^~~~~~r\\\---|-----9p8-9-----9p8-9p8-|

A:-----|-----|

E:-----|-----|

1 hold.... 1/2 1 hold.... 1 1 1

+ + + + + + +

e:-----10-----7---10^~~~~|~~~~10--10^r~p7-----10-----|

B: -10^~~~~~r-7-10-8^~~~~~7-----|-----10^-----10^r8---10-0-|

G:-----|-----|

D:-----|-----|

A:-----|-----|

E:-----|-----|

1 1 all 1/2 step > > > > >

+ + + + + + +

e:-----10-----|-----|

B:-----|-----7^--7^~r-----7^~7^~7^~r-----|

G: -9^-----9^r-7--7p6-7~~~~~| -7h9-----9-7-9-----9p7-|

D:-----7-----|-----|

A:-----|-----|

E:-----|-----|

1 1 1 1

+ + + +

e:-----|

B:-----|

G: -9^-----9^-----9^r7-9^~~~~~|

D:-----|

A:-----|

E:-----|

Enter GUITAR 8, second soloist:

slow bend

1 hold.....slide up

+ + + + + + +

e:-----7-----7-----|-----|

B:-----7-10-----7-7-----7-7-----7-7-----|

G: -9^-----9^-----9^-----9^-----9^r7-9-7-| -9^~~~~~////-|

D:-----|-----|

A:-----|-----|

E:-----|-----|

1 1/2 1

+ + + + + + +

e:-----7-----|-----10-----|

B:-----10^-----10-7-| -10h12-----10-12-11-10-9~~~~~|

G: -11^~~~~r-9-11-7-----|-----|

D:-----9-0-----|-----|

A:-----|-----|

E:-----|-----|

slow bend

1 1/2 1 hold...

+ + + +

e:-----12-----17-----|

B:-----12-15^-----15-17^-----17r-15-17-15-|

G:-14^-----|
D:-----|
A:-----|
E:-----|

1 1 1 1 hold..... 1 1
+ + + + + + +
e:-----15-16-17-17^-----|-----17---17-----|
B:-17^-----17^r--15~~~~-17--17p15-|-17^-----17r-17^-----17^r-15---|
G:-----|-----|
D:-----|-----|
A:-----|-----|
E:-----|-----|

First soloist returns here.
GUITAR 8:

1 hold..... 1 1 1
+ + + + + + +
e:-----17---17-----|-----17^-----|
B:-17^-----17r-17^-----17^r-15-15-|-17^-----|
G:-----|-----|
D:-----|-----|
A:-----|-----|
E:-----|-----|

GUITAR 7:

1 all 1 1/2 >> > > > > > >
+ + + + + + +
e:-----|-----10--10-----|
B:-----12^r-12-12-|-12^-----12^--12^-----|
G:-----|-----11\9\7-----|
D:-----|-----9--8--|
A:-----|-----|
E:-----|-----|

GUITAR 7:

+ + + +
e:-6-----|
B:-----|
G:-----|
D:-----|
A:-----|
E:-----|

back to GUITAR 8

1 grad. release..... 1
+ + + + + + +
e:-12^12-12-12-12-12-12-12-12-12-12p10---12-10-|-12-10-|
B:-----12-----|-12-----10-----10-----|
G:-----|-----11\9\7-9-11-----7-9^-----|
D:-----|-----|
A:-----|-----|
E:-----|-----|

Now, both play at the same time until end.

GUITAR 8:

+ + + +
e:-10-----|
B:-----10-14---12---10-----|
G:-----12---11-----12-----|
D:-----12---9-12-----|
A:-----12\10\9-10/12-|
E:-----|

GUITAR 7:

+ + + +
e:-7-----|
B:-----7--10---7-----|

```
G:-----7--9----7-----|
D:-----7-----9-----7-----|
A:-----9----9\\7\\5--7//9--|
E:-----|
```

```
-----
GUITAR 8:
      1
    +      +      +      +      +      +      +
e:-----14-10-12-10-----|-----|
B:-----|-----10---12---|
G:-----12^r--11-----11---|--12-----12-----|
D:-12-----|-----|
A:-----|-----|
E:-----|-----|
```

```
GUITAR 7:
e:-----7-----|-----|
B:-----7--10-7-----|--5-----5--7---8---|
G:-----9^r--7-----7---|-----|
D:-7-----|-----|
A:-----|-----|
E:-----|-----|
```

```
-----
GUITAR 8:
    +      +      +
e:-----9-10---12---|
B:-11-----|
G:-----|
D:-----|
A:-----|
E:-----|
```

```
GUITAR 7:
e:-----6-7-----9-----|
B:-7-----|
G:-----|
D:-----|
A:-----|
E:-----|
```

Since the top 3 strings are the only ones used for the final riff, that's all I'll show in the tab. Both parts will be shown, GUITAR 8 plays high, GUITAR 7 plays low.

```
-----
GUITAR 7
e-10---10---10---10---10---9---9---9---9/14-----
B--12---12---12---12---12---11---11---11-----
G----11---11---11---11---11---11---11-----
```

```
GUITAR 8
e-14---14---14---14---14---12---12---12--12/18-----
B--15---15---15---15---15---14---14---14-----
G----16---16---16---16---16---15---15-----
```

```
-----
GUITAR 7
E--9---9---9---9---9---7---7---7---7/12-----
B--10---10---10---10---10---9---9---9-----
G-----9---9---9---9---9---9---9-----
```

```
GUITAR 8
E-12---12---12---12---12---10---10---10--10/15-----
B--14---14---14---14---14---12---12---12-----
G----14---14---14---14---14---13---13-----
```

```
-----
GUITAR 7
E-7-----7-----7-----7-----5-----5---5---5/10-----
B--8-----8-----8-----8-----8-----7---7---7-----
G-----7-----7-----7-----7-----7-----7-----
```

GUITAR 8

E-10----10----10----10-----10-----10----10----10-10/14-----
B---12---12---12---12-----12-----10----10----10-----
G-----12---12---12---12-----12-----11----11-----

GUITAR 7
E--3-----3-----3-----3-----6-----6-----6---6/9-----
B---5-----5-----5-----5-----7-----7-----7-----
G-----4-----4-----4-----4-----4-----8-----8-----

GUITAR 8
E--7-----7-----7-----7-----9-----9-----9---9/14-----
B---8-----8-----8-----8-----8-----11----11----11-----
G-----9-----9-----9-----9-----9-----11----11-----

Repeat and fade...

Thanks to Robert Luna ()

Here are the lyrics:

On a dark desert highway
Cool wind in my hair
Warm smell of colitas
Rising up through the air
Up ahead in the distance
I saw a shimmering light
My head grew heavy, and my sight grew dim
I had to stop for the night
There she stood in the doorway
I heard the mission bell
And I was thinking to myself
This could be Heaven or this could be Hell
Then she lit up a candle
And she showed me the way
There were voices down the corridor
I thought I heard them say

Welcome to the Hotel California
Such a lovely place (such a lovely place)
Such a lovely face
Plenty of room at the Hotel California
Any time of year (any time of year)
You can find it here
You can find it here

Her mind is Tiffany twisted
She's got the Mercedes bends
She's got a lot of pretty, pretty boys
That she calls friends
How they dance in the courtyard
Sweet summer sweat
Some dance to remember
Some dance to forget
So I called up the Captain
Please bring me my wine
He said
We haven't had that spirit here since 1969
And still those voices are calling from far away
Wake you up in the middle of the night
Just to hear them say

Welcome to the Hotel California
Such a lovely Place (such a lovely place)
Such a lovely face
They're livin' it up at the Hotel California
What a nice surprise (what a nice surprise)
Bring your alibies

Mirrors on the ceiling
Pink champagne on ice
And she said
We are all just prisoners here
Of our own device
And in the master's chambers
They gathered for the feast
They stab it with their steely knives
But they just can't kill the beast
Last thing I remember

I was running for the door
I had to find the passage back to the place I was before
Relax said the nightman
We are programed to recieve
You can check out any time you like
But you can never leave

[Back to top of Hotel California - Eagles](#)

Hotel California - [Eagles](#) (Ukulele)

[From e-chords.com](#)

Capo: 0
Key: Em
Difficulty: Beginner

Intro: Em B7 D A C G Am B7 (2X)

Em

On a dark desert highway,

Dsus2

Warm smell of 'colitas'

C

Up ahead in the distance

Am7

My head grew heavy and my sight grew dim,

B7

I had to stop for the night.

B7

cool wind in my hair,

A9/C#

rising up through the air,

G

I saw a shimmering light.

Em

There she stood in the doorway.

Dsus2

And I was thinking to myself

C

Then she lit up a candle,

Am7

There were voices down the corridor;

R C

"Welcome to the Hotel California

B7

Such a lovely place,

C

Plenty of room at the Hotel California.

Am

Any time of year you can find it here."

B7

I heard the mission bell,

A9/C#

"This could be heaven or this could be hell."

G

and she showed me the way.

B7

I thought I heard them say:

G

(Br up to C)

Em

Her mind is Tiffany-twisted,

Dsus2

She got a lot of pretty, pretty boys

C

How they dance in the courtyard, sweet summer sweat!

Am7

Some dance to remember,

B7

she got the 'Mercedes bends'. uh!

A9/C#

that she calls 'friends'.

G

B7

some dance to forget.

Em

So I called up the captain, "Please bring me my wine." He said

Dsus2

"We haven't had that spirit here since nineteen sixty-nine,"

C

And still those voices are calling from far away,

Am7

Wake you up in the middle of the night,

B7/D#

He said

A9/C#

"We haven't had that spirit here since nineteen sixty-nine,"

G

B7

just to hear them say:

R C

"Welcome to the Hotel California,

B7

Such a lovely place,

C

Livin' it up at the Hotel California.

Am

What a nice surprise! Bring your alibis.

G

Em

G

B7

Em

Mirrors on the ceiling,

Dsus2

B7

the pink champagne on ice, and she said,

A9/C#

(Br up to C)

"We are all just prisoners here, of our own device."
C G
And in the master's chambers, they gathered for the feast.
Am7 B7
They stab it with their steely knives, but they just can't kill the beast.

Em B7
Last thing I remember, I was running for the door.
Dsus2 A9/C# (Br up to C)
I had to find the passage back to the place I was before.
C G
"Relax," said the night man, "We are programmed to receive."
Am7 B7
You can check out anytime you like, but you can never leave."

[Back to top of Hotel California - Eagles](#)

Hotel California - [Eagles](#) (Tab)

[Tab version 1 from guitartabs.cc \(27 ratings\)](#)

Difficulty: Unknown

- [Am7](#): x02010
- [B7](#): x21202
- [C](#): x32010
- [Dsus2](#): xx0230
- [E9](#): 020132
- [Em](#): 022000
- [G](#): 320003

The Eagles
Hotel California

Intro:
Capo 7 only on the intro, it repeats through the song

[Em](#) [B7](#)

e:-7-----7-----|-----9-----|
B:-7-----7-----7-7-|-----7-----7-----|
G:-7-----7-----7-----7-9-|-----9-----9-----|
D:-9--9--9--9-----| -8-----8-----|
A:-9-----|-----9-----|
E:-7-----|-----|

[Dsus2](#) [E9](#)

e:-----7-----|-----7--7-----7-----|
B:-----10-10-----10-----10-7-|-----7-----|
G:-----9-----9-----9-|-----7-----7-----|
D:-7-----7-----|-----12-----|
A:-----7-----| -11-----|
E:-----|-----|

[C](#) [G](#)

e:-----7-----|-----10-----7-----|
B:-----8-----8-----|-----7-----7-----7-7-|
G:-----7-----7-----7-----7-----|-----7-----7-----7-----|
D:-----9--9--9-----7h9-| -7-----7-----7-----7-|
A:-10-----10-----|-----9-----|
E:-----|-----10-----|

[Am7](#) [B7](#)

e:-----7-----7-|-----9-----|
B:-----8--8-----|-----7-----|
G:-----7-----7-----|-----9-9--9-----|
D:-----9--9--9-----9-----9-|-----8-----8-----|
A:-7-----| -9-----|
E:-----7-----|-----|

No Capo

GUITAR 2 (six-string acoustic)

e:-----|-----|-----|
B:-----|-----|-----|
G:-----|-----|-----|
D:-0-----2--4-|-2-----0-----|-0-----2-|
A:-----|-----4-----|-4-----|-2~~~~~|
E:-----|-----|-----|

e:-----|-----|-----|
B:-----|-----|-----|
G:-----|-----|-----|
D:-----0-----|-----|-----|

A:-2-----4-----|-0-----7/9-----|-7-----9---10--|-9~~~~~|
E:-----|-2-----|-----|-----|

Verse 1:
On a dark desert high-way ...

E--7--7----7--7----7--7----7--7--|--2--2---2--2---2--2---2--2--|
B--7--7----7--7----7--7----7--7--|--2--2---2--2---2--2---2--2--|
G--7--7----7--7----7--7----7--7--|--3--3---3--3---3--3---3--3--|
D--9--9----9--9----9--9----9--9--|--4--4---4--4---4--4---4--4--|
A-----|-----|
E-----|-----|

E--5--5----5--5----5--5----5--5--|--7--7---7--7---7--7---7--7--|
B--5--5----5--5----5--5----5--5--|--7--7---7--7---7--7---7--7--|
G--6--6----6--6----6--6---6--6--|--7--7---7--7---7--7---7--7--|
D--7--7----7--7----7--7----7--7--|--6--6---6--6---6--6---6--6--|
A-----|-----|
E-----|-----|

E--3--3---3---3--3---3--3---3--3--|--2--2---2--2---2--2---2--2--|
B--3--3---3---3--3---3--3---3--3--|--3--3---3--3---3--3---3--3--|
G--4--4---4---4--4---4--4---4--4--|--2--2---2--2---2--2---2--2--|
D--5--5---5---5--5---5--5---5--5--|--4--4---4--4---4--4---4--4--|
A-----|-----|
E-----|-----|

E--3--3---3---3--3---3--3---3--3--|--3--3---|
B--5--5---5---5--5---5--5---5--5--|--5--5---|
G--4--4---4---4--4---4--4---4--4--|--4--4---|
D--5--5---5---5--5---5--5---5--5--|--5--5---|
A-----|
E-----|

E--2--2---2---2--2---2--2---2--2--|
B--2--2---2---2--2---2--2---2--2--|
G--3--3---3---3--3---3--3---3--3--|
D--4--4---4---4--4---4--4---4--4--|
A-----|
E-----|

There she stood...

E-----|-----|-----|
B-----|-----|-----|
G--7~~~~~|--6~~~~~|--6~~~~~|
D--9~~~~~|--8~~~~~|--7~~~~~|
A-----|-----|-----|
E-----|-----|-----|

E-----|-----|-----|
B-----|-----|-----|
G--4~~~~~|--4~~~~~|--2~~~~~|
D--6~~~~~|--5~~~~~|--4~~~~~|
A-----|-----|-----|
E-----|-----|-----|

E-----|-----|
B-----|-----|
G-----|-----|
D--4/5~~~~~|--8^r-8~~~~~--8-----|
A--5/7-----|--9^r-9~~~~~--9-----1-2-4-|
E-----|-----2-----|

Chorus :

GUITAR 1 strums the following chords
CGB7Em
CGAmB7

Welcome to the ...

E-----|-----|
B-----|--10-----10-12-----10-12/14-----12-----10--|
G-----|--11-----12-----11-12/14-----12-----11--|
D-----|-----|
A--5~~~~~|-----|
E-----|-----|

E--|-----|

B---|-----|
G---|-----|
D---|-----2---4---|
A---|--2~~~~~4~~~~~5-|
E---|-----|

E-----|-----|
B-----|-----15-----15-15-----12-10-|
G-----|--14h16-----14h16-14-----7--12-11-|
D---5~~~~~|-----167-----|
A-----|-----|
E-----|-----|

Verse 2:
Her mind is Tiffany...

E-----|-----|
B-----|-----|
G---7~~~~~9--9^--|--6-----6-----|
D---9~~~~~11-11^--|--8-----8-----|
A-----|-----|
E-----|-----|

E-----|-----|
B-----|-----5--5^--|
G---6-----|--4~~~~~6--6^--|
D---7-----|--6~~~~~|
A-----|-----|
E-----|-----|
E-----|-----|
B-----|-----|
G---4-----|--2-----|
D---5-----|--4-----4/-|
A-----|-----5/-|
E-----|-----|

E---|-----|-----|
B---|-----|-----|
G---|-----6--|
D---|--5-----8^-----8~~~~8---9-----8--|
A---|--7-----9^-----9~~~~9---10-----|
E---|-----|-----|

E---|-----14p13-14~~~~~|
B---|-----15-15p14-15~~~~~|
G---|-----16-----|
D---|-----|
A---|-----|
E---|-----|

E-----14p13-14~~~~~|
B-----14-14p13-14~~~~~|
G-----15-----|
D-----|
A-----|
E-----|

E-----12p11-12~~~~~|
B-----14-14p13-14~~~~~|
G-----14-----|
D-----|
A-----|
E-----|

E-----12p11-12~~~~~|
B-----12-12p11-12~~~~~|
G-----13-----|
D-----|
A-----|
E-----|

E-----10p9-10~~~~~|
B-----12-12p10-12~~~~~|
G-----12-----|
D-----|
A-----|

E-----|

E-----10p9--10~~~~~|
B-----10--10p9--10~~~~~|
G-----11-----|
D-----|
A-----|
E-----|

E-----|-----
B-----12p10--12-----14^p12--|--14-----
G-----12--12p11--12-----14^p12--|--15-----
D-----14-----|-----
A-----|-----
E-----|-----

Chorus:
Welcome to the ...

E-----10-----10--9-----|
B-----x-----10-----|
G-----x-----9^r7-----9^-----|
D-----x-----|
A-----|
E-----|

E-----|-----
B-----|-----
G-----|-----
D-----2--4--|5~~~~~|
A--2--4--5-----|-----
E-----|-----

E-----22--22-----|
B-----22^-----22^r19-----|
G-----21^-----21~~~~~|
D-----|
A-----|
E-----|

Verse 3 with other parts

Solo GUITAR 7

never leave.
e:-----|-----|
B:-----10h12--|12^-----10-12--7--|
G:-----3//11-----|-----9-----7-9--7-|
D:-----|-----|
A:-----|-----|
E:-----|-----|

e:-----|-----|
B:-----7-----7-----|
G:-----7h9--7-----7h9--7-----|
D:-8-----9h12p9-7^~~~~~r\-----|9p8-9-----9p8-9p8-|
A:-----|-----|
E:-----|-----|

e-----10-----7--10^~~~~|~~~~10--10^r~p7-----10-----
B-10^~~~~~r-7-10-8^~~~~~7-----|-----10^-----10^r8--10-0-
G-----|-----|
D-----|-----|
A-----|-----|
E-----|-----|

e:-----10-----|-----7^--7^~r-----7^--7^--7^~r-----|
B:-----7^--7^~r-----7^--7^--7^~r-----|
G:-9^-----9^r-7--7p6-7~~~~~|7h9-----9-7-9-----9p7-|
D:-----7-----|-----|
A:-----|-----|
E:-----|-----|

e:-----|
B:-----|
G:-9^-----9^-----9^r7-9^~~~~~|
D:-----|
A:-----|
E:-----|

e:-----7-----7-----|-----|
B:---7-10---7-7---7-7---7-7---|-----|
G:-9^-----9^-----9^-----9^-----9^r7-9-7-|-9^~~~~~////-|
D:-----|-----|
A:-----|-----|
E:-----|-----|

e-----7-----|-----10-----
B-----10^-----10-7-|-10h12-----10-12-11-10-9~~~~~////-|
G-11^~~~~r-9-11-7-----|-----|
D-----9-0-----|-----|
A-----|-----|
E-----|-----|

e:-----12-----17-----|
B:-----12-15^-----15-17^-----17r-15-17-15-|
G:-14^-----|
D:-----|
A:-----|
E:-----|

e----15-16-17-17^-----|-----17---17-----
B-17^-----17^r---15~~~~-17---17p15-|-17^-----17r-17^---17^r-15-|
G-----|-----|
D-----|-----|
A-----|-----|
E-----|-----|

e:-----17---17-----| -17^~~~~~
B:-17^-----17r-17^-----17^r-15-15-|-----
G:-----|-----|
D:-----|-----|
A:-----|-----|
E:-----|-----|

e:-----|-----10---10-----6
B:-----12^r-12-12-|-12^~~~~~12^--12^-----
G:-----|-----1197-----
D:-----|-----9---8---
A:-----|-----|
E:-----|-----|

e-12^--12-12-12-12-12-12-12-12-12-12p10---12-10-|-----
B-----12-----|-12-----10-----10-----
G-----1197-9-11-----7-9^---|
D-----|-----|
A-----|-----|
E-----|-----|

e:-7-----|
B:---7--10---7-----|
G:-----7--9---7-----|
D:-----7-----9---7-----|
A:-----9---9\75--7//9--|
E:-----|

e:---7-----|-----6--7---9---|
B:---7--10-7-----|-5---5-7---8---7-----|
G:-----9^r-7---7---|-----|
D:-7-----|-----|
A:-----|-----|
E:-----|-----|

e-10---10---10---10---10---9---9---9---9/14-----
B--12---12---12---12---12---11---11---11-----
G---11---11---11---11---11---11---11-----

E-9---9---9---9---9---7---7---7---7/12-----
B--10---10---10---10---10---9---9---9-----
G---9---9---9---9---9---9---9-----

E-7-----7-----7-----7-----5-----5---5-----5/10-----
B---8-----8-----8-----8-----7-----7-----7-----
G---7-----7-----7-----7-----7-----7-----7-----

E-3---3---3---3---3---6---6---6---6/9-----
B---5---5---5---5---5---7---7---7-----
G---4---4---4---4---4---8---8-----

Yost with the Most

[Back to top of Hotel California - Eagles](#)

Hotel California - [The Eagles](#) (Tab)

[From songsterr.com](#)

Capo: 7

Difficulty: EASY

[Back to top of Hotel California - The Eagles](#)

Hotel California - [The Eagles](#) (Tab)

[Tab from tabs4acoustic.com](#)

Key: Minor

Difficulty: Unknown

Tempo: 74bpm, Time signature: 4/4

Main : DuduDuDUdUdUDuDU

[Am](#): x02210

[C](#): x32010

[D](#): xx0232

[Dm](#): xx0231

[E](#): 022100

[F](#): 133211

[G](#): 320033

Intro : [[Am](#)][[E](#)][[G](#)][[D](#)][[F](#)][[C](#)][[Dm](#)][[E](#)] x2

1st Verse :

[Am](#) [E](#)
On a dark desert highway, cool wind in my hair
[G](#) [D](#)
Warm smell of colitas, rising through the air
[F](#) [C](#)
Up ahead in the distance, I saw a shimmering light
[Dm](#) [E](#)
My head grew heavy and my sight grew dim, I had to stop for the night

2nd Verse :

[Am](#) [E](#)
There she stood in the doorway, I heard the mission bell
[G](#) [D](#)
And I was thinking to myself : this could be heaven or this could be hell
[F](#) [C](#)
Then she lit up a candle and she showed me the way
[Dm](#) [E](#)
There were voices down the corridor ; I thought I heard them say :

Chorus :

[F](#) [C](#)
Welcome to the Hotel California
[E](#) [Am](#)
Such a lovely place (such a lovely place), such a lovely face
[F](#) [C](#)
Plenty of room at the Hotel California,
[Dm](#) [E](#)
Any time of year (any time of year), you can find it here"

3rd Verse :

[Am](#) [E](#)
Her mind is Tiffany twisted, she got the Mercedes Benz
[G](#) [D](#)
She got a lot of pretty, pretty boys, that she calls friends
[F](#) [C](#)
How they dance in the courtyard, sweet summer sweat,
[Dm](#) [E](#)
Some dance to remember, some dance to forget

4th Verse :

[Am](#) [E](#)

So I called up the captain, "Please bring me my wine", He said
G d
"We haven't had that spirit here since nineteen sixty-nine"
F C
And still those voices are calling from far away
Dm E
Wake you up in the middle of the night, just to hear them say :

Chorus :
F C
Welcome to the Hotel California
E Am
Such a lovely place (such a lovely place), such a lovely face
F C
They living it up at the Hotel California
Dm E>let ring
What a nice surprise (what a nice surprise), bring your alibis"

5th Verse :
Am>let ring E>let ring
Mirrors on the ceiling, the pink champagne on ice, and she said
G>let ring D>let ring
"We are all just prisoners here, of our own device"
F>let ring C>let ring
And in the master's chambers, they gathered for the feast
Dm>let ring E>let ring
They stab it with their steely knives but they just can't kill the beast

6th verse :
Am E
Last thing I remember, I was running for the door
G D
I had to find the passage back to the place I was before
F C
"Relax," said the night man, "We are programmed to receive
Dm E
You can check out any time you like, but you can never leave"

Ending (solo) :[Am][E][G][D][F][C][Dm][E]>let ring

[Back to top of Hotel California - The Eagles](#)

Hysteria - [Muse](#) (Bass)

[Bass version 1 from PitchImperfect \(rated 4.860920 / 663 votes\)](#)

Tonality: Am

Difficulty: advanced

Tuning: Standard

Original Contributor: PitchImPerfect

Tab Editor: Teh D Bot

** I suggest using Auto-scroll at speed #4 for this song

[Intro]

```
G|-----5---5h7---5-----5-----5-5---5-7-|
D|o----5---5h7---5-----5-----5-5---5-7-|
A|o-0-0---0---0---0-7-0-8-8-7-5-7---5---5h7---7-----7-----|
E|-----0-0---0---0---0---0---0-----|
    1 + 2 + 3 + 4 + 1 + 2 + 3 + 4 + 1 + 2 + 3 + 4 + 1 + 2 + 3 + 4 +

G|-----5---5h7---5---5p4---4p3---3p2-----5-----5h7---5-----o|
D|-0-0---0---0---0---0---0---5---5h7---5-----o|
A|-----0---0---0---0---0-7-0-8-8-7-5-7-o| x4
E|-----|
    1 + 2 + 3 + 4 + 1 + 2 + 3 + 4 + 1 + 2 + 3 + 4 + 1 + 2 + 3 + 4 +
```

[Verse]

```
G|-----5---5h7---5-----5-----5-5---5-7-|
D|-----5---5h7---5-----5-----5-5---5-7-|
A|-0-0---0---0---0-7-0-8-8-7-5-7---5---5h7---7-----7-----|
```

E|-----0-0---0-----0---0---0-----|
1 + 2 + 3 + 4 + 1 + 2 + 3 + 4 + 1 + 2 + 3 + 4 + 1 + 2 + 3 + 4 +
G|-----5---5h7---5---5p4---4p3---3p2-----|
D|-0-0---0-----0---0-----0-----5---5h7---5-----|
A|-----0---0---0---0-7-0-8-8-7-5-7-|
E|-----|
1 + 2 + 3 + 4 + 1 + 2 + 3 + 4 + 1 + 2 + 3 + 4 + 1 + 2 + 3 + 4 +

G|-----|
D|-----5---5h7---5-----5-----5-5---5-7-|
A|-0-0---0-----0---0-7-0-8-8-7-5-7-----5---5h7-----7-----7-----|
E|-----0-0---0---0---0---0-----|
1 + 2 + 3 + 4 + 1 + 2 + 3 + 4 + 1 + 2 + 3 + 4 + 1 + 2 + 3 + 4 +

G|-----5---5h7---5---5p4---4p3-----|
D|-0-0---0-----0---0-----0-----0-0-----|
A|-----7-0-0-0-5-0-0-0-3-0-0-0-2-0-0-0-|
E|-----|
1 + 2 + 3 + 4 + 1 + 2 + 3 + 4 + 1 + 2 + 3 + 4 + 1 + 2 + 3 + 4 +

[Chorus]

G|-----5-5-3h5-----5-5-5-3h5-----|
D|-----5-5-3h5-----5-5-5-3h5-----|
A|-3-----3-3-----3-0-----|
E|-----3-----3-3-----3-3-|
1 + 2 + 3 + 4 + 1 + 2 + 3 + 4 + 1 + 2 + 3 + 4 + 1 + 2 + 3 + 4 +

G|-----7-7-5h7-----7-7-7-5h7-----|
D|-----7-7-5h7-----7-7-7-5h7-----|
A|-5-----5-5-----5-3-0-----0-0-----0-0-|
E|-----|
1 + 2 + 3 + 4 + 1 + 2 + 3 + 4 + 1 + 2 + 3 + 4 + 1 + 2 + 3 + 4 +

G|-----5-5-3h5-----5-5-5-3h5-----|
D|-----5-5-3h5-----5-5-5-3h5-----|
A|-3-----3-3-----3-0-----|
E|-----3-----3-3-----3-3-|
1 + 2 + 3 + 4 + 1 + 2 + 3 + 4 + 1 + 2 + 3 + 4 + 1 + 2 + 3 + 4 +

G|-----7-7-5h7-----7-7-7-5h7-----|
D|-----5-----5-5---5-5-|
A|-5-----5-5-----5-3---5---5-7-----7-----|
E|-----0-0---0---0---0---0-----|
1 + 2 + 3 + 4 + 1 + 2 + 3 + 4 + 1 + 2 + 3 + 4 + 1 + 2 + 3 + 4 +

[Interlude]

G|-----|
D|-----5---5h7---5-----5-----5-5---5-7-|
A|-0-0---0-----0---0-7-0-8-8-7-5-7-----5---5h7-----7-----7-----|
E|-----0-0---0---0---0---0-----|
1 + 2 + 3 + 4 + 1 + 2 + 3 + 4 + 1 + 2 + 3 + 4 + 1 + 2 + 3 + 4 +

G|-----5---5h7---5---5p4---4p3---3p2-----|
D|-0-0---0-----0---0-----0-----5---5h7---5-----|
A|-----0---0---0---0-7-0-8-8-7-5-7-|
E|-----|
1 + 2 + 3 + 4 + 1 + 2 + 3 + 4 + 1 + 2 + 3 + 4 + 1 + 2 + 3 + 4 +

[Verse]

G|-----|
D|-----5---5h7---5-----5-----5-5---5-7-|
A|-0-0---0-----0---0-7-0-8-8-7-5-7-----5---5h7-----7-----7-----|
E|-----0-0---0---0---0---0-----|
1 + 2 + 3 + 4 + 1 + 2 + 3 + 4 + 1 + 2 + 3 + 4 + 1 + 2 + 3 + 4 +

G|-----5---5h7---5---5p4---4p3---3p2-----|
D|-0-0---0-----0---0-----0-----5---5h7---5-----|
A|-----0---0---0---0-7-0-8-8-7-5-7-|
E|-----|
1 + 2 + 3 + 4 + 1 + 2 + 3 + 4 + 1 + 2 + 3 + 4 + 1 + 2 + 3 + 4 +

G|-----|
D|-----5---5h7---5-----5-----5-5---5-7-|
A|-0-0---0-----0---0-7-0-8-8-7-5-7-----5---5h7-----7-----7-----|
E|-----0-0---0---0---0---0-----|
1 + 2 + 3 + 4 + 1 + 2 + 3 + 4 + 1 + 2 + 3 + 4 + 1 + 2 + 3 + 4 +

G|-----5---5h7-----5---5p4---4p3-----|
D|-0-0---0-----0---0-----0-----0-0-----|
A|-----7-0-0-0-5-0-0-0-3-0-0-0-2-0-0-0-|
E|-----|
1 + 2 + 3 + 4 + 1 + 2 + 3 + 4 + 1 + 2 + 3 + 4 + 1 + 2 + 3 + 4 +

[Chorus]

G|-----5-5-3h5-----5-5-5-3h5-----|
D|-----5-5-3h5-----5-5-5-3h5-----|
A|-3-----3-3-----3-0-----|
E|-----3-----3-3-----3-3-|
1 + 2 + 3 + 4 + 1 + 2 + 3 + 4 + 1 + 2 + 3 + 4 + 1 + 2 + 3 + 4 +

G|-----7-7-5h7-----7-7-7-5h7-----|
D|-----7-7-5h7-----7-7-7-5h7-----|
A|-5-----5-5-----5-3-0-----0-0-----0-0-|
E|-----|
1 + 2 + 3 + 4 + 1 + 2 + 3 + 4 + 1 + 2 + 3 + 4 + 1 + 2 + 3 + 4 +

G|-----5-5-3h5-----5-5-5-3h5-----|
D|-----5-5-3h5-----5-5-5-3h5-----|
A|-3-----3-3-----3-0-----|
E|-----3-----3-3-----3-3-|
1 + 2 + 3 + 4 + 1 + 2 + 3 + 4 + 1 + 2 + 3 + 4 + 1 + 2 + 3 + 4 +

G|-----7-7-5h7-----7-7-7-5h7-----|
D|-----5-----|
A|-5-----5-5-----5-3-0-0-0-0-0---0-0-0-0-0-0-5-7-\-----|
E|-----|
1 + 2 + 3 + 4 + 1 + 2 + 3 + 4 + 1 + 2 + 3 + 4 + 1 + 2 + 3 + 4 +

[Bridge]

G|-----|
D|-----|
A|-----5---5h7---5---5p4---4p3---3p2---5---5h7---5---5p4---4p3---3p|
E|-0-0---0---0---0---0---0---0---0---0---0---0---0---0---0---|
1 + 2 + 3 + 4 + 1 + 2 + 3 + 4 + 1 + 2 + 3 + 4 + 1 + 2 + 3 + 4 +

G|-----|
D|-----5-----5-----5-5---5-7-|
A|-2---5---5h7---5---5p4---4p3---3p2---5---5h7---7-----7-----|
E|---0---0---0---0---0---0---0---0---0---0---0---0---0---0---0---|
1 + 2 + 3 + 4 + 1 + 2 + 3 + 4 + 1 + 2 + 3 + 4 + 1 + 2 + 3 + 4 +

[Solo]

G|-----|
D|-----5---5h7---5-----5-----5-5---5-7-|
A|-0-0---0---0---0-7-0-8-8-7-5-7-----5---5h7-----7-----7-----|
E|-----0-0---0---0---0---0---0---0---0---0---0---0---0---0---0---|
1 + 2 + 3 + 4 + 1 + 2 + 3 + 4 + 1 + 2 + 3 + 4 + 1 + 2 + 3 + 4 +

G|-----5---5h7---5---5p4---4p3---3p2-----|
D|-0-0---0---0---0---0---0---0---5---5h7---5-----|
A|-----0---0---0---0-7-0-8-8-7-5-7-----|
E|-----|
1 + 2 + 3 + 4 + 1 + 2 + 3 + 4 + 1 + 2 + 3 + 4 + 1 + 2 + 3 + 4 +

G|-----|
D|-----5---5h7---5-----5-----5-5---5-7-|
A|-0-0---0---0---0-7-0-8-8-7-5-7-----5---5h7-----7-----7-----|
E|-----0-0---0---0---0---0---0---0---0---0---0---0---0---0---0---|
1 + 2 + 3 + 4 + 1 + 2 + 3 + 4 + 1 + 2 + 3 + 4 + 1 + 2 + 3 + 4 +

G|-----5---5h7---5---5p4---4p3-----|
D|-0-0---0---0---0---0---0-0-----|
A|-----7-0-0-0-5-0-0-0-3-0-0-0-2-0-0-0-|
E|-----|
1 + 2 + 3 + 4 + 1 + 2 + 3 + 4 + 1 + 2 + 3 + 4 + 1 + 2 + 3 + 4 +

[Solo pt2]

G|-----5-5-3h5-----5-5-5-3h5-----|
D|-----5-5-3h5-----5-5-5-3h5-----|
A|-3-----3-3-----3-0-----|
E|-----3-----3-3-----3-3-|

```
1 + 2 + 3 + 4 + 1 + 2 + 3 + 4 + 1 + 2 + 3 + 4 + 1 + 2 + 3 + 4 +

G|-----7-7-5h7-----7-7-7-5h7-----|
D|-----7-7-5h7-----7-7-7-5h7-----|
A|-5-----5-5-----5-3-0-----0-0-----0-0-|
E|-----|
1 + 2 + 3 + 4 + 1 + 2 + 3 + 4 + 1 + 2 + 3 + 4 + 1 + 2 + 3 + 4 +

G|-----5-5-3h5-----5-5-5-3h5-----|
D|-----5-5-3h5-----5-5-5-3h5-----|
A|-3-----3-3-----3-0-----|
E|-----3-----3-3-----3-3-|
1 + 2 + 3 + 4 + 1 + 2 + 3 + 4 + 1 + 2 + 3 + 4 + 1 + 2 + 3 + 4 +

G|-----7-7-5h7-----7-7-7-5h7-----|
D|-----7-7-5h7-----|
A|-5-----5-5-----5-3-0-----0-0-0-0-0-0-|
E|-----3-3-3-3-|
1 + 2 + 3 + 4 + 1 + 2 + 3 + 4 + 1 + 2 + 3 + 4 + 1 + 2 + 3 + 4 +
```

[Chorus]

```
G|-----5-5-3h5-----5-5-5-3h5-----|
D|-----5-5-3h5-----5-5-5-3h5-----|
A|-3-----3-3-----3-0-----|
E|-----3-----3-3-----3-3-|
1 + 2 + 3 + 4 + 1 + 2 + 3 + 4 + 1 + 2 + 3 + 4 + 1 + 2 + 3 + 4 +

G|-----7-7-5h7-----7-7-7-5h7-----|
D|-----7-7-5h7-----7-7-7-5h7-----|
A|-5-----5-5-----5-3-0-----0-0-----0-0-|
E|-----|
1 + 2 + 3 + 4 + 1 + 2 + 3 + 4 + 1 + 2 + 3 + 4 + 1 + 2 + 3 + 4 +

G|-----5-5-3h5-----5-5-5-3h5-----|
D|-----5-5-3h5-----5-5-5-3h5-----|
A|-3-----3-3-----3-0-----|
E|-----3-----3-3-----3-3-|
1 + 2 + 3 + 4 + 1 + 2 + 3 + 4 + 1 + 2 + 3 + 4 + 1 + 2 + 3 + 4 +

G|-----7-7-5h7-----7-7-7-5h7-----|
D|-----|
A|-5-----5-5-----5-3-0-0-0-0-0-0-0-7-7-7-7-7-\-----|
E|-----|
1 + 2 + 3 + 4 + 1 + 2 + 3 + 4 + 1 + 2 + 3 + 4 + 1 + 2 + 3 + 4 +
```

[Outro]

```
G|-----|
D|-----|
A|----5---5h7---5---5p4---4p3---3p2---5---5h7---5---5p4---4p3---3p|
E|-0-0---0---0---0---0---0---0---0---0---0---0---0---0---0---|
1 + 2 + 3 + 4 + 1 + 2 + 3 + 4 + 1 + 2 + 3 + 4 + 1 + 2 + 3 + 4 +

G|-----|-----|
D|o-----o|-----|
A|o-2---5---5h7---5---5p4---4p3---3p2---5---5h7---5---5p4---4-3-0-3-o|-----|
E|---0---0---0---0---0---0---0---0---0---0---0---0---0---0---0---|-----|
1 + 2 + 3 + 4 + 1 + 2 + 3 + 4 + 1 + 2 + 3 + 4 + 1 + 2 + 3 + 4 +
```

| h Hummer-on
| p Pull-off

[Back to top of Hysteria - Muse](#)

I Want To Hold Your Hand - [The Beatles](#) (Chords)

[Chords version 3 from toomin \(rated 4.881000 / 2464 votes\)](#)

Tonality: G
Difficulty: novice
Tuning: Standard

Verse: 132 bpm, triplet:0, denominator:8, 8 measures

↓ ↓↑ ↓↑ ↓↑
1 & 2 & 3 & 4 &
□ □ □ □

Chorus: 132 bpm, triplet:0, denominator:8, 8 measures

↓ ↓ ↑ ↓ ↓ ↑
1 & 2 & 3 & 4 &
□ □ □ □

[Am](#): x02210
[B7](#): x21202
[C](#): x32010
[D](#): xx0232
[Dm7](#): xx0211
[Em](#): 022000
[G](#): 320003

[Intro]
[C](#) [C](#) [D](#) [C](#) [C](#) [D](#) [D](#)
(Oh yeah ...)

[Verse 1]
 [G](#) [D](#)
Oh yeah, I'll tell you something
[Em](#) [B7](#)
 I think you'll understand
 [G](#) [D](#)
When I say that something
[Em](#) [B7](#)
 I wanna hold your hand

[Chorus]
[C](#) [D](#) [G](#) [Em](#)
 I wanna hold your hand
[C](#) [D](#) [G](#)
 I wanna hold your hand

[Verse 2]
 [G](#) [D](#)
Oh please, say to me
[Em](#) [B7](#)
 You'll let me be your man
 [G](#) [D](#)
And please, say to me
[Em](#) [B7](#)
 You'll let me hold your hand

[Chorus]
[C](#) [D](#) [G](#) [Em](#)
 Now let me hold your hand
[C](#) [D](#) [G](#)
 I wanna hold your hand

[Bridge]
[Dm7](#) [G](#) [C](#) [Am](#)
 And when I touch you I feel happy inside
[Dm7](#) [G](#) [C](#)
 It's such a feeling that my love
[C](#) [C](#) [D](#) [C](#) [C](#) [D](#) [C](#) [C](#) [D](#)
I can't hide - I can't hide - I can't hide

[Verse 3]
 [G](#) [D](#)
Yeah, you, got that something
[Em](#) [B7](#)
 I think you'll understand
 [G](#) [D](#)
When I say that something
[Em](#) [B7](#)
 I wanna hold your hand

[Chorus]
[C](#) [D](#) [G](#) [Em](#)
 I wanna hold your hand
[C](#) [D](#) [G](#)
 I wanna hold your hand

[Bridge]
[Dm7](#) [G](#) [C](#) [Am](#)
 And when I touch you I feel happy inside
[Dm7](#) [G](#) [C](#)

It's such a feeling that my love
[C](#) [C](#) [D](#) [C](#) [C](#) [D](#) [C](#) [C](#) [D](#)
I can't hide - I can't hide - I can't hide

[Verse 4]
[G](#) [D](#)
Yeah, you got that something,
[Em](#) [B7](#)
I think you'll understand
[G](#) [D](#)
When I feel that something
[Em](#) [B7](#)
I wanna hold your hand

[Chorus]
[C](#) [D](#) [G](#) [Em](#)
I wanna hold your hand
[C](#) [D](#) [B7](#)
I wanna hold your hand
[C](#) [D](#) [C](#) [G](#)
I wanna hold your ha--and

[Back to top of I Want To Hold Your Hand - The Beatles](#)

Imagine - [John Lennon](#) (Chords)

[Chords version 1 from Unregistered \(rated 4.816120 / 5932 votes\)](#)

Tonality: C
Difficulty: Unknown
Tuning: Standard

Intro: 76 bpm, triplet:0, denominator:16, 16 measures

 x x x
↓ ↓ ↓ ↓ ↓ ↓ ↓ ↑ ↓
1 & 2 & 3 & 4 &
┌ ┌ ┌ ┌ ┌ ┌ ┌ ┌

Verse: 76 bpm, triplet:0, denominator:16, 32 measures

 x x x x x x x
↓ ↓ ↓ ↓ ↓ ↓ ↓ ↓ ↓ ↓ ↓ ↓ ↓ ↓ ↓ ↑ ↓
1 & 2 & 3 & 4 & 5 & 6 & 7 & 8 &
┌ ┌ ┌ ┌ ┌ ┌ ┌ ┌ ┌ ┌ ┌ ┌ ┌ ┌ ┌ ┌

Bridge: 76 bpm, triplet:0, denominator:8, 32 measures

 x x x x x x x x x x
↓ ↓ ↓ ↓ ↓ ↓ ↓ ↓ ↓ ↓ ↓ ↓ ↓ ↓ ↓ ↓
1 & 2 & 3 & 4 & 5 & 6 & 7 & 8 & 9 & 10& 11& 12& 13& 14& 15& 16&
┌ ┌ ┌ ┌ ┌ ┌ ┌ ┌ ┌ ┌ ┌ ┌ ┌ ┌ ┌ ┌

Chorus: 76 bpm, triplet:0, denominator:8, 8 measures

 x x x x
↓ ↓ ↓ ↓ ↓ ↓ ↓ ↓
1 & 2 & 3 & 4 &
┌ ┌ ┌ ┌

- [Am/E](#): 002210
- [C](#): x32010
- [C/G](#): 332010
- [Cadd9](#): x32030
- [Cmaj7](#): x32000
- [Dm7](#): xx0211
- [E](#): 022100
- [E7](#): 020100
- [F](#): 133211
- [F/C](#): x33211
- [G](#): 320003
- [G7](#): 320001

Tabbed by John_Lennon28@hotmail.com.
Edited by UG user maguri
John Lennon
Imagine (1971)
(Lennon)
From "Imagine"

[Intro]
[C](#) [Cmaj7](#) [F](#) [Cadd9](#)
e|-----|-----|-----|-----|
B|-----0---|-----0-|3---3---3---0---|-----0-|
G|0---0---0---0---|2---2---2---2h3--|0---0---0---0---|2---2---2---2h3--|
D|2---2---2---2---|3---3---3---|2---2---2---2---|3---3---3---|
A|--3---3---3---3-|-----|--3---3---3---3-|-----|

E|-----|--1---1---1-----|-----|--1---1---1-----|
 1 & 2 & 3 & 4 & 1 & 2 & 3 & 4 & 1 & 2 & 3 & 4 & 1 & 2 & 3 & 4 &

[Verse]

[Cadd9](#) [Cmaj7 F](#) [Cadd9](#)
 e|-----|-----|-----|-----|
 B|3---3---3---0---|-----0---|3---3---3---0---|-----0---|
 G|0---0---0---0---|2---2---2---2h3---|0---0---0---0---|2---2---2---2h3---|
 D|2---2---2---2---|3---3---3---3---|2---2---2---2---|3---3---3---3---|
 A|--3---3---3---3-|-----|--3---3---3---3-|-----|
 E|-----|--1---1---1-----|-----|--1---1---1-----|
 1 & 2 & 3 & 4 & 1 & 2 & 3 & 4 & 1 & 2 & 3 & 4 & 1 & 2 & 3 & 4 &

CHORDS and special voicings

C	x-3-2-0-1-0	G	3-x-0-0-0-3
Cmaj7	x-3-2-0-0-0	C/G	3-x-2-0-1-0 or 3-3-2-0-1-0
F	x-x-3-2-1-1	G7	3-x-0-0-3-1
Am/E	x-x-2-2-1-0	E	0-2-2-1-0-0
		E7	0-2-2-1-3-x

Dm7 x-x-0-2-1-1 (or Dm x-x-0-2-3-1)
 F/C x-3-x-2-1-1 (or Dm/C x-3-x-2-3-1)

All the C chords in the verses are actually Cadd9 (x-3-2-0-3-0).
 Use it for special flavour.

The Dm7 and F/C chords in the Bridges can also be played as
 regular Dm and Dm/C respectively (voicings: see above). Choose
 whatever sounds best to you.

[Intro]

| [C](#) [Cmaj7](#) | [F](#) |
 | [C](#) [Cmaj7](#) | [F](#) |

[Verse 1]

[C](#) [Cmaj7 F](#)
 Imagine there's no heaven
[C](#) [Cmaj7 F](#)
 It's easy if you try
[C](#) [Cmaj7 F](#)
 No hell below us
[C](#) [Cmaj7 F](#)
 Above us only sky

[Bridge 1]

[F](#) [Am/E](#) [Dm7](#) [F/C](#)
 Imagine all the people
[G](#) [C/G](#) [G7](#)
 Living for to - day a-hah

[Verse 2]

[C](#) [Cmaj7 F](#)
 Imagine there's no countries
[C](#) [Cmaj7 F](#)
 It isn't hard to do
[C](#) [Cmaj7 F](#)
 Nothing to kill or die for
[C](#) [Cmaj7 F](#)
 And no religion too

[Bridge 2]

[F](#) [Am/E](#) [Dm7](#) [F/C](#)
 Imagine all the people
[G](#) [C/G](#) [G7](#)
 Living life in peace - you-hou-hou-ou-ou

[Chorus]

[F](#) [G](#) [C](#) [Cmaj7](#) [E](#) [E7](#)
 You may say I'm a dreamer
[F](#) [G](#) [C](#) [Cmaj7](#) [E](#) [E7](#)
 But I'm not the only one
[F](#) [G](#) [C](#) [Cmaj7](#) [E](#) [E7](#)
 I hope some day you'll join us
[F](#) [G](#) [C](#)
 And the world will be as one

[Verse 3]

[C](#) [Cmaj7 F](#)
 Imagine no pos - sessions
[C](#) [Cmaj7 F](#)
 I wonder if you can
[C](#) [Cmaj7 F](#)

No need for greed or hunger

[C](#) [Cmaj7](#) [F](#)

A brotherhood of man

[Bridge 3]

[F](#) [Am/E](#) [Dm7](#) [F/C](#)

Imagine all the people

[G](#) [C/G](#) [G7](#)

Sharing all the world - you-hou-hou-ou

[Chorus]

[F](#) [G](#) [C](#) [Cmaj7](#) [E](#) [E7](#)

You may say I'm a dreamer

[F](#) [G](#) [C](#) [Cmaj7](#) [E](#) [E7](#)

But I'm not the only one

[F](#) [G](#) [C](#) [Cmaj7](#) [E](#) [E7](#)

I hope some day you'll join us

[F](#) [G](#) [C](#)

And the world will live as one

| h Hammer-on

| x Dead note

[Back to top of Imagine - John Lennon](#)

Imitation Of Life - [R.E.M.](#) (Chords)

[Chords version 1 from Unregistered \(rated 4.827460 / 267 votes\)](#)

Difficulty: Unknown

Tuning: Standard

[Am](#): x02210

[C](#): x32010

[D](#): xx0232

[Em](#): 022000

[G](#): 320003

Hi this is my first time tabbing so here goes!

Imitation of Life

REM

[Intro]

[Em](#) [C](#) [G](#) [Em](#) [Am](#) [C](#) [D](#)

[Verse]

[Em](#) [Am](#) [G](#) [D](#)

Charades, pop skill water hyacinth,

[Em](#) [Am](#) [G](#) [D](#) [C](#)

named by a poet. imitation of life

[Em](#) [Am](#) [G](#) [D](#) [Em](#)

like a koi in a frozen pond like a goldfish in a bowl

[Am](#) [G](#) [D](#) [C](#)

I dont want to hear you cry

[Chorus]

[G](#) [Em](#)

Thats sugarcane that tasted good

[Am](#) [C](#) [D](#)

thats cinnamon thats Hollywood

[G](#) [Em](#) [Am](#) [C](#) [D](#)

c'mon c'mon no one can see you try

[Verse 2]

[Em](#) [Am](#)

You want the greatest thing

[G](#) [D](#)

the greatest thing since bread came sliced.

[Em](#) [Am](#) [G](#) [D](#) [C](#)

You've got it all, you've got it sized.

[Em](#) [Am](#) [G](#)

like a friday fashion show teenager
[D](#) [Em](#)
freezing in the corner
[Am](#) [G](#) [D](#) [C](#)
trying to look like you dont try

[Chorus]

[G](#) [Em](#)
Thats sugarcane that tasted good
[Am](#) [C](#) [D](#)
thats cinnamon thats Hollywood
[G](#) [Em](#) [Am](#) [C](#) [D](#)
c'mon c'mon no one can see you try

[Middle 8]

[C](#) [D](#) [C](#) [D](#) [C](#)

[Chorus]

[G](#) [Em](#)
Thats sugarcane that tasted good
[Am](#) [C](#) [D](#)
thats freezing rain that's what you could
[G](#) [Em](#) [Am](#) [C](#) [D](#)
c'mon c'mon no one can see you try

[G](#) [Em](#)
This sugarcane, this lemonade
[Am](#) [C](#) [D](#)
this hurricane, i'm not afraid.
[G](#) [Em](#) [Am](#) [C](#) [D](#)
c'mon c'mon no one can see me cry

[G](#) [Em](#)
This lightning storm, this tidal wave
[Am](#) [C](#) [D](#)
this avalanche, i'm not afraid.
[G](#) [Em](#) [Am](#) [C](#) [D](#)
c'mon c'mon no one can see me cry

[Outro]

[G](#) [Em](#)
Thats sugarcane that tasted good
[Am](#) [C](#) [D](#)
thats who you are, thats what you could
[G](#) [Em](#) [Am](#) [C](#) [D](#)
c'mon c'mon no one can see you try

[G](#) [Em](#)
Thats sugarcane that tasted good
[Am](#) [C](#) [D](#)
thats who you are, thats what you could
[G](#) [Em](#) [Am](#) [C](#) [D](#)
c'mon c'mon no one can see you cry

[G](#) [Em](#)
[Am](#) [C](#) [D](#)

[G](#) [Em](#) [Am](#) [C](#) [D](#)
c'mon c'mon no

[Back to top of Imitation Of Life - R.E.M.](#)

Jimmy - [Moriarty](#) (Chords)

[Chords version 1 from teimuraz13 \(rated 4.703390 / 235 votes\)](#)

Capo: 1
Tonality: Bbm
Difficulty: Unknown
Tuning: Standard

[Am](#): x02210
[C](#): x32010
[E7](#): 020100
[Em](#): 022000
[F](#): 133211
[G](#): 320003

[Intro]
[Am](#) [C](#) [G](#) [F](#)

[Verse]
[Am](#) [C](#)
Jimmy won't you please come home
[G](#) [F](#)
Where the grass is green and the buffaloes roam
[Am](#) [C](#) [G](#)
Come see Jimmy your uncle Jim Your auntie Jimmie and
[F](#)
your cousin Jim
[Am](#) [C](#)
Come home Jimmy because you need a bath
[G](#) [F](#)
And your grandpa Jimmy is still gone daft

[Harmonica solo]
[Am](#) [C](#) [G](#) [Em](#) [E7](#)

[Verse]
[Am](#) [C](#)
Now there's buffalo Jim and buffalo Jim
[G](#) [F](#)
And Jim buffalo now didn't you know
[Am](#) [C](#)
Jim Jim Jimmy its your last cigarette
[G](#) [F](#)
But there's buffalo piss and it's all kind of wet
[Am](#) [C](#)
Jambo Jimmy you'd better hold your nose
[G](#) [F](#)
All roads lead to roam with the buffaloes

[Banjo + Harmonica solo]
[Am](#) [C](#) [G](#) [E7](#)

[Verse]
[Am](#) [F](#) [G](#) [Am](#)
And the Buffaloes used to say be proud of your name
[Am](#) [F](#) [G](#) [Am](#)
The Buffaloes used to say be what you are
[Am](#) [F](#) [G](#) [Am](#)
The Buffaloes used to say roam where you roam
[Am](#) [F](#) [G](#) [Am](#)
The Buffaloes used to say do what you do

[Harmonica solo]
[Am](#) [C](#) [G](#) [Am](#) 2x

[Verse]
[Am](#) [C](#)
Well you've gotta have a wash but you can't clean your name
[G](#) [F](#)
You're now called Jimmy you'll be Jimmy just the same
[Am](#) [C](#)
The keys are in a bag in a chest by the door
[G](#) [F](#)
One of Jimmy's friends has taken the floor

[Am](#) [C](#)
Jimmy won't you please come home
[G](#) [F](#)
Where the grass is green and the buffaloes roam
[Am](#) [C](#)
Dear old Jimmy you've forgotten you're young
[G](#) [F](#)
But you can't ignore the buffalo song

[Harmonica solo]
[Am](#) [C](#) [G](#) [E7](#)

[Verse]
[Am](#) [F](#) [G](#) [Am](#)
And the Buffaloes used to say be proud of your name
[Am](#) [F](#) [G](#) [Am](#)
The Buffaloes used to say be what you are
[Am](#) [F](#) [G](#) [Am](#)
The Buffaloes used to say roam where you roam
[Am](#) [F](#) [G](#) [Am](#)
The Buffaloes used to say do what you do
[Am](#) [F](#)
If you remember you're (unkown / a gnome / a Noam)

[G](#) [Am](#)
Buffaloland will be your home
[Am](#) [F](#)
If you remember you're (unkown / a gnome / a Noam)
[G](#) [Am](#)
Buffaloland will be your home

[Back to top of Jimmy - Moriarty](#)

Karma Police - [Radiohead](#) (Chords)

[Chords version 2 from Unregistered \(rated 4.892430 / 4734 votes\)](#)

Tonality: Am
Difficulty: novice
Tuning: Standard

Verse: 75 bpm, triplet:0, denominator:16, 16 measures

↓ ↓ ↓ ↓ ↑ ↓ ↓ ↓ ↑
1 & 2 & 3 & 4 &
└─┘ └─┘ └─┘ └─┘ └─┘ └─┘ └─┘

[Am](#): x02210
[Bm](#): x24432
[C](#): x32010
[C/B](#): x22010
[D](#): xx0232
[D/F#](#): 254232
[E](#): 022100
[Em](#): 022000
[F](#): 133211
[F#7](#): xx4320
[G](#): 320003
[G/F#](#): 220003

[Intro]
[Am](#) [D/F#](#) | [Em](#) [G](#) |
[Am](#) [F](#) | [Em](#) [G](#) |
[Am](#) [D](#) | [G](#) [G/F#](#) [C](#) [C/B](#) |
[Am](#) [Am](#) | [Bm](#) [D](#) |

[Verse 1]
[Am](#) [D/F#](#) [Em](#) [G](#) [Am](#)
Karma Police, arrest this man
[F](#) [Em](#) [G](#) [Am](#)
He talks in maths, he buzzes like a fridge
[D](#) [G](#) [C](#) [C/B](#) [Am](#) [Am](#) [Bm](#) [D](#)
He's like a detuned ra - di - o

[Verse 2]
[Am](#) [D/F#](#) [Em](#) [G](#) [Am](#)
Karma Police, arrest this girl
[F](#) [Em](#) [G](#) [Am](#)
Her hitler hairdo is making me feel ill
[D](#) [G](#) [C](#) [C/B](#) [Am](#) [Am](#) [Bm](#) [D](#)
And we have crashed her pa - rty

[Chorus]
[C](#) [D](#) [G](#) [F#7](#)
This is what you'll get
[C](#) [D](#) [G](#) [F#7](#)
This is what you'll get
[C](#) [D](#) [G](#)
This is what you'll get
[Bm](#) [C](#) [C](#) [Bm](#) [D](#)
When you mess with us

[Verse 3]
[Am](#) [D/F#](#) [Em](#) [G](#) [Am](#)
Karma Police, I've given all I can
[F](#) [Em](#) [G](#) [Am](#)
It's not enough, I've given all I can
[D](#) [G](#) [C](#) [C/B](#) [Am](#) [Am](#) [Bm](#) [D](#)
But we're still on the pay - roll

[Chorus]
[C](#) [D](#) [G](#) [F#7](#)
This is what you'll get
[C](#) [D](#) [G](#) [F#7](#)
This is what you'll get
[C](#) [D](#) [G](#)
This is what you'll get
[Bm](#) [C](#) [C](#) [Bm](#) [D](#)
When you mess with us

```
[Bridge]
Bm      D      G
  For a minute there
  D      G      D      E      E
I lost myself, I lost myself
Bm      D      G
  Phew, for a minute there
  D      G      D      E      E
I lost myself, I lost myself
```

```
[Instrumental]
| Bm D | G D |
| G D | E E |
```

```
[Bridge]
Bm      D      G
  For a minute there
  D      G      D      E      E
I lost myself, I lost myself
Bm      D      G
  Phew, for a minute there
  D      G      D      E      E
I lost myself, I lost myself
```

```
[Outro]
| Bm D | G D |
| G D | E E |
(x3)
```

[Back to top of Karma Police - Radiohead](#)

Kashmir - [Led Zeppelin](#) (Tab)

[From songsterr.com](#)
Capo: 0
Difficulty: VERY_EASY
[Back to top of Kashmir - Led Zeppelin](#)

La Corrida - [Francis Cabrel](#) (Chords)

[Chords version 1 from coleclarkFL1A \(rated 4.665030 / 157 votes\)](#)
Difficulty: novice
Tuning: Standard

- A: x02220
- Asus2: x02200
- Asus4: x00230
- Bbsus2: x13311
- Bbsus2/F: 113311
- C: x32010
- C/F: xx3010
- Csus2: x30013
- Dm: xx0231
- Dm/F: xx3231
- Dsus2: xx0230
- Dsus4: xx0233
- F: 133211

Album: Samedi soir sur la terre (1994)
<https://www.qwant.com/?q=cabrel%20la%20corrida&t=videos&o=0:6ec459e82f192bf1593e8b8fe8824e54>

- * Intro chords are arpeggiated, and have an F bass (use your thumb).
- * For the instrumental parts and the chorus, you can use one of these riffs:

```
(Riff v1)
      Dm      F
e|---1--1--3/-5--3-----3-----5--3-----1-----|
B|---3--3-----6-----6-----1-----|
G|---2--2-----2-----|
D|---0--0-----3-----|
A|-----3-----|
E|-----1-----|
  1 & 2 & 3 & 4 & 1 & 2 & 3 & 4

      C      Bbsus2
e|---0--0--1/-3--1--0-----1-----|
B|---1--1-----1-----|
G|---0--0-----3-----|
D|---2--2-----3-----|
A|---3--3-----1-----|
E|-----|
```

1 & 2 & 3 & 4 & 1 & 2 & 3 & 4

(Riff v2)

e|-----|
B|--8/10--8--6--8--6--8/10-8---6-----6/8--6---5---3--|
G|-----|
D|--8/10--8--7--8--7--8/10-8---7-----7/8--7---5---3--|
A|-----|
E|-----|

[Intro]

(orchestra)

e|-----|
B|-----|
G|-----7~-----|
D|-----7-10~-7-----|
A|-----8--10--7-----10~-8-7-----|
E|--10-----10--|

(arpeggiate)

[Dm/F](#)

[Dm/F](#)

Depuis le temps que je patiente

[F](#)

dans cette chambre noire

[C/F](#)

J'entends qu'on s'amuse et qu'on chante

[Bbsus2/F](#)

Au bout du couloir;

[Dm/F](#)

Quelqu'un a touché le verrou

[F](#)

Et j'ai plongé vers le grand jour

[C/F](#)

J'ai vu les fanfares, les barrières

[Bbsus2/F](#)

Et les gens autour

[Instrumental]

[Dm](#) [F](#) [C](#) [Bbsus2](#)

[Verses]

[Dm](#)

Dans les premiers moments j'ai cru

[F](#)

Qu'il fallait seulement se défendre

[C](#)

Mais cette place est sans issue

[Bbsus2](#)

Je commence à comprendre

[Dm](#)

Ils ont refermé derrière moi

[F](#)

Ils ont eu peur que je recule

[C](#)

Je vais bien finir par l'avoir

[Bbsus2](#)

Cette danseuse ridicule...

[Chorus]

[Dm](#) [F](#) [C](#) [Bbsus2](#)

Est-ce que ce monde est sérieux?

[Dm](#) [F](#) [C](#) [Bbsus2](#)

Est-ce que ce monde est sérieux?

[Verses]

[Dm](#)

Andalousie je me souviens

[F](#)

Les prairies bordées de cactus

[C](#)

Je ne vais pas trembler devant

[Bbsus2](#)

Ce pantin, ce minus!

[Dm](#)

Je vais l'attraper, lui et son chapeau

[F](#)

Le faire tourner comme un soleil

[C](#)

Ce soir la femme du torero

[Bbsus2](#)

Dormira sur ses deux oreilles

[Chorus]

[Dm](#) [F](#) [C](#) [Bbsus2](#)

Est-ce que ce monde est sérieux?

[Dm](#) [F](#) [C](#) [Bbsus2](#)

Est-ce que ce monde est sérieux?

[Bridge]

[Bbsus2](#) [Csus2](#)

J'en ai poursuivi des fantômes

[Dm](#) [Dsus2](#) [Dsus4](#)

Presque touché leurs ballerines

[Dm](#) [Bbsus2](#)

Ils ont frappé fort dans mon cou

[A](#) [Asus4](#) [A](#) [Asus4](#) [Asus2](#)

Pour que je m'incline

[A](#) [Bbsus2](#)

Ils sortent d'où ces acrobates

[Csus2](#) [Dm](#) [Dsus2](#) [Dsus4](#)

Avec leurs costumes de papier?

[Dm](#) [Bbsus2](#)

J'ai jamais appris à me battre

[Csus2](#)

Contre des poupées

[Bbsus2](#) [Csus2](#)

[Instrumental]

[Dm](#) [F](#) [C](#) [Bbsus2](#)

[Verses]

[Dm](#)

Sentir le sable sous ma tête

[F](#)

C'est fou comme ça peut faire du bien

[C](#)

J'ai prié pour que tout s'arrête

[Bbsus2](#)

Andalousie je me souviens

[Dm](#)

Je les entends rire comme je râle

[F](#)

Je les vois danser comme je succombe

[C](#)

Je pensais pas qu'on puisse autant

[Bbsus2](#)

S'amuser autour d'une tombe

[Chorus]

[Dm](#) [F](#) [C](#) [Bbsus2](#)

Est-ce que ce monde est sérieux?

[Dm](#) [F](#) [C](#) [Bbsus2](#)

Est-ce que ce monde est sérieux?

[Outro]

[Dm](#)

Si, si hombre, hombre Baila baila

[F](#)

Hay que bailar de nuevo

[C](#) [Bbsus2](#)

Y mataremos otros

[Dm](#) [F](#)

Otras vidas, otros toros

[C](#) [Bbsus2](#)

Y mataremos otros

[Dm](#) [F](#)

Venga, venga a bailar...

[C](#) [Bbsus2](#)

Y mataremos otros

[Dm](#) [F](#) [C](#) [Bbsus2](#)

(fading)

[Dm](#) [F](#) [C](#) [Bbsus2](#)

Le le le Oh oh oh...

[Back to top of La Corrida - Francis Cabrel](#)

Led Zeppelin - Black Dog - [Riff](#) (Tab)

[Tab from tabs4acoustic.com](#)

Difficulty: Unknown

No strumming content No tab content[Back to top of Led Zeppelin - Black Dog - Riff](#)

Let It Be - [The Beatles](#) (Chords)

[Chords version 1 from Unregistered \(rated 4.710850 / 4899 votes\)](#)

Tonality: C

Difficulty: novice

Tuning: Standard

All: 76 bpm, triplet:0, denominator:8, 8 measures

>
>
↓ ↓ ↑ ↓ ↓ ↑
1 & 2 & 3 & 4 &
└ └ └ └

[Am](#): x02210
[Bb](#): x13331
[C](#): x32010
[C/E](#): 032010
[C/G](#): 332010
[Dm](#): xx0231
[F](#): 133211
[F/A](#): x03211
[F6](#): 153211
[Fmaj7](#): xx3210
[G](#): 320003

[Verse 1]

[C](#) [G](#) [Am](#) [Fmaj7](#) [F6](#)
When I find myself in times of trouble, Mother Mary comes to me
[C](#) [G](#) [F](#) [C/E](#) [Dm](#) [C](#)
Speaking words of wisdom, let it be
[C](#) [G](#) [Am](#) [Fmaj7](#) [F6](#)
And in my hour of darkness, She is standing right in front of me
[C](#) [G](#) [F](#) [C/E](#) [Dm](#) [C](#)
Speaking words of wisdom, Let it be

[Chorus]

[Am](#) [C/G](#) [F](#) [C](#)
Let it be, let it be, let it be, let it be
[C](#) [G](#) [F](#) [C/E](#) [Dm](#) [C](#)
Whisper words of wisdom, let it be

[Verse 2]

[C](#) [G](#) [Am](#) [Fmaj7](#) [F6](#)
And when the broken hearted people, Living in the world agree
[C](#) [G](#) [F](#) [C/E](#) [Dm](#) [C](#)
There will be an answer, let it be
[C](#) [G](#) [Am](#) [Fmaj7](#) [F6](#)
For though they may be parted, There is still a chance that they may see
[C](#) [G](#) [F](#) [C/E](#) [Dm](#) [C](#)
There will be an answer, let it be

[Chorus]

[Am](#) [C/G](#) [F](#) [C](#)
Let it be, let it be, let it be, let it be
[C](#) [G](#) [F](#) [C/E](#) [Dm](#) [C](#)
There will be an answer, let it be
[Am](#) [C/G](#) [F](#) [C](#)
Let it be, let it be, let it be, let it be
[C](#) [G](#) [F](#) [C/E](#) [Dm](#) [C](#)
Whisper words of wisdom, let it be

[Instrumental]

[F](#) [C/E](#) [Dm](#) [C](#) [Bb](#) [F/A](#) [G](#) [F](#) [C](#) x2

[Solo]

[C](#) [G](#) [Am](#) [F](#) [C](#) [G](#) [F](#) [C](#) x2

[Chorus]

[Am](#) [C/G](#) [F](#) [C](#)
Let it be, let it be, let it be, let it be
[C](#) [G](#) [F](#) [C/E](#) [Dm](#) [C](#)
Whisper words of wisdom, let it be

[Verse 3]

[C](#) [G](#)
And when the night is cloudy,
[Am](#) [Fmaj7](#) [F6](#)
There is still a light that shines on me
[C](#) [G](#) [F](#) [C/E](#) [Dm](#) [C](#)
Shine on till tomorrow, let it be

[C](#) [G](#) [Am](#) [Fmaj7](#) [F6](#)
I wake up to the sound of music, Mother Mary comes to me
[C](#) [G](#) [F](#) [C/E](#) [Dm](#) [C](#)
Speaking words of wisdom, let it be

[Chorus]
[Am](#) [C/G](#) [F](#) [C](#)
Let it be, let it be, let it be, let it be
[C](#) [G](#) [F](#) [C/E](#) [Dm](#) [C](#)
Whisper words of wisdom, let it be

[Outro]
[F](#) [C/E](#) [Dm](#) [C](#) [Bb](#) [F/A](#) [G](#) [F](#) [C](#)
[Back to top of Let It Be - The Beatles](#)

Let It Be - [The Beatles](#) (Chords)

[Chords version 2 from Unregistered \(rated 4.787870 / 1037 votes\)](#)
Tonality: C
Difficulty: Unknown
Tuning: Standard

All: 72 bpm, triplet:0, denominator:8, 8 measures
↓ ↓ ↑ ↓ ↓ ↑
1 & 2 & 3 & 4 &
□ □ □ □

[Am](#): x02210
[Am7](#): x02010
[C](#): x32010
[D](#): xx0232
[E](#): 022100
[F](#): 133211
[G](#): 320003

Let It Be
Written and performed by: The Beatles

[Verse 1]
[C](#) [G](#) [Am](#) [Am7](#) [F](#)
When I find myself in times of trouble, Mother Mary comes to me
[C](#) [G](#) [F](#) (Hit [E](#) note on [D](#) string)(Hit [D](#) String) [C](#)
Speaking words of wisdom, let it be
[C](#) [G](#) [Am](#) [Am7](#) [F](#)
And in my hour of darkness, She is standing right in front of me
[C](#) [G](#) [F](#) (Hit [E](#) note on [D](#) string)(Hit [D](#) String) [C](#)
Speaking words of wisdom, Let it be

[Chorus]
[Am](#) [G](#) [F](#) [C](#)
Let it be, let it be, let it be, let it be
[C](#) [G](#) [F](#) (Hit [E](#) note on [D](#) string)(Hit [D](#) String) [C](#)
Whisper words of wisdom, let it be

[Verse 2]
[C](#) [G](#) [Am](#) [Am7](#) [F](#)
And when the broken hearted people, Living in the world agree
[C](#) [G](#) [F](#) (Hit [E](#) note on [D](#) string)(Hit [D](#) String) [C](#)
There will be an answer, let it be
[C](#) [G](#) [Am](#) [Am7](#) [F](#)
But though they may be parted, There is still a chance that they will see
[C](#) [G](#) [F](#) (Hit [E](#) note on [D](#) string)(Hit [D](#) String) [C](#)
There will be an answer, let it be

[Chorus]
[Am](#) [G](#) [F](#) [C](#)
Let it be, let it be, let it be, let it be
[C](#) [G](#) [F](#) (Hit [E](#) note on [D](#) string)(Hit [D](#) String) [C](#)
There will be an answer, let it be
[Am](#) [G](#) [F](#) [C](#)
Let it be, let it be, let it be, let it be
[C](#) [G](#) [F](#) (Hit [E](#) note on [D](#) string)(Hit [D](#) String) [C](#)
Whisper words of wisdom, let it be

[Solo] (see below another version)
e|-----|
B|-----|
G|-----|
D|-----5--7h5-----|
A|-----3--3--3/7/5--3--5--5-----3h5--5/7-----7h5--3---|
E|-----3h5-----|

```

e|-----|
B|-----8-----|
G|-----5--7/9-----9/7--5--7--5-----|
D|-----5--5-----5--7-----7--5-----|
A|--/7-----7-----7--5--3-----|
E|-----|

```

```

e|-----|
B|-----8--10--8-----|
G|-----/9--7--5--7-----9-----9--7--5-----|
D|-----/7--5-----7--5--7-----|
A|--/7--3-----|
E|-----|

```

```

e|-----8-----/12--10--8-----|
B|-----10--8-----10-----|
G|-----5--/9-----9-----|
D|--5--7-----|
A|-----|
E|-----|

```

```

e|-----|
B|--8-----10h8-----|
G|-----9-----9h7--5h7--5-----|
D|-----|
A|-----|
E|-----|

```

[Chorus]

Am G F C
Let it be, let it be, let it be, let it be
C G F (Hit E note on D string)(Hit D String) C
Whisper words of wisdom, let it be

[Verse 3]

C G Am Am7 F
And when the night is cloudy, there is still a light that shines on me
C G F (Hit E note on D string)(Hit D String) C
Shine on till tomorrow, let it be
C G Am Am7 F
I wake up to the sound of music, Mother Mary comes to me
C G F (Hit E note on D string)(Hit D String) C
Speaking words of wisdom, let it be

[Chorus]

Am G F C
Let it be, let it be, let it be, let it be
C G F (Hit E note on D string)(Hit D String) C
Whisper words of wisdom, let it be
Am G F C
Let it be, let it be, let it be, let it be
C G F (Hit E note on D string)(Hit D String) C
Whisper words of wisdom, let it be

That's right, BOTH SOLOS! And they're right.
Listen to the songs for timing. Rock on...

[Solo #2]

```

e|-----|
B|-----|
G|--5--5-----5--7b--7br--5--|
D|---5h7--5-----5--5-----5--5h7-----|
A|-----7\5--3--3/7-----7-----|
E|-----|

```

```

e|-----8-----5-----|
B|-----5-----|
G|--7/9-----9\7--5h7--7b--7br--5-----|
D|-----7h5--7h5-----|
A|-----7\5--3h5--3-----|
E|-----|

```

```

e|-----8--10b--|
B|-----8-----8-----8--10--8h10-----|
G|-----5--5-----5--7/9-----7/9-----7/9-----|
D|---5h7-----7-----|
A|-----|
E|-----|

```

```

e|--10br--8h10--8--8--15b-----|
B|-----15br--13--15--15br--13h15--13--|
G|-----|
D|-----|

```

A|-----|
E|-----|

- | x Dead note
- | h Hammer-on
- | p Pull-off
- | r Release
- | b Bend
- | br Bend release
- | / Slide up
- | \ Slide down
- | ~ Vibrato

[Back to top of Let It Be - The Beatles](#)

Losing My Religion - [R.E.M.](#) (Chords)

[Chords version 1 from Geldof the Grey \(rated 4.827130 / 2934 votes\)](#)

Tonality: Am
Difficulty: Unknown
Tuning: Standard

Intro: 126 bpm, triplet:0, denominator:8, 16 measures

↓ ↓ ↑ ↓ ↑ ↑ ↑ ↓ ↑ ↓ ↑
1 & 2 & 3 & 4 & 5 & 6 & 7 & 8 &
□ □ □ □ □ □ □ □

Main Verse pattern: 126 bpm, triplet:0, denominator:8, 16 measures

↓ ↓ ↑ ↓ ↑ ↑ ↑ ↓ ↓ ↑ ↑
1 & 2 & 3 & 4 & 5 & 6 & 7 & 8 &
□ □ □ □ □ □ □ □

Verse variation (from Dm): 126 bpm, triplet:0, denominator:8, 16 measures

↓ ↓ ↑ ↓ ↓ ↑ ↑ ↓ ↓ ↑ ↑
1 & 2 & 3 & 4 & 5 & 6 & 7 & 8 &
□ □ □ □ □ □ □ □

- [Am](#): x02210
- [Am/B](#): x22210
- [Am/C](#): x32210
- [Am/D](#): xx0210
- [C](#): x32010
- [Dm](#): xx0231
- [Em](#): 022000
- [F](#): 133211
- [G](#): 320003

[Intro]

[F](#) [Dm](#) [G](#) [Am](#) [Am/B](#) [Am/C](#) [Am/D](#) [Am](#)
[F](#) [Dm](#) [G](#) [Am](#) [G](#)

[Verse 1]

[Am](#) [Em](#)
Oh, life is bigger
It's bigger than you
[Am](#)
And you are not me.
[Em](#)
The lengths that I will go to,
[Am](#) [Em](#)
The distance in your eyes,
[Dm](#)
Oh no, I've said too much,
[G](#)
I set it up.

[Chorus]

[Am](#)
That's me in the corner,
[Em](#)
That's me in the spotlight
[Am](#)
Losing my religion.
[Em](#)

Trying to keep up with you.
And I don't know if I can do it.
Oh no, I've said too much,
I haven't said enough.

[Bridge]

I thought that I heard you laughing,
I thought that I heard you sing.
I think I thought I saw you try.

[Verse 2]

Every whisper of every waking hour
I'm choosing my confessions,
Trying to keep an eye on you
Like a hurt lost and blinded fool, fool
Oh no, I've said too much,
I set it up.

[Verse 3]

Consider this, consider this,
The hint of a century,
Consider this: the slip
That brought me to my knees failed.
What if all these fantasies
Come flailing around?
Now I've said too much.

[Bridge]

I thought that I heard you laughing,
I thought that I heard you sing.
I think I thought I saw you try.

[Link]

-12-12-12-10-10-10-10-10-8-8-5-5-5-5-|
B|-----|
G|-----|
D|-----|
A|-----|
E|-----|

-12-12-12-10-10-10-10-10-8-8-5-5-5-5-|
B|-----|
G|-----|
D|-----|
A|-----|
E|-----|

But that was just a dream,

[C](#) [Dm](#)
That was just a dream.

[Chorus]

[Am](#)
That's me in the corner,
[Em](#)
That's me in the spotlight
[Am](#)
Losing my religion.
[Em](#)
Trying to keep up with you.
[Am](#) [Em](#)
And I don't know if I can do it.
[Dm](#)
Oh no, I've said too much,
[G](#)
I haven't said enough.

[Bridge]

[G](#) [F](#)
I thought that I heard you laughing,
[Dm](#) [G](#) [Am](#) [Am/B](#) [Am/C](#) [Am/D](#)
I thought that I heard you sing.
[Am](#) [F](#) [Dm](#) [G](#) [Am](#) [Am/B](#) [Am/C](#) [Am/D](#) [Am](#)
I think I thought I saw you try.
[F](#) [Dm](#) [G](#)
But that was just a dream,
[Am](#) [Am/B](#) [Am/C](#) [Am/D](#) [Am](#)
Try, cry, why, try.
[F](#) [Dm](#) [G](#) [Am](#) [G](#)
That was just a dream, just a dream, just a dream, dream.

[Outro]

[Am](#)
e|-12-12-12-12-12-12-12-12-|
B|-----|
G|-----| x7
D|-----|
A|-----|
E|-----|

e|-12-10-----10-----|-----|
B|-----13-10----13-10-13-|-10-----|
G|-----|-----|
D|-----|-----|
A|-----|-----|
E|-----|-----|

[Back to top of Losing My Religion - R.E.M.](#)

Losing My Religion - [R.E.M.](#) (Tab)

[Tab version 1 from Unregistered \(rated 4.847940 / 93 votes\)](#)

Difficulty: Unknown

For the latest collection of R.E.M. chords & tab, go to
<http://www.uark.edu/~cbray/rem/>

If you have any corrections or additions to this file, please email them
to cbray@comp.uark.edu
#

LOSING MY RELIGION

F	xx3211	Em	022000
Fsus2	xx3011	Em(II)	x79987
G	320033	Ebm	x68876
Am	x02210	C	x32010
Am(II)	xxx210	Dm	xx0231

e|-10-12-10----|
B|-----10-|
G|-----|
D|-----|

A|-----|
E|-----|

F / F F Fsus2 / F / F / F G G G
e|-1-----1--1--1-----1-|-----1-----1--3-----3--3-|
B|-1-----1--1--1-----1-|-----1-----1--3-----3--3-|
G|-2-----2--2--0-----2-|-----2-----2--0-----0--0-|
D|-3-----3--3--3-----3-|-----3-----3--0-----0--0-|
A|-----|-----2-----2--2-|
E|-----|-----3-----3--3-|

Am AmII AmII AmII AmII AmII
e|-0-----0-----0-|-----0-----0--0-----|
B|-1-----1-----1-|-----1-----1--1-----|
G|-2-----2-----2-|-----2-----2--2-----|
D|-2-----|-----|
A|-0-----|-----|
E|-----|-----|

F / F F Fsus2 F / F F G G Am
e|-1-----1--1--1-----1-|-----1-----1--3-----3--0-|
B|-1-----1--1--1-----1-|-----1-----1--3-----3--1-|
G|-2-----2--2--0-----2-|-----2-----2--0-----0--2-|
D|-3-----3--3--3-----3-|-----3-----3--0-----0--2-|
A|-----|-----2-----2--0-|
E|-----|-----3-----3-----|

Am Am Am Am G
e|-0-----0-----0--0-----3-|
B|-2-----2-----2--2-----3-|
G|-2-----2-----2--2-----0-|
D|-1-----1-----1--1-----0-|
A|-0-----0-----0--0-----2-|
E|-----|-----3-|

Am Em
Oh life is bigger, it's bigger than you.
Am Em
And you are not me, the lengths that I will go to.
Am
The distance in your eyes.
Em Em(II) Ebm Dm G
Oh no, I've said too much, I've said enough.
Am Em
That's me in the corner, That's me in the spot light,
Am Em
Losing my religion. Trying to keep up with you.
Am
And I don't know if I can do it.
Em Em(II) Ebm Dm G
Oh no, I've said too much, I haven't said enough.
F Fsus2
I thought that I heard you laughing.
F G Am Am(II)
I thought that I heard you sing.
F Fsus2 F G Am
I think I thought I saw you try.
G Am
Every whisper,
Em Am
Every waking hour, I'm choosing my confessions.
Em
Trying to keep eye on you.
Am
Like a hurt lost and blinded fool, fool.
Em Dm G
Oh no, I've said too much. I said enough.
Am Em
Consider this, consider this hint of the century.
Am Em
Consider this, the slip, that brought me to my knees pale.
Am Em
What if all these fantasies come flaming aground.
Em(II) Dm G
Now I've said too much.
F Fsus2
I thought that I heard you laughing.
F G Am Am(II)
I thought that I heard you sing.
F Fsus2 F G Am G
I think I thought I saw you try.

[Interlude]

```
e|-----12--12--12--10--10--10--10--10--8--8--8--5--5--5--5--5-----|
B|-----|
G|-----|
D|-----|
A|-----|
E|-----|
```

```
C                Am
That was just a dream.
C                /                C                Am
    That was just a dream.    That's me in the corner.
                Em                Am
That's me in the spot light, losing my religion.
                Em                Am
Trying to keep up with you.    And I don't know if I can do it.
Em                Em(II) Ebm Dm
    Oh no, I've said    too    much.
                G
I haven't said enough.
                F Fsus2
I thought that I heard you laughing.
F                G                Am    Am(II)
I thought that I heard you sing.
F                Fsus2 F    G    Am(II)
I think I thought I saw    you try.
F                Fsus2 F    G Am    Am(II)
But that was just a dream,    try, cry, why try.
F                Fsus2 F    G    Am    G    /
That was just a dream,    just a dream, just a dream, dream.
```

[Outro]

```
Am
v        v
e|-12-12-12-12-12-12-12-12-|-12-10-----10-----|
B|-----|-----13-10----13-10-13-10-|
G|-----|-----|
D|-----|-----|
A|-----|-----|
E|-----|-----|
(Play the first measure 7 times)
```

Losing My Religion

(Mandolin arranged for Guitar)

From: Grnliterm@aol.com

F	xx3211	Em	022000
Fsus2	xx3011	Em(II)	x79987
G	320033	Ebm	x68876
Am	x02210	C	x32010
Am(II)	xxx210	Dm	xx0231

The tab is for the mandolin part not the acousitic guitar part(but the chords are at the top of this page) The chords above the tab refer to the acoustic guitar and not to the mandolin parts, the reason I put them is for a reference to when you play what. Also I am too lazy to write all the parts eveytime they appear because there's a lot of repeating. Okay now that the explanation is done,

[Intro]

```
e|--10--12--10-----|
B|-----10--|
G|-----|
D|-----|
A|-----|
E|-----|
```

[Part one]

```
F                Fsus2    F                G                Am                Am(II)
e|-----|-----12--10--12--10-----|-----|
B|--10--10--10--8-----10--|--10-----10--|--10--10--10--10--|
G|--10--10--10--10--10--|--10-----|---9---9---9---7--9--|
```

	F	Fsus2	F
e -----12--10--12--10-----	-----		
B --10-----10--	--10--10-10--8-----10--		
G --9-----	--10--10-10--10-----10--		
D --10-----	--10--10-10--10-----10--		
A -----	-----		
E -----	-----		

[Part two]

[illegible]

Em	
e	--12---12---12---12---12---12--- --12--12--12--12--12--12--12--
B	--12---12---10--12---12---12--- --12--12--12--10--12--12--12--
G	--12--12--12--12--12---12--- --12--12--12--12--12--12--12--
D	----- -----
A	----- -----
e	----- -----

	Em(II)	Ebm
e --12--12--12--12--12-- --12--12--12--12--12--12--12--		
B --12--12--10--12--12-- --12--12--12--10--12--12--12--		
G --12--12--12--12--12-- --12--12--12--12--12--12--12--		
D ----- -----		
A ----- -----		
e ----- -----		

[Part 2 ending]

[Verses]

[Interlude]

Am
That was just a dream.
C / C Am
That was just a dream. That's me in the corner.
Em Am
That's me in the spot light, losing my religion.

[Intro]

Am
e|-12-12-12-12-12-12-12-|-12-10-----10-----|
B|-----13-10----13-10-13-10-|
G|-----|-----|
D|-----|-----|
A|-----|-----|
E|-----|-----|
(Play the first measure 7 times guitar stops after 1st measure)

[Fill 1]

e|-----|
B|-----10--8-----|
G|-----7--9-----9--7--|
D|--10-----|
A|-----|
e|-----|

[Fill 2]

e|--15--15--15--10--12--12-----|
B|--15--15--15-----10-|
G|--16--16--16-----|
D|--17--17--17-----|
A|-----|
e|-----|

[Fill 3]

e|-----|
B|--8-----10--8-----|
G|--7-----7--9-----9--7--|
D|--9--10-----|
A|-----|
e|-----|

*Remember:
Every verse is part two of the tab
The chorus is part one

[Back to top of Losing My Religion - R.E.M.](#)

Losing My Religion - [Rem](#) (Tab)

[Version from guitaretab.com \(rated 4.1 / 188 votes\)](#)

Difficulty: Unknown

Ok I know that everybody have different version for this song but this tab is the way to play it. I pass a complete month on it to get every note.

#-----Please Note-----#
#--This tab is only for private study or research.-----#
#--Copyright have been placed on this file.-----#
#--Not from a tab book-----#

Chords list: F-G-Am-Em-Dm-C-G(II)
Chords diagram;

F	G	G(II)	Am	Em	Dm	C
e --1--	e --3--	e --3--	e --0--	e --0--	e --5--	e --0--
b --1--	b --3--	b --3--	b --1--	b --0--	b --6--	b --1--
g --2--	g --4--	g --0--	g --2--	g --0--	g --7--	g --0--
D --3--	D --5--	D --0--	D --2--	D --2--	D --7--	D --2--
A --3--	A --5--	A --2--	A --0--	A --2--	A --5--	A --3--
E --X--	E --X--	E --3--	E --X--	E --0--	E --X--	E --0--

Intro

F	G	Am
e --10--12--10-----8--	--10--12--10-----8--	
b -----10-----	-----10-----	
g -----	-----	
D -----	-----	
A -----	-----	
E -----	-----	

```

F      G      Am      G(II)
e|--10--12--10-----8--|--10--12--10-----8--|
b|-----10-----|-----10-----|
g|-----|-----|
D|-----|-----|
A|-----|-----|
E|-----|-----|

```

Guitar pass

```

e|-----5--3-----|
b|-----5-----3--|
g|--5--7-----|
D|-----|
A|-----|
E|-----|

```

```

      Am      Em
Oh life is bigger, it's bigger than you.
      Am      Em
And you are not me, the lengths that I will go to.
      Am
The distance in your eyes.
Em      Dm      G
Oh no, I've said too much, I've said enough.

```

#Guitar pass#

```

      Am      Em
That's me in the corner, That's me in the spot light,
      Am      Em
Losing my religion. Trying to keep up with you.
      Am
And I don't know if I can do it.
Em      Dm      G
Oh no, I've said too much, I haven't said enough.

```

#You do the intro note here#

```

      F
I thought that I heard you laughing.
F      G      Am
I thought that I heard you sing.
      F      G      Am      G(II)
I think I thought I saw you try.

```

#Guitar pass#

```

      Am
Every whisper,
      Em      Am
Every waking hour, I'm choosing my confessions.
      Em
Trying to keep eye on you.
      Am
Like a hurt lost and blinded fool, fool.
Em      Dm      G
Oh no, I've said too much. I said enough.

```

#Guitar pass#

```

      Am      Em
Consider this, consider this hint of the century.
      Am      Em
Consider this, the slip, that brought me to my knees pale.
Am      Em
What if all these fantasies come flaming aground.
      Dm      G
Now I've said too much.

```

#You do the intro note here#

```

      F
I thought that I heard you laughing.

```

F G Am
I thought that I heard you sing.
F G Am G
I think I thought I saw you try.

Interlude
C Am
e|--12--12--12--10--10--10--10--10--8--8--8--5--5--5--5--5--|
b|-----|
g|-----|
D|-----|
A|-----|
E|-----|

C Am
e|--12--12--12--10--10--10--10--10--8--8--8--5--5--5--5--5--|
b|-----|
g|-----|
D|-----|
A|-----|
E|-----|

C Am
That's was just dream
e|--12--12--12--10--10--10--10--10--8--8--8--5--5--5--5--5--|
b|-----|
g|-----|
D|-----|
A|-----|
E|-----|

C Am
That's was just a dream That's me in the corner
e|--12--12--12--10--10--10--10--10-----5--3-----|
b|-----5-----3-----|
g|-----5--7-----|
D|-----|
A|-----|
E|-----|

Em Am
That's me in the spot light, losing my religion.
Em Am
Trying to keep up with you. And I don't know if I can do it.
Em Dm
Oh no, I've said too much.
G
I haven't said enough.

#You do the intro note until the outro#

F
I thought that I heard you laughing.
G Am
I thought that I heard you sing.
F G Am
I think I thought I saw you try.
F G Am
But that was just a dream, try, cry, why try.
F G Am G(II) G(II)
That was just a dream, just a dream, just a dream, dream.

Outro
e|--12--12--12--12--12--12--12--12--|
b|-----|
g|-----|
D|-----|
A|-----|
E|-----|

e|--12--12--12--12--12--12--12--12--|
b|-----|
g|-----|
D|-----|
A|-----|
E|-----|

e|--12--12--12--12--12--12--12--12--|
b|-----|
g|-----|
D|-----|
A|-----|
E|-----|

e|--12--12--12--12--12--12--12--12--|
b|-----|
g|-----|
D|-----|
A|-----|
E|-----|

e|--12--12--12--12--12--12--12--12--|
b|-----|
g|-----|
D|-----|
A|-----|
E|-----|

e|--12--12--12--12--12--12--12--12--|
b|-----|
g|-----|
D|-----|
A|-----|
E|-----|

e|--12--12--12--12--12--12--12--12--|
b|-----|
g|-----|
D|-----|
A|-----|
E|-----|

e|--12--10-----10-----|
b|-----13--10-----13--10--13--10v--|
g|-----|
D|-----|
A|-----|
E|-----|

X=don't play
v=vibrato

Here's is the complete losing My Religion Tab have fun
For any comment;
sinhart@gmail.com

[Back to top of Losing My Religion - Rem](#)

Losing My Religion - [Rem](#) (Tab)

[Version from guitaretab.com \(rated 4.9 / 465 votes\)](#)
Difficulty: Unknown

- [Am](#): x02210
- [C](#): x32010
- [Dm](#): xx0231
- [Dm7](#): xx0211
- [Dm7/G](#): 300211
- [Em](#): 022000
- [F](#): 133211
- [G](#): 320003

Here's a good song thats fun to play. Standard tuning and chords in parentheses means just one strum. Ex: (G).

PLEASE READ: For the beginning of the third verse, you can either play the second part of the instrumental OR the chords provided.
If you choose to play the chords, finish the instrumental and then start the third verse. Enjoy!

Intro:

e|-----0-----1-1-1-1-1-1-1-1-|-----0-----0-0-0-0-0-0-|

B|--3-----3-----1--1--1--1---3--|--3-----3-----1--1--1--1--1--|
G|-----2-----2---2--2--2---2--|-----2---2--2--2--2--2---|
D|-----3--3--3--3---0--|-----2--2--2--2--2--2---| X2
A|-----0--0--0--0---0--|-----0--0--0--0--0--0---|
E|-----0--0--0--0---0--|-----0--0--0--0--0--0---|

(G) Am Em Am
1. Oh, life is bigger. It's bigger than you and you are not me. The lengths

that I will go to, the distance in your eyes. Oh no, I've said too much. I set

it up. That's me in the corner. That's me in the spotlight. Losing my religion.

Trying to keep up with you and I don't know if I can do it. Oh no, I've said too

much. I haven't said enough.

Chorus:

I thought that I heard you laughing. I thought that I heard you sing. I think I thought

I saw you try.

2. Every whisper of every waking hour, I'm choosing my confessions. Trying to keep an eye

on you like a hurt, lost and blinded fool. Oh. Oh no, I've said too much. I set it up.

Consider this, consider this the hint of the century. Consider this, the slip, that brought

me to my knees failed. What if all these fantasies come, flailing around? And now, I've

said, too much.

Chorus:

I thought that I heard you laughing. I thought that I heard you sing. I think I thought

I saw you try.

Instrumental:

e|--3-----5-----3-----|
B|--0-----3---5-----5---3-----|
G|--0-----5-----|
D|--0-----|
A|--2-----|
E|--3-----|

e|--12--12--12---10--10--10--10--10-----|
B|-----13--13--13---10--10--10--10--10-----|
G|-----|
D|-----| X4
A|-----|
E|-----|

3. But that was just a dream. That was just a dream. (Instrumental Ends)

That's me in the corner. That's me in the spotlight. Losing my religion. Trying to

keep up with you and I don't know if I can do it. Oh no, I've said too much. I haven't

[G](#)
said enough.

Chorus:

[F](#) [G](#) [Am](#) [F](#)
I thought that I heard you laughing. I thought that I heard you sing. I think I thought

[Dm7](#) [G](#) [Am](#)
I saw you try.

[Am](#) [F](#) [Dm7/G](#) [Am](#) [F](#) [Dm7/G](#) [Am](#)
4. But that was just a dream. Try. Cry. Why? Try. That was just a dream, just a dream,

[G](#)
just a dream, dream.

Ending:

e|--12-12-12-12--12-12-12-12--|
B|-----|
G|-----|
D|-----| X4
A|-----|
E|-----|

SLOWER

e|----12--10-----10-----|
B|-----13---10-----13---10---13---10-----|
G|-----|
D|-----|
A|-----|
E|-----|

[Back to top of Losing My Religion - Rem](#)

Losing My Religion Acoustic - [Rem](#) (Tab)

[Version from guitaretab.com \(rated 3.2 / 6 votes\)](#)

Difficulty: Unknown

[Am](#): x02210
[Bm](#): x24432
[C](#): x32010
[Em](#): 022000
[G](#): 320003

LOSING MY RELIGION ACOUSTIC by R.E.M
tabbed by Jonathan Doyle

This is an alternate way to play the song that sounds great fingerpicked on an acoustic, especially if you're a solo guy playing around town. It's still in the same key but sounds a little richer, I think.

CAPO 5th Fret

All chords relative to capo

[C](#) x32010
Dmaj6add9 x54030
[Em](#) 022000
[Bm](#) x2443x
[Am](#) x02210
[G](#) 320033

Intro X2

[C](#) [Em](#)
-----0--0-0-0-0--00-----0--0-0-0-0--00--|
-----1--1-1-1-1--11-----0--0-0-0-0--00--|
-0h2--0--0-0-0-0-0--00---0h2--0--0-0-0-0-0--00--|
-----0-2--2-2-0-2--22-----0-2--2-2-0-2--22--|
-----3--3-3-3-3--33-----2--2-2-2-2--22--|
-----0--0-0-0-0--00-----0--0-0-0-0--00--|

Dmaj6add9 [Em](#) [Bm](#)

Oh life is bigger, it's bigger than you.
And you are not me, the lengths that I will go to.
The distance in your eyes.
Oh no, I've said too much, I've said enough.
That's me in the corner, That's me in the spot light,
Losing my religion. Trying to keep up with you.
And I don't know if I can do it.
Oh no, I've said too much, I haven't said enough.

I thought that I heard you laughing.
I thought that I heard you sing.
I think I thought I saw you try.

Every whisper,
Every waking hour, I'm choosing my confessions.
Trying to keep eye on you.
Like a hurt lost and blinded fool, fool.
Oh no, I've said too much. I said enough.
Consider this, consider this hint of the century.
Consider this, the slip, that brought me to my knees pale.
What if all these fantasies come flaming aground.
Now I've said too much.

I thought that I heard you laughing.
I thought that I heard you sing.
I think I thought I saw you try.

Interlude

---000-0-00-00-0-----|
---000-0-00-00-0-----|
---444-2-22-55-0-----|
---222-2-22-22-2-----|
---222-2-22-22-2-----|
---000-0-00-00-0-----|

That was just a dream.
That was just a dream. That's me in the corner.
That's me in the spot light, losing my religion.
Trying to keep up with you. And I don't know if I can do it.
Oh no, I've said too much.
I haven't said enough.

I thought that I heard you laughing.
I thought that I heard you sing.
I think I thought I saw you try.

But that was just a dream, try, cry, why try.
Dmaj6add9

That was just a dream, just a dream, just a dream, dream.

End on Em

[Back to top of Losing My Religion Acoustic - Rem](#)

Love Of My Life - [Queen](#) (Chords)

[Chords version 1 from Unregistered \(rated 4.844730 / 4161 votes\)](#)

Capo: 3
Tonality: F
Difficulty: intermediate
Tuning: Standard

All: 78 bpm, triplet:0, denominator:8, 8 measures

↓ ↓ ↓ ↑ ↓ ↑
1 & 2 & 3 & 4 &
□ □ □ □

- [A](#): x02220
- [A7](#): x02020
- [B](#): x24442
- [Bm](#): x24432
- [Cdim](#): xx10878
- [D](#): xx0232
- [E](#): 022100
- [Em](#): 022000
- [F#m](#): 244222
- [G](#): 320003
- [Gm](#): 355333

Capo: 3rd fret
For original chords transpose +3 to F

[Intro]
[D](#) [Bm](#) [Em](#) [A](#)
[D](#) [Bm](#) [G](#) [D](#) [E](#)

[Verse 1]
[A](#) [F#m](#)
Love of my life - you've hurt me,
[Bm](#) [E](#)
You've broken my heart and now you leave me.
[A](#) [A7](#) [D](#)
Love of my life can't you see?
[Bm](#) [F#m](#)
Bring it back, bring it back,
[G](#) [D](#) [G](#) [D](#) [Bm](#) [Em](#) [A](#) [D](#)
Don't take it away from me, because you don't know, what it means to me.

[Verse 2]
[A](#) [F#m](#)
Love of my life don't leave me,
[Bm](#) [E](#)
You've taken my love, and now desert me,
[A](#) [A7](#) [D](#)
Love of my life can't you see,
[Bm](#) [F#m](#)
Bring it back, bring it back,
[G](#) [D](#) [G](#) [D](#) [Bm](#) [Em](#) [A](#) [D](#)
Don't take it away from me because you don't know - what it means to me.

[Verse 3]
[Bm](#) [F#m](#)
You will remember - When this is blown over
[G](#) [D](#)
And everything's all by the way -
[Bm](#) [F#m](#) [B](#) [Cdim](#) [B](#)
When I grow older I will be there at your side to remind you
[Em](#) [A](#) [D](#)
How I still love you - still love you.

[Verse 4]
[Bm](#) [F#m](#)
Hurry back - hurry back,
[G](#) [D](#)
Please bring it back home to me,
[G](#) [D](#) [Bm](#) [Em](#) [A](#) [D](#)
because you don't know what it means to me -

[Outro]
[Bm](#)
Love of my life

[F#m](#) [Em](#) [Gm](#) [D](#)

Love of my life ...

[Back to top of Love Of My Life - Queen](#)

Mtv Unplugged In New York - [Nirvana](#) (Acoustic Chords)

[Chords version 2 from Unregistered \(rated 4.504840 / 81 votes\)](#)

Difficulty: Unknown

Tuning: Standard

- [A](#): x02220
- [A#](#): x13331
- [A#5](#): x13xxx
- [A5](#): x02xxx
- [Am](#): x02210
- [B](#): x24442
- [B5](#): x24xxx
- [B7](#): x21202
- [Bb](#): x13331
- [Bb/F](#): 113331
- [Bb5](#): x13xxx
- [Bm](#): x24432
- [C](#): x32010
- [C#](#): x43121
- [C5](#): x35xxx
- [C5/G](#): 33xxxx
- [D](#): xx0232
- [D5](#): xx02xx
- [D5/A](#): x00xxx
- [Dm](#): xx0231
- [E](#): 022100
- [E5](#): 02xxxx
- [Em](#): 022000
- [F](#): 133211
- [F#](#): 244322
- [F#5](#): 24xxxx
- [F#m](#): 244222
- [F5](#): 13xxxx
- [Fsus2](#): xx3011
- [G](#): 320003
- [G#](#): 466544
- [G5](#): 35xxxx
- [Gm](#): 355333

Nirvana – About a Girl

Tuning: Eb

[Intro]

[Em](#) [G](#)

[Verse]

[Em](#) [G](#) [Em](#) [G](#)
I need an easy friend
[Em](#) [G](#) [Em](#) [G](#)
I do with a hand to lend
[Em](#) [G](#) [Em](#) [G](#)
I do think you fit this shoe
[Em](#) [G](#) [Em](#) [G](#)
I do want you to have a clue

[Pre-Chorus]

[C#](#) [G#](#) [F#](#)
Take advantage while
[C#](#) [G#](#) [F#](#)
You hang me out to dry
[E](#) [A](#) [C](#)
But I can't see you every night

[Chorus]

[Em](#) [G](#) [Em](#) [G](#)
Free
[Em](#) [G](#) [Em](#) [G](#)
I do

[Verse]

[Em](#) [G](#) [Em](#) [G](#)
I'm standing in your lane
[Em](#) [G](#) [Em](#) [G](#)
I do hope you have the time
[Em](#) [G](#) [Em](#) [G](#)
I do pick a number two

[Em](#) [G](#) [Em](#) [G](#)
I do keep a date with you

[Pre-Chorus]

[C#](#) [G#](#) [F#](#)
Take advantage while

[C#](#) [G#](#) [F#](#)
You hang me out to dry

[Chorus]

[E](#) [A](#) [C](#)
But I can't see you every night
[Em](#) [G](#) [Em](#) [G](#)
Free
[Em](#) [G](#) [Em](#) [G](#)
I do

[Instrumental]

[C#](#) [G#](#) [F#](#)
[C#](#) [G#](#) [F#](#)
[E](#) [A](#) [C](#)
[Em](#) [G](#) [Em](#) [G](#)
[Em](#) [G](#) [Em](#) [G](#)

[Verse]

[Em](#) [G](#) [Em](#) [G](#)
I need an easy friend
[Em](#) [G](#) [Em](#) [G](#)
I do with a hand to lend
[Em](#) [G](#) [Em](#) [G](#)
I do think you fit this shoe
[Em](#) [G](#) [Em](#) [G](#)
I do want you to have a clue

[Pre-Chorus]

[C#](#) [G#](#) [F#](#)
Take advantage while
[C#](#) [G#](#) [F#](#)
You hang me out to dry

[Chorus]

[E](#) [A](#) [C](#)
But I can't see you every night
[E](#) [A](#) [C](#)
But I can't see you every night
[Em](#) [G](#) [Em](#) [G](#)
Free
[Em](#) [G](#) [Em](#) [G](#)
I do

[Outro]

[Em](#) [G](#) [Em](#) [G](#)
I do
[Em](#) [G](#) [Em](#) [G](#)
I do
[Em](#) [G](#)
I do

Nirvana – come as you are

Tuning:Eb

[Intro]

[F#m](#) [E](#) x4

[Verse]

[F#5](#) [A](#) [F#5](#)
Come as you are, as you were
[F#5](#) [A](#)
As I want you to be
[F#5](#) [A](#)
As a friend, as a friend
[F#5](#) [A](#)
There's an old enemy
[F#5](#) [A](#)
Take your time, hurry up
[F#5](#) [A](#)
The choice is yours don't be late
[F#5](#) [A](#)
Take a rest, as a friend,
[A](#) [F#5](#) [A](#)

As an old memoria, yeah

[A#5](#) [A](#)

Memoria, yeah

[F#5](#) [A](#)

Memoria Yeah

[F#5](#) [A](#)

Memoria Yeah

[F#5](#) [A](#) [F#5](#)

Come dowsed in mud, soaked in bleach

[F#5](#) [A](#)

As I want you to be

[A](#) [F#5](#)

There's a trend, there's a friend

[A](#) [F#5](#) [A](#)

There's an old memory, yeah

[F#5](#) [A](#)

Memoria Yeah

[F#5](#) [A](#)

Memoria Yeah

[F#5](#) [A](#)

Memoria Yeah

[Chorus]

[B](#) [D](#) [B](#) [D](#)

I swear that I don't have a gun

[B](#) [D](#)

No I don't have a gun (2x)

[Ad lib]

[F#m](#) [E](#) (10x)

[F#5](#) [A](#)

Memoria yeah

[F#5](#) [A](#)

Memoria Yeah

[F#5](#) [A](#)

Memoria Yeah

[F#5](#) [A](#)

Memoria Yeah

[Chorus]

[B](#) [D](#) [B](#) [D](#)

I swear that I don't have a gun

[B](#) [D](#)

No I don't have a gun (2x)

Title : JESUS DON'T WANT ME FOR A SUNBEAM

Tuning:Eb

[Intro]

[E](#) [D](#) [A](#) x2

[Verse]

[E](#) [D](#) [A](#)
Jesus don't want me for a sunbeam

[E](#) [D](#) [A](#)
Sunbeams are never made like me

[E](#) [D](#) [A](#)
Don't expect me to cry, for all the reasons you had to die

[E](#) [D](#) [A](#)
Don't ever ask your love of me

[Chorus]

[E](#) [D](#)
Don't expect me to cry,

[E](#) [D](#)
Don't expect me to lie,

[E](#) [D](#)
Don't expect me to die,

[A](#)
for thee

[Verse 2]

[E](#) [D](#) [A](#)
Jesus don't want me for a sunbeam

[E](#) [D](#) [A](#)
Sunbeams are never made like me

[E](#) [D](#) [A](#)
Don't expect me to cry, for all the reasons you had to die

E D A
Don't ever ask your love of me

[Chorus]

E D
Don't expect me to cry,
E D
Don't expect me to lie,
E D
Don't expect me to die,
A
for thee

THE MAN WHO SOLD THE WORLD

Tuning:Eb

[Intro]

Riff

[Verse]

We passed upon the stair A
We spoke of was and when Dm(D5)
Although I wasn't there A
He said I was his friend F
Which came as some surprise C
I spoke into his eyes A
I thought you died alone Dm
A long long time ago C C

[Chorus]

C F
Oh no not me
Bb F
I never lost control
You're face to face C F
With the man who sold the world Bb

[Break]

Riff

[Verse]

I laughed and shook his hand A
And made my way back home Dm
I searched for form and land A
For years and years I roamed F
I gazed a gazely stare C
At all the millions here A
We must have died alone Dm
A long long time ago C C

[Chorus]

C F
Who knows, Not me
Bb F
We never lost control
You're face to face C F
With the man who sold the world Bb

[Break]

Riff

[Chorus]

[C](#) [F](#)
Who knows, Not me
[Bb](#) [F](#)
We never lost control
[C](#) [F](#)
You're face to face
[Bb](#) [A](#)
With the man who sold the world

Pennyroyal Tea

Tuning:Eb

[Verse]

[Am](#) [G](#)
Im on my time with everyone
[Am](#) [G](#)
I have very bad posture
[C](#) [D](#) [A#](#)
Sit and drink Pennyroyal Tea
[C](#) [D](#) [A#](#)
Distil the life that's inside of me
[C](#) [D](#) [A#](#)
Sit and drink Pennyroyal Tea
[C](#) [D](#) [A#](#)
Im anaemic royalty

[Verse 2]

[Am](#) [G](#)
Give me a Leonard Cohen afterworld
[Am](#) [G](#)
So I can sigh eternally
[C](#) [D](#) [A#](#)
Im so tired I cant sleep
[C](#) [D](#) [A#](#)
Im a liar and a thief
[C](#) [D](#) [A#](#)
Sit and drink Pennyroyal Tea
[C](#) [D](#) [A#](#)
Im anaemic royalty
[Am](#) [G](#)
Im on warm milk and laxatives
[Am](#) [G](#)
Cherry-flavoured antacids

[Ending]

[Am](#)

Nirvana – Dumb

Tuning:Eb

[Verse 1]

[E5](#) [A5](#) [G5](#) [C5](#) [E5](#)
I'm not like the But I can pretend
[A5](#) [G5](#) [C5](#) [E5](#)
The sun is gone But I have a light
[A5](#) [G5](#) [C5](#) [E5](#)
The day is done But I'm having fun

[Chorus]

[A5](#) [G5](#) [C5](#) [E5](#) [G5](#)
I think I'm dumb or maybe just happy
[E5](#) [G5](#)
Think I'm just happy
[E5](#) [G5](#)
Think I'm just happy
[E5](#) [G5](#)
Think I'm just happy

[Verse 2]

[E5](#) [A5](#) [G5](#) [C5](#) [E5](#)
my heart is broke But I have some glue
[A5](#) [G5](#) [C5](#) [E5](#)
help me inhale And mend it with you

[A5](#) [G5](#) [C5](#) [E5](#)
We'll float around And hang out on clouds

[Chorus]

[A5](#) [G5](#) [C5](#) [E5](#) [G5](#)
Then we'll come down And have a hangover...
[E5](#) [G5](#)
Have a hangover
[E5](#) [G5](#)
Have a hangover
[E5](#) [G5](#)
Have a hangover

[Bridge]

[B5](#) [C5](#)
Skin the sun Fall asleep
[B5](#) [C5](#)
Wish away soul is cheap
[B5](#) [C5](#)
Lesson learned Wish me luck
[B5](#) [C5](#)
Soothe the burn Wake me up

[Verse 3]

[E5](#) [A5](#) [G5](#) [C5](#) [E5](#)
I'm not like the But I can pretend
[A5](#) [G5](#) [C5](#) [E5](#)
The sun is gone But I have a light
[A5](#) [G5](#) [C5](#) [E5](#)
The day is done But I'm having fun

[Chorus]

[A5](#) [G5](#) [C5](#) [E5](#) [G5](#)
I think I'm dumb or maybe just happy
[E5](#) [G5](#)
Think I'm just happy
[E5](#) [G5](#)
Think I'm just happy
[E5](#) [G5](#)
Think I'm just happy

[Outro]

[E5](#) [A5](#) [G5](#) [C5](#) [E5](#)
I think I'm dumb I think I'm dumb
[A5](#) [G5](#) [C5](#) [E5](#)
I think I'm dumb I think I'm dumb
[A5](#) [G5](#) [C5](#) [E5](#)
I think I'm dumb I think I'm dumb
[A5](#) [G5](#) [C5](#) [E5](#)
I think I'm dumb I think I'm dumb

Nirvana – Polly

Tuning:Eb

[Verse]

Em-G [D](#) [C](#)
Polly wants a cracker
Em-G [D](#) [C](#)
Think I should get off of her first
Em-G [D](#) [C](#)
I think she wants some water
Em-G [D](#) [C](#)
To put out the blow torch

[Chorus]

[D](#) [C](#) [G](#)
It isn't me
[Bb](#) [D](#)
We have some seed
[C](#) [G](#)
Let me clip
[Bb](#) [D](#)
Your dirty wings
[D](#) [C](#) [G](#)
Let me take a ride
[Bb](#) [D](#)
Don't hurt yourself
[C](#) [G](#)
I want some help
[Bb](#) [D](#)
To please myself

D C G
I've got some rope
Bb D
You have been told
C G
I promise you
Bb D
I have been true
D C G
Let me take a ride
Bb D
Don't hurt yourself
C G
I want some help
Bb D
To please myself

[Verse]
Em-G D C
Polly wants a cracker
Em G D C
Maybe she would like more food
Em G D C
She asks me to untie her
Em-G D C
A chase would be nice for a few
Em-G D C
Polly says her back hurts
Em G D C
And she's just as bored as me
Em G D C
She caught me off my guard
Em G D C
It amazes me, the will of instinct

[Chorus]
D C G
It isn't me
Bb D
We have some seed
C G
Let me clip
Bb D
Your dirty wings
D C G
Let me take a ride
Bb D
Don't hurt yourself
C G
I want some help
Bb D
To please myself
D C G
I've got some rope
Bb D
You have been told
C G
I promise you
Bb D
I have been true
D C G
Let me take a ride
Bb D
Don't hurt yourself
C G
I want some help
Bb D
To please myself

Nirvana – On a Plain
Tuning: Eb

[Verse 1]
D F
I'll start this off
Em D
Without any words
G F
I got so high that
Em D
I scratched 'til I bled
C Bm

Love myself
A D
Better than you
G F
I know it's wrong
Em D
So what should I do?
G F
The finest day
Em D
That I ever had
G F
Was when I learned
Em D
To cry on command
C Bm
Love myself
A D
Better than you
G F
I know it's wrong
Em D
So what should I do?

[Chorus]
D-G-F
I'm on a plain
D-G-F
I can't complain
D-G-F
I'm on a plain

[Verse 2]
D G F
My mother died
Em D
Every night
G F
It's safe to say
Em D
Don't quote me on that
C Bm
Love myself
A D
Better than you
G F
I know it's wrong
Em D
So what should I do?
G F
The black sheep got
Em D
Blackmailed again
G F
Forgot to put
Em D
On the zip code
C Bm
Love myself
A D
Better than you
G F
I know it's wrong
Em D
So what should I do?

[Chorus]
D-G-F
I'm on a plain
D-G-F
I can't complain
D-G-F
I'm on a plain

[Bridge]
F E A-G-F
Somewhere I have heard this before
E A-G-
In a dream my memory has stored
F E A-G
As defence I'm neutered and spayed
F E A-G
What the hell am I trying to say?

[Verse 3]

[D](#) [F](#)

It is now time

[Em](#) [D](#)

To make it unclear

[D](#) [F](#)

To write off lines

[Em](#) [D](#)

That don't make a sense

[C](#) [Bm](#)

Love myself

[A](#) [D](#)

Better than you

[G](#) [F](#)

I know it's wrong

[Em](#)

So what should I do?

[D](#) [F](#)

One more special

[Em](#) [D](#)

Message to go

[G](#) [F](#)

And then I'm done

[Em](#) [D](#)

And I can go home

[C](#) [Bm](#)

Love myself

[A](#) [D](#)

Better than you

[G](#) [F](#)

I know it's wrong

[Em](#)

So what should I do?

[Chorus]

D-G-F

I'm on a plain

D-G-F

I can't complain

D-G-F

I'm on a plain

D-G-F

I can't complain

D-G-F

I'm on a plain

D-G-F

I can't complain

D-G-F

I'm on a plain

D-G-F

I can't complain

D-G-F

I'm on a plain

D-G-F

I can't complain

Title : SOMETHING IN THE WAY

TUNING: Eb

[Intro]

F#5-D5---; (2x)

[Verse]

[F#5](#) [D5](#)

Underneath the bridge

[F#5](#) [D5](#)

The tarp has sprung a leak

[F#5](#) [D5](#)

And the animals i've trapped

[F#5](#) [D5](#)

Have All become my pets

[F#5](#) [D5](#)

And Im living off grass

[F#5](#) [D5](#)

And the drippings from the ceiling

[F#5](#) [D5](#)

its O.K. eat fish

[F#5](#) [D5](#)

Cause they don't have any feelings

[Chorus]
[F#5](#) [D5](#)
Something in the way
[F#5](#) [D5](#)
Mmmm.....
[F#5](#) [D5](#)
Something in the way
[F#5](#) [D5](#)
Mmmm.....

[Verse]
[F#5](#) [D5](#)
Underneath the bridge
[F#5](#) [D5](#)
The tarp has sprung a leak
[F#5](#) [D5](#)
And the animals i've trapped
[F#5](#) [D5](#)
Have All become my pets
[F#5](#) [D5](#)
And Im living off grass
[F#5](#) [D5](#)
And the drippings from the ceiling
[F#5](#) [D5](#)
its O.K. eat fish
[F#5](#) [D5](#)
Cause they don't have any feelings

[Chorus]
[F#5](#) [D5](#)
Something in the way
[F#5](#) [D5](#)
Mmmm.....
[F#5](#) [D5](#)
Something in the way
[F#5](#) [D5](#)
Mmmm.....
[F#5](#) [D5](#)
Mmm

Nirvana – plateau
Tuning: Eb

[Intro]
(riff)

[Verse]
[G](#) [Bb](#) [Fsus2](#)
Many a hand has scaled the grand old face of the plateau
[G](#) [Bb](#) [Fsus2](#)
Some belong to strangers and some to folks you know
[G](#) [Bb](#) [Fsus2](#)
Holy ghosts and talk show hosts are planted in the sand
[G](#) [Bb](#) [Fsus2](#)
To beautify the foothills and shake the many hands

[G#](#)

[Chorus]
[G](#) [Bb](#) [Fsus2](#)
The nothing on the top but a bucket and a mop
[G](#) [Bb](#) [Fsus2](#)
And an illustrated book about birds
[G](#) [Bb](#) [Fsus2](#)
You see a lot up there but don't be scared
[G](#) [Bb](#) [Fsus2](#)
Who needs action when you got words

riff

[Verse]
[G](#) [Bb](#) [Fsus2](#)
When you've finished with the mop then you can stop
[G](#) [Bb](#) [Fsus2](#)
And look at what you've done
[G](#) [Bb](#) [Fsus2](#)
The plateau's clean, no dirt to be seen
[G](#) [Bb](#) [Fsus2](#)
And the work it was fun

[Chorus]
[G](#) [Bb](#) [Fsus2](#)

The nothing on the top but a bucket and a mop

[G](#) [Bb](#) [Fsus2](#)

And an illustrated book about birds

[G](#) [Bb](#) [Fsus2](#)

You see a lot up there but don't be scared

[G](#) [Bb](#) [Fsus2](#)

Who needs action when you got words

riff

[Verse]

[G](#) [Bb](#) [Fsus2](#)

Well the many hands began to scan around for the next plateau

[G](#) [Bb](#) [Fsus2](#)

Some said it was in Greenland and some say Mexico

[G](#) [Bb](#) [Fsus2](#)

Others decided it was nowhere except for where they stood

[G](#) [Bb](#) [Fsus2](#)

But those were all just guesses, wouldn't help you if they could

Title : OH ME

Tuning: Eb

[Intro]

E-D-C-E-;

[Verse]

[E](#)
if i had to lose a mile

[D](#)
if i had to touch feelings

[C](#)
i would lose my soul

[E](#)
the way i do

[E](#)
i don't have to think

[D](#)
i only have to do it

[C](#)
the results are always perfect

[E](#)
and that's old news

[Refrain]

[E](#)
would you like to hear my voice

[C](#)
sweetened with emotion

[D](#) [E](#)
invented at your birth?

[Chorus]

[G](#) [E](#) [G](#) [E](#)
i can't see the end of me

[G](#) [E](#) [G](#) [E](#)
my whole expanse i cannot see

[C](#)
i formulate infinity

[D](#) [E](#)
and store it deep inside of me

[Adlib]

E-C-D-C-E-

[Verse]

[E](#)
if i had to lose a mile

[D](#)
if i had to touch feelings

[C](#)
i would lose my soul

[E](#)
the way i do

[Verse]

[E](#)
if i had to lose a mile

[D](#)

if i had to touch feelings

[C](#)

i would lose my soul

[E](#)

the way i do

[E](#)

i don't have to think

[D](#)

i only have to do it

[C](#)

the results are always perfect

[E](#)

and that's old news

[Refrain]

[E](#)

would you like to hear my voice

[C](#)

sweetened with emotion

[D](#)

[E](#)

invented at your birth?

[Chorus]

[G](#)

[E](#)

[G](#)

[E](#)

i can't see the end of me

[G](#)

[E](#)

[G](#)

[E](#)

my whole expanse i cannot see

[C](#)

i formulate infinity

[D](#)

[E](#)

and store it deep inside of me

Coda:

[C](#)

i formulate infinity

[D](#)

[E](#)

and store it deep inside of me

Nirvana – lake of fire

Tuning: Eb

[Intro]

[Gm](#) [F5](#) [Bb](#) [Gm](#) C~ [Bb](#) [G5](#) [F5](#) [Bb](#)

[C](#) [F5](#) [G5](#) [F5](#) [Gm](#) [G5](#)

[Verse]

[G5](#)

[F5](#)

[Bb5](#)

Where do bad folks go when they die

[G5](#)

C~

[Bb5](#)

They don't go to heaven where the angels fly

[G5](#)

[F5](#)

[Bb5](#)

Go to a lake of fire and fry

[C5](#)

[F5](#)

[G5](#)

See 'em again till the Fourth of July

[F5](#) [Bb5](#) [G5](#) [F5](#) [G5](#)

[Chorus]

[Dm](#)

[Bb/F](#)

I knew a lady Came from Duluth

[D5](#)

[Dm](#)

Bit by a dog with a rabid tooth

[Dm](#)

[Bb/F](#)

She went to her grave just a little too soon

[C5/G](#)

[D5/A](#)

[Dm](#)

Flew and laid down on the yellow moon

[Verse]

[G5](#)

[F5](#)

[Bb5](#)

Where do bad folks go when they die

[G5](#)

C~

[Bb5](#)

They don't go to heaven where the angels fly

[G5](#)

[F5](#)

[Bb5](#)

Go to a lake of fire and fry

[C5](#)

[F5](#)

[G5](#)

See 'em again till the Fourth of July

[Chorus]

[Dm](#)

[Bb/F](#)

I knew a lady Came from Duluth

[D5](#)

[Dm](#)

Bit by a dog with a rabid tooth

[Dm](#) [Bb/F](#)
She went to her grave just a little too soon
[C5/G](#) [D5/A](#) [Dm](#)
Flew and laid down on the yellow moon

[F5](#) [Bb5](#) [G5](#) [F5](#) [G5](#)

[Verse]

[Dm](#) [Bb/F](#)
People cry People moan
[D5](#) [Dm](#)
Look for a dry place to call their home
[Dm](#) [Bb/F](#)
Try to find some place to rest their bones
[C5/G](#) [D5/A](#) [Dm](#)
While the angels and the devils try to make their own

[G5](#) [F5](#) [Bb5](#)
Where do bad folks go when they die
[G5](#) C~ [Bb5](#)
They don't go to heaven where the angels fly
[G5](#) [F5](#) [Bb5](#)
Go to a lake of fire and fry
[C5](#) [F5](#) [G5](#)
See 'em again till the Fourth of July

[F5](#) [Bb5](#) [G5](#) [F5](#) [G5](#)

Nirvana – all apologies

Tuning: Eb – Drop D

[Intro]

[D] x4

[Verse]

[D](#)
What else should I be all apologies
[D](#)
What else should I say; everyone is gay
[D](#)
What else could I write; I don't have the right
[D](#)
What else should I be; all apologies

[Chorus]

[G5](#)
In the sun, in the sun I feel as one
[G5](#) [A](#)
In the sun, in the sun I'm married
[A](#)
Burried (yah, yah, yah, yeah)

[Verse]

[D](#)
I wish I was like you; easily amused
[D](#)
Find my nest of salt; everything's my fault
[D](#)
I'll take all the blame; aqua seafoam shame
[D](#)
Sunburn with freezer burn
[D](#)
Choking on the ashes of her enemies

[Chorus]

[G5](#)
In the sun, in the sun I feel as one
[G5](#) [A](#)
In the sun, in the sun I'm married
[A](#)
Burried (yah, yah, yah, yeah)

[Bridge]

[A](#) [A](#)
Married, Burried (yah, yah, yah, yeah)

[Outro]

[D](#)
All in all is all we are
[D](#)
All in all is all we are

[D](#)
All in all is all we are
[D](#)
All in all is all we are

where_did_you_sleep_last_night

tuning: Eb

[Em](#) [Am](#) [G](#) [B7](#)

[Verse]
[Em](#) [Am](#) [G](#)
My girl, my girl don't lie to me
[B7](#) [Em](#)
Tell me where did you sleep last night?
[Em](#) [Am](#) [G](#)
In the palace, in the palace where the sun don't ever shine
[B7](#) [Em](#)
I'll shiver the whole night through
[Em](#) [Am](#) [G](#)
My girl, my girl, where will you go
[B7](#) [Em](#)
I'm going where the cold wind blows
[Em](#)
In the pines, in the pines

[Chorus]
 [Am](#) [G](#)
Where the sun don't ever shine
[B7](#) [Em](#)
I would shiver the whole night through
[Em](#) [Am](#) [G](#)
Her husband, was a hard working man
[B7](#) [Em](#)
Just about a mile from here
[Em](#) [Am](#) [G](#)
His head was found in a driving wheel
[B7](#) [Em](#)
But his body never was found
[Em](#) [Am](#) [G](#)
My girl, my girl, don't lie to me
[B7](#) [Em](#)
Tell me where did you sleep last night
[Em](#)
In the pines, in the pines
 [Am](#) [G](#)
Where the sun don't ever shine
[B7](#) [Em](#)
I would shiver the whole night through

[Verse]
[Em](#) [Am](#) [G](#)
My girl, my girl, where will you go
[B7](#) [Em](#)
I'm going where the cold wind blows
[Em](#) [Am](#) [G](#)
My girl, my girl, don't lie to me
[B7](#) [Em](#)
Tell me where did you sleep last night
[Em](#)
In the pines, in the pines
 [Am](#) [G](#)
Where the sun don't ever shine
[B7](#) [Em](#)
I would shiver the whole night through

[Back to top of Mtv Unplugged In New York Album - Nirvana](#)

Nothing Else Matters - [Metallica](#) (Tab)

[Tab version 1 from Unregistered \(rated 4.640890 / 2505 votes\)](#)

Tonality: Em
Difficulty: intermediate
Tuning: Standard

[Intro]

e|-----0-----|-----0-----|-----0-----|-----0-----7--|
B|-----0-----0-----|-----0-----0-----|-----0-----0-----|-----0-----0-----|
G|---0-----0---|---0-----0---|---0-----0---|---0-----0---|

D|-----|-----|-----|-----|
A|-----|-----|-----|-----|
E|-0-----|-0-----|-0-----|-0-----|

e|-7-----7p0-----|-----7---8---7h8\5---7---5-\-0---|
B|-----0-----0-----|-0-----0---0-----0-----|
G|-----0-----0-----|-0-----|
D|-----|
A|-----|
E|-0-----|-0-----|

e|-----2p0-----|-----0---0---0---|
B|-5-----5-----5-----|-5-----5-----5-----|
G|-----5-----5-----|-5-----5-----5-----|
D|-----|
A|-0-----|-0-----0---2---|
E|-----|

e|-0-----3p0-----0---|-0-----0h5p0-----|
B|-5-----5-----5---5---|-7-----7-----7p0-0h5-|
G|-5-----5---5-----5-5-|-7-----7---7-----|
D|-----|
A|-3---3-----3---|-5---5-----|
E|-----|

NH-----|
e|-----12-----|-----0-----|-----0-----|-----0-----|
B|-----12---0-----|-----0---0-----|-----0---0-----|-----0---0-----|
G|---12-----0---|-0-----0---|-0-----0---|-0-----0---|
D|-----|
A|-----|
E|-0-----|-0-----|-0-----|-0-----|

e|-----7-----|-----7-----|-----7-----|
B|-----8-----|-----7-----5---|-----8-----|
G|-----9-----|-----7-----5---|-----9-----|
D|-----9-----|---7-----5---|-----9-----|
A|-----7-----|-5-----3-----|-----7-----|
E|-0-----|-0-----|-0-----|

e|-----7-----|-----7-----|---5-----3-----|
B|-----7-----5---|-----8-----|-----7-----5---|
G|-----7-----5---|-----9-----|-----7-----5---|
D|---7-----5---|-----|
A|-5-----3-----|---7-----|-5-----3-----|
E|-----|-0-----|-----|

e|---3-----2-----|-----0-----|-----0-----|
B|-----3-----4-----|-----0---0-----|-----0---0-----|
G|-----4-----4---|-0-----0---|-0-----0---|
D|-----|
A|-----2-----|-----|
E|-3-----|-0-----|-0-----|

[Verse 1]

e|-----3---0---|-2---2-2-2-3-0-0-0-----|
B|-----0-----0---|-3---3-3-3-3-3-3-3-----|
G|---0-----0-----|-2---2-2-2-2-0-0-0-----| x2
D|-----|0-0-0-0-0-2-2-2-----|
A|-----|-----3-3-3-----|
E|-0-----|-----3-2-|

So close, no matter how far...

e|-----3---0---|-2---2-2-2-3-0-0-0-----3-2-----2---|
B|-----0-----0---|-3---3-3-3-3-3-3-3-----3-0-----0---|
G|---0-----0-----|-2---2-2-2-2-0-0-0-----0---2-----|
D|-----|0-0-0-0-0-2-2-2-----1---1-----|
A|-----|-----3-3-3-----2-2-----|
E|-0-----|-----0-2-3-----|

Forever trusting who we are... and nothing else matters

[Chorus]

e|-0----0-----|-2----2-2-2-3---2-0-2-|
B|-1----2-----|-3----3-3-3-3---3-3-3-|
G|-0----2-----|-2----2-2-2-2---2-2-2-|
D|-2----2-----|-0----0-0-0-0---0-0-0-|
A|-3----0-----|-----|
E|-----|-----|

Never cared for what they do...

e|-0-----0-----|-2-----2-2-2-3---2--0--2-|
B|-1-----2-----|-3-----3-3-3-3---3--3--3-|
G|-0-----2-----|-2-----2-2-2-2---2--2--2-|
D|-2-----2-----|-0-----0-0-0-0---0--0--0-|
A|-3-----0-----|-----|
E|-----|-----|

e|-0-----0-----|-2-----2-2-2-0-----|
B|-1-----2-----|-3-----3-3-3-0-----|
G|-0-----2-----|-2-----2-2-2-0-----|
D|-2-----2-----|-0-----0-0-0-2-----|
A|-3-----0-----|-----2-----|
E|-----|-----0-----|

[Interlude]

e|-12-----14---|-15-----17---|-8-----8-----|-----8-----|
B|---12-----12-|---12-----12-|---5-----5---|---5-----5---|
G|-----|-----|---5-----5-|-5-----5\--|
D|-----|-----|-----|-----|
A|-----|-----|-----0|-----|
E|-----|-----|-----|-----|

e|-0-----0---|-0h2-----0--|-0--0---0---|-----0-----|
B|---1-----1-|---3-----3-|-12-12~~~12~~~|-----0---0---|
G|-----2-----|-----2-----|-----|---0-----0---|
D|-----|-----|-----|-----|
A|-----|-----|-----|-----|
E|-----|-----|-----|-0-----|

e|-12-----14---|-15-----17---|-8-----8-----|-8-----8-----|
B|---12-----12-|---12-----12-|---5-----5---|---5-----5---|
G|-----|-----|---5---5---5|---5-----5---|
D|-----|-----|-----|-----|
A|-----|-----|-----|-----|
E|-----|-----|-----|-----|

e|-0-----0---|-0h2-----0--|-0--0---0---|-----0-----|
B|---1-----1-|---3-----3-|-12-12~~~12~~~|-----0---0---|
G|-----2-----|-----2-----|-----|---0-----0---|
D|-----|-----|-----|-----|
A|-----|-----|-----|-----|
E|-----|-----|-----|-0-----3-2-|

[Interlude Solo]

e|-----3---3-5-5(7)5--5---3-5---10--7--6(8)6--|
B|---3-5---5-----5-----|
G|-----|
D|-----|
A|-----|
E|-----|

e|--10--6(8)6---10--6(8)6---10--6(8)6---10--6(8)6---3-0-|
B|-----|
G|-----|
D|-----|
A|-----|
E|-----|

[Verse 2]

e|-----3---0---|-2--2-2-2-3--0--0-0----|
B|-----0-----0-|-3---3-3-3-3--3--3-3----|
G|---0-----0-----|-2--2-2-2-2--0--0-0----| x2
D|-----|---0---0-0-0-0--2--2-2----|
A|-----|-----3--3-3----|
E|-0-----|-----3-2-|

e|-----3---0---|-2--2-2-2-3--0--0-0-----3-2-----2---|
B|-----0-----0-|-3---3-3-3-3--3--3-3-----3-0-----0---|
G|---0-----0-----|-2--2-2-2-2--0--0-0-----0---2-----|
D|-----|---0---0-0-0-0--2--2-2-----1---1-----|
A|-----|-----3--3-3-----2--2-----|
E|-0-----|-----0-2-3-----|

[Solo]

e|-----|-----|
B|-15-----15-----|-----|
G|-14b16---14b16r14-12--14-12|-11-12-11---11-----12-14-12-|
D|-----14---12-14-----|-----|
A|-----|-----|
E|-----|-----|

e|-----12-----12-----|-----|
B|----12-----12----15p14h12-----|--15b17--r15-15-15-----|
G|-14(16)---14(16)-----|-----|
D|-----|-----|
A|-----|-----|
E|-----|-----|

e|-15(17)--15---14-15-|----15-14----14-15-14-12|-----|
B|-----|-----12-----12-----|-----15-14-12-----|
G|-----|-----|-----12-14-12-|
D|-----|-----|-----|
A|-----|-----|
E|-----|-----|

e|-----|-----12-----|-----|
B|-----12-----12-|-----12-15(17)15--12h15b17--r15-|
G|-14(16)14-12---12-14(16)|-----|
D|-----14-----|-----|
A|-----|-----|
E|-----|-----|

e|-----|
B|-12h15p12~~~~~\7--5h7p5~~~~~|
G|-----|
D|-----|
A|-----|
E|-----|

[Outro]

e|-----0-----|-----0---7--|-7-----7p0-----|
B|-----0---0---|-----0---0---|-----0---0---|
G|---0-----0---|---0-----|---0-----0---|
D|-----|-----|-----|
A|-----|-----|-----|
E|-0-----|-0-----|-0-----|

e|-----7---8---7h8\5---7-5-\0--0--0-|
B|-----0---0-----0-----|
G|---0-----| x4
D|-----|
A|-----|
E|-0-----0-|

- | h Hammer-on
- | p Pull-off
- | \ Slide down
- | ~ Vibrato
- | (n) Ghost note
- | b Bend
- | r Release
- | NH Natural harmonic

[Back to top of Nothing Else Matters - Metallica](#)

Nothing Else Matters - [Metallica](#) (Video)

[Video version 2 from FullDistortion \(rated 4.171140 / 87 votes\)](#)

Difficulty: Unknown

opCuX_5Ax7g

[Back to top of Nothing Else Matters Intro - Metallica](#)

Over The Rainbow - [Israel Kamakawiwo'ole](#) (Chords)

[Chords version 3 from michellemarie5 \(rated 4.792450 / 1503 votes\)](#)

Capo: 5

Tonality: G

Difficulty: novice

Tuning: Standard

whole song : 135 bpm, triplet:0, denominator:8, 4 measures

x ↓ ↑
1 & 2 &
□ □

[B7](#): x21202

[C](#): x32010

[Cadd9](#): x32030

[D](#): xx0232

[Em](#): 022000

[G](#): 320003

[Intro]

[G](#) [D](#) [Em](#) [C](#)

[G](#) [D](#) [Em](#) [Cadd9](#) [C](#)

[Intro]

[G](#) [D](#) [C](#) [G](#)

Oooo, oooo, oooo, oooo...

[C](#) [B7](#) [Em](#) [C](#)

Oooo, oooo, oooo, oooo...

[Chorus]

[G](#) [D](#)

Somewhere over the rainbow,

[C](#) [G](#)

Way up high

[C](#) [G](#)

There's a land that I heard of,

[D](#) [Em](#) [C](#)

Once in a lullaby...

[G](#) [D](#)

Oh, somewhere over the rainbow

[C](#) [G](#)

Skies are blue

[C](#) [G](#)

And the dreams that you dare to dream

[D](#) [Em](#) [C](#)

Really do come true...

[Verse]

[G](#)

Someday I'll wish upon a star

[D](#) [Em](#) [C](#)

Wake up where the clouds are far behind me

[G](#)

Where trouble melts like lemon drops

[D](#)

High above the chimney tops

[Em](#) [C](#)

That's where you'll find me

[Chorus]

[G](#) [D](#)

Oh, somewhere over the rainbow

[C](#) [G](#)

Blue birds fly

[C](#) [G](#)

Birds fly over the rainbow

[D](#) [Em](#) [C](#)

Why then, oh why can't I?

[Verse]

[G](#)

Someday I'll wish upon a star

[D](#) [Em](#) [C](#)

Wake up where the clouds are far behind me

[G](#)

Where trouble melts like lemon drops

[D](#)

High above the chimney tops

[Em](#) [C](#)

That's where you'll find me

[Chorus]

[G](#) [D](#)

Oh, somewhere over the rainbow

[C](#) [G](#)

Way up high

[C](#) [G](#)

And the dream that you dare to

[D](#) [Em](#) [C](#)
Why, oh why can't I?

[Outro]
[G](#) [D](#) [C](#) [G](#)
0000, 0000, 0000, 0000...
[C](#) [B7](#) [Em](#) [C](#) [G](#)
0000, 0000, 0000, 0000...

[Back to top of Over The Rainbow - Israel Kamakawiwo'ole](#)

Over The Rainbow - [Israel Kamakawiwo'ole](#) (Ukulele)

[Ukulele version 1](#) from [Unregistered](#) (rated 4.856560 / 4929 votes)

Tonality: C
Difficulty: novice
Tuning: G C E A

Whole Song: 170 bpm, triplet:0, denominator:8, 8 measures

> > >
↓ ↑ ↓ ↑ ↑ ↓ ↑
1 & 2 & 3 & 4 &
□ □ □ □

[Am](#): 2000
[C](#): 0003
[E7](#): 1202
[Em](#): 0402
[F](#): 2010
[Fadd9](#): 0010
[G](#): 0232

Fadd9 2-0-3-0 or 0-0-1-0

[Intro]
| [C](#) [Em](#) | [Am](#) [F](#) |
| [C](#) [G](#) | [Am](#) [Fadd9](#) | [F](#) |

[Verse]
| [C](#) | [Em](#) | [F](#) | [C](#) |
0000, 0000, 0000 ...
| [F](#) | [E7](#) | [Am](#) | [F](#) |
0000, 0000, 0000 ...

[Chorus]
[C](#) [Em](#)
Somewhere over the rainbow
[F](#) [C](#)
Way up high
[F](#) [C](#)
And the dreams that you dream of
[G](#) [Am](#) [F](#)
Once in a lullaby-y-y ... y-y-y
[C](#) [Em](#)
Oh, somewhere over the rainbow
[F](#) [C](#)
Blue birds fly
[F](#) [C](#)
And the dreams that you dream of
[G](#) [Am](#) [F](#)
Dreams really do come true-ue-ue ... ooh-ooh-ooh

[Verse]
[C](#)
Someday I'll wish upon a star
[G](#) [Am](#) [F](#)
Wake up where the clouds are far behind ... me-e-e
[C](#)
Where trouble melts like lemon drops
[G](#)
High above the chimney tops
[Am](#) [F](#)
That's where ... you'll fi-ind me

[Chorus]
[C](#) [Em](#)
Oh, somewhere over the rainbow
[F](#) [C](#)
Blue birds fly
[F](#) [C](#)
And the dream that you dare to
[G](#) [Am](#) [F](#)
Oh why, oh why can't I-I-I ... Ah-ah-ay

[Verse]

[C](#)
Someday I'll wish upon a star
[G](#) [Am](#) [F](#)
Wake up where the clouds are far behind ... me-e-e
[C](#)
Where trouble melts like lemon drops
[G](#)
High above the chimney tops
[Am](#) [F](#)
That's where ... you'll find me

[Chorus]

[C](#) [Em](#)
Oh, somewhere over the rainbow
[F](#) [C](#)
Way up high
[F](#) [C](#)
And the dreams that you dare to
[G](#) [Am](#) [F](#)
Why, oh why can't I-I-I ... Ah-ah-ay

[Outro] (fade out)

| [C](#) | [Em](#) | [F](#) | [C](#) |
Oooo, oooo, ooo
| [F](#) | [E7](#) | [Am](#) | [F](#) |
Oooo, oooo, ooo

[Back to top of Over The Rainbow - Israel Kamakawiwo'ole](#)

Over The Rainbow - [Izrael Kamakawiwo'ole](#) (Tab)

[Tab from tabs4acoustic.com](#)

Key: G

Difficulty: Unknown

Tempo: 85bpm, Time signature: 4/4

Main : xuDUxuDu

[B7](#): x21202

[Bm](#): x24432

[C](#): x32010

[D](#): xx0232

[Em](#): 022000

[G](#): 320033

Capo on 5 (sounds like a ukulele)

Intro :

[[G](#)][[Em-C](#)][[G-D](#)][[Em](#)][[C](#)]
[[G](#)][[Bm](#)][[C](#)][[G](#)][[C](#)][[B7](#)][[Em](#)][[C](#)]
Ooh_____

[G](#) [Bm](#) [C](#) [G](#)
Somewhere over the rainbow, way up high
[C](#) [G](#) [D](#) [Em](#) [C](#)
And the dreams that you dreamed of, once in a lullaby_____ Iii_____
[G](#) [Bm](#) [C](#) [G](#)
Somewhere over the rainbow, blue birds fly
[C](#) [G](#) [D](#) [Em](#) [C](#)
And the dreams that you dreamed of, dreams really do come true_____ oohh_____
[G](#) [D](#) [Em](#) [C](#)
Someday I'll wish upon a star, wake up where the clouds are far behind me_____
[G](#) [D](#)
Where trouble melts like lemon drops, high above the chimney tops,
[Em](#) [C](#)
that's where you'll find me, oh

[G](#) [Bm](#) [C](#) [G](#)
Somewhere over the rainbow, blue birds fly
[C](#) [G](#) [D](#) [Em](#) [C](#)
And the dreams that you dare to, oh why, oh why can't I_____? I_____
[G](#) [D](#) [Em](#) [C](#)
Someday I'll wish upon a star, wake up where the clouds are far behind me_____
[G](#) [D](#)
Where trouble melts like lemon drops, high above the chimney tops,
[Em](#) [C](#)
That's where you'll find me, oh

G Bm C G
 Somewhere over the rainbow, way up high
C G D Em C
 And the dreams that you dare to, oh why, oh why can't I ____? I _____

Outro :
 [G][Bm][C][G][C][B7][Em][C]
 Ooh _____

[Back to top of Over The Rainbow - Izrael Kamakawiwo'ole](#)

Redemption Song - [Bob Marley](#) (Tab)

[Tab from tabs4acoustic.com](#)

Key: G
 Difficulty: Unknown

Tempo: 58bpm, Time signature: 4/4
 Main : DuDUDUDU, DuDUDuDU,

Am: x02210
Am6: x02212
C: x32010
D: xx0232
Em: 022000
G: 320033

Intro :

```
|-----|
|-----|
|-----|
|-----0-----0~~-----| x2
|----0--2---2/3---5/7---2---0--2---2-3-2-0-----|
|--3-----3-----3-----3~~~|
```

1st verse:

G Em C - C/B - Am
 Old Pirates, yes, they rob I Sold I to the merchant ships
G Em C - C/B - Am
 Minutes after they took I from the bottomless pit
G Em C - C/B - Am
 But my hand was made strong, By the hand of the Almighty
G Em C D
 We forward in this generation triumphantly

Chorus:

D G C - D - G
 Won't you help to sing these songs of freedom?
C - D - Em C- D - G
 'Cause all I ever had, redemption songs,
C - D - G C - D -
 redemption songs

2nd Verse :

G Em C - C/B - Am
 Emancipate yourselves from mental slavery, none but ourselves can free our minds
G Em C - C/B - Am
 Have no fear for atomic energy, 'Cause none of them can stop the time
G Em C - C/B - Am
 How long shall they kill our prophets while we stand aside and look?
G Em C - C/B - D
 Yes, some say it's just a part of it we've got to fulfil the book.

Chorus:

D G C - D - G
 Won't you help to sing these songs of freedom?
C - D - Em C- D - G
 'Cause all I ever had, redemption songs,
C - D - G C - D - G C - D -
 redemption songs, redemption songs

Bridge : [Em][Em][C][D] x4

3rd verse :
G Em C - C/B - Am
Emancipate yourselves from mental slavery, none but ourselves can free our minds
G Em C - C/B - Am
Have no fear for atomic energy, 'Cause none of them can stop the time
G Em C - C/B - Am
How long shall they kill our prophets while we stand aside and look?
G Em C - C/B - D
Yes, some say it's just a part of it we've got to fulfil the book.

Chorus:
D G C - D - G
Won't you help to sing these songs of freedom?
C - D - Em C- D - G
'Cause all I ever had, redemption songs,
C - D - Em C- D - G
all I ever had, redemption songs,
C - D - G C- D - G
these songs of freedom, songs of freedom

[C-C/B][Am][Am]
[Am6][Am6x]

[Back to top of Redemption Song - Bob Marley](#)

Rocket Man - [Elton John](#) (Chords)

[Chords version 1 from Unregistered \(rated 4.799630 / 1737 votes\)](#)

Capo: 3
Tonality: Gm
Difficulty: intermediate
Tuning: Standard

Chorus: 69 bpm, triplet:0, denominator:16, 16 measures

↓ ↓ ↑ ↓ ↓ ↑ ↓ ↓ ↑ ↑ ↑
1 & 2 & 3 & 4 &
┌ ┌ ┌ ┌ ┌ ┌ ┌

A9: x02000
Am: x02210
C: x32010
D: xx0232
Em7: 020000
G: 320003

Rocket Man - Elton John

[Verse 1]
Em7 A9
She packed my bags last night - pre-flight
Em7 A9
Zero hour, nine A.M.
C G Am D
And I'm gonna be high as a kite by then
Em7 A9
I miss the earth so much, I miss my wife
Em7 A9
It's lonely out in space
C G Am D
On such a timeless flight

[Chorus]
G C
And I think it's gonna be a long long time
G
Til touchdown brings me 'round again to find
C
I'm not the man they think I am at home
G A9
Oh no, no, no, I'm a rocket man
C G C
Rocket man, burnin' out his fuse up here alone

[Chorus]
G C
And I think it's gonna be a long long time
G
Til touchdown brings me 'round again to find
C

I'm not the man they think I am at home
Oh no, no, no, I'm a rocket man
Rocket man, burnin' out his fuse up here alone

[Verse 2]
Mars ain't the kinda place to raise your kids
In fact it's cold as hell
And there's no one there to raise them if you did
And all this science, I don't understand
It's just my job five days a-week
Rocket man - - - rocket man

[Chorus]
And I think it's gonna be a long long time
Til touchdown brings me 'round again to find
I'm not the man they think I am at home
Oh no, no, no, I'm a rocket man
Rocket man, burnin' out his fuse up here alone
And I think it's gonna be a long long time
Til touchdown brings me 'round again to find
I'm not the man they think I am at home
Oh no, no, no, I'm a rocket man
Rocket man, burnin' out his fuse up here alone

[Outro]
And I think it's gonna be a long long time
And I think it's gonna be a long long time

Repeat 6 more times and fade out
[Back to top of Rocket Man - Elton John](#)

Sing - [Travis](#) (Chords)

[Chords version 1 from Unregistered \(rated 4.905720 / 576 votes\)](#)
Capo: 2
Difficulty: Unknown
Tuning: Standard

[Am](#): x02210
[D](#): xx0232
[Em](#): 022000
[G](#): 320003

[Intro]
This is just to show you the pattern,
each chord is played about 8 times.
e|--0-----|
B|---0-----1-1-1-1-1-1-1-----|
G|---0---0-0-0-2-2-2-2-2-2-0-0-0-----|
D|---2---2-2-2-2-2-2-2-2-2-2-2-2-----| x2
A|---2---2-2-2-2-0-0-0-0-0-0-2-2-2-----|
E|---2---0-0-0-0-0-----0-0-0-0-----|

[Verse 1]
Baby you've been going so crazy
Lately nothing seems to be going right

[Em](#) [Am](#)
So low, why'd you have to get so low?
[Em](#)
You're so, You've been waiting in the sun too long

[Chorus]

[G](#) [D](#) [Am](#) [Am](#) [G](#)
If you sing, siinnnggg, sing, sing, sing, sing
[G](#) [D](#) [Am](#)
For the love you bring wont mean a thing
[Am](#) [G](#)
Unless you sing, sing sing sing

[Verse 2]

[Em](#) [Am](#)
Caught her, crying over your shoulder
[Em](#)
Hold her, tell her everything's gonna be fine
[Em](#) [Am](#)
Surely, you've been going to hurry
[Em](#)
Hurry, cause no ones gonna be stopped

Nah, nah, nah, nah

[Chorus]

[G](#) [D](#) [Am](#) [Am](#) [G](#)
If you siiiiiinnnggg, sing, sing, sing, sing
[G](#) [D](#) [Am](#)
For the love you bring wont mean a thing
[Am](#) [G](#)
Unless you sing, sing sing sing

[Instrumental]

[G](#) [D](#) [Am](#) [G](#)

[G](#) [D](#) [Am](#) [G](#)

[Verse 3]

[Em](#) [Am](#)
Baby there's something going on today
[Em](#) [Am](#) [Em](#)
But I Say nothing, nothing, nothing, nothing

[Chorus]

[G](#) [D](#) [Am](#) [Am](#) [G](#)
If you siiiiiinnnggg, sing, sing, sing, sing
[G](#) [D](#) [Am](#)
For the love you bring wont mean a thing
[Am](#) [G](#)
Unless you sing, sing sing sing

[G](#) [D](#) [Am](#) [Am](#) [G](#)
Oh baby sing, siinnnggg, sing, sing, sing, sing
[G](#) [D](#) [Am](#)
For the love you bring wont mean a thing
[Am](#) [G](#)
Unless you sing, sing sing sing

[Back to top of Sing - Travis](#)

Sing - [Travis](#) (Tab)

[Tab version 1 from Rayan A \(rated 0.000000 / 0 votes\)](#)

Capo: 2
Tonality: A
Difficulty: novice
Tuning: Standard

SONG: SING
BAND: TRAVIS

KEY: A MAJOR
TUNING: STANDARD
CAPO: 2ND FRET

[CHORDS]
(relative to capo)

	Am	D	Em	G
e	-0	--2	--0	--3
B	-1	--3	--0	--0
G	-2	--2	--0	--0
D	-2	--0	--2	--0
A	-0	-----2	--2	--
E	-----0	--3	--	--

[Intro]

	Em		Am		Am		Em	
e	-0	-----	-0	-----	-0	-----	-0	-----
B	-0	-----	-1	-----	-1	-----	-0	-----
G	-0	-----	-2	-----	-2	-----	-0	-----
D	-2	-----	-2	-----	-2	-----	-2	-----
A	-2	-----	-0	-----	-0	-----	-2	-----
E	-0	-----	-	-----	-	-----	-0	-----
	1	+ 2 + 3 + 4 +		1	+ 2 + 3 + 4 +		1	+ 2 + 3 + 4 +

	Em		Am		Am		Em	
e	-0	-----	-0	-----	-0	-----	-0	-----
B	-0	-----	-1	-----	-1	-----	-0	-----
G	-0	-----	-2	-----	-2	-----	-0	-----
D	-2	-----	-2	-----	-2	-----	-2	-----
A	-2	-----	-0	-----	-0	-----	-2	-----
E	-0	-----	-	-----	-	-----	-0	-----
	1	+ 2 + 3 + 4 +		1	+ 2 + 3 + 4 +		1	+ 2 + 3 + 4 +

[Verse 1] (same as Intro)

	Em		Am		Am		Em	
e	-0	-----	-0	-----	-0	-----	-0	-----
B	-0	-----	-1	-----	-1	-----	-0	-----
G	-0	-----	-2	-----	-2	-----	-0	-----
D	-2	-----	-2	-----	-2	-----	-2	-----
A	-2	-----	-0	-----	-0	-----	-2	-----
E	-0	-----	-	-----	-	-----	-0	-----
	1	+ 2 + 3 + 4 +		1	+ 2 + 3 + 4 +		1	+ 2 + 3 + 4 +

	Em		Am		Am		Em	
e	-0	-----	-0	-----	-0	-----	-0	-----
B	-0	-----	-1	-----	-1	-----	-0	-----
G	-0	-----	-2	-----	-2	-----	-0	-----
D	-2	-----	-2	-----	-2	-----	-2	-----
A	-2	-----	-0	-----	-0	-----	-2	-----
E	-0	-----	-	-----	-	-----	-0	-----
	1	+ 2 + 3 + 4 +		1	+ 2 + 3 + 4 +		1	+ 2 + 3 + 4 +

[Chorus]

	G	D		Am		Am		G			
e	-3	-----2	-----	-0	-----	-0	-----	-3	-----		
B	-0	-----3	-----	-1	-----	-1	-----	-0	-----		
G	-0	-----2	-----	-2	-----	-2	-----	-0	-----		
D	-0	-----0	-----	-2	-----	-2	-----	-0	-----		
A	-2	-----	-----	-0	-----	-0	-----	-2	-----		
E	-3	-----	-----	-	-----	-	-----	-3	-----		
	1	+ 2 + 3 + 4 +		1	+ 2 + 3 + 4 +		1	+ 2 + 3 + 4 +		1	+ 2 + 3 + 4 +

	G	D		Am		Am		G			
e	-3	-----2	-----	-0	-----	-0	-----	-3	-----		
B	-0	-----3	-----	-1	-----	-1	-----	-0	-----		
G	-0	-----2	-----	-2	-----	-2	-----	-0	-----		
D	-0	-----0	-----	-2	-----	-2	-----	-0	-----		
A	-2	-----	-----	-0	-----	-0	-----	-2	-----		
E	-3	-----	-----	-	-----	-	-----	-3	-----		
	1	+ 2 + 3 + 4 +		1	+ 2 + 3 + 4 +		1	+ 2 + 3 + 4 +		1	+ 2 + 3 + 4 +

[Verse 2] (same)

	Em		Am		Am		Em
--	----	--	----	--	----	--	----

e	-0-----	-0-----	-0-----	-0-----
B	-0-----	-1-----	-1-----	-0-----
G	-0-----	-2-----	-2-----	-0-----
D	-2-----	-2-----	-2-----	-2-----
A	-2-----	-0-----	-0-----	-2-----
E	-0-----	-----	-----	-0-----
	1 + 2 + 3 + 4 +	1 + 2 + 3 + 4 +	1 + 2 + 3 + 4 +	1 + 2 + 3 + 4 +

Em	Am	Am	Em
e	-0-----	-0-----	-0-----
B	-0-----	-1-----	-0-----
G	-0-----	-2-----	-0-----
D	-2-----	-2-----	-2-----
A	-2-----	-0-----	-2-----
E	-0-----	-----	-0-----
	1 + 2 + 3 + 4 +	1 + 2 + 3 + 4 +	1 + 2 + 3 + 4 +

[Chorus] (same)

G	D	Am	Am	G
e	-3-----2-----	-0-----	-0-----	-3-----
B	-0-----3-----	-1-----	-1-----	-0-----
G	-0-----2-----	-2-----	-2-----	-0-----
D	-0-----0-----	-2-----	-2-----	-0-----
A	-2-----	-0-----	-0-----	-2-----
E	-3-----	-----	-----	-3-----
	1 + 2 + 3 + 4 +	1 + 2 + 3 + 4 +	1 + 2 + 3 + 4 +	1 + 2 + 3 + 4 +

G	D	Am	Am	G
e	-3-----2-----	-0-----	-0-----	-3-----
B	-0-----3-----	-1-----	-1-----	-0-----
G	-0-----2-----	-2-----	-2-----	-0-----
D	-0-----0-----	-2-----	-2-----	-0-----
A	-2-----	-0-----	-0-----	-2-----
E	-3-----	-----	-----	-3-----
	1 + 2 + 3 + 4 +	1 + 2 + 3 + 4 +	1 + 2 + 3 + 4 +	1 + 2 + 3 + 4 +

[Instrumental] (same as Chorus)

G	D	Am	Am	G
e	-3-----2-----	-0-----	-0-----	-3-----
B	-0-----3-----	-1-----	-1-----	-0-----
G	-0-----2-----	-2-----	-2-----	-0-----
D	-0-----0-----	-2-----	-2-----	-0-----
A	-2-----	-0-----	-0-----	-2-----
E	-3-----	-----	-----	-3-----
	1 + 2 + 3 + 4 +	1 + 2 + 3 + 4 +	1 + 2 + 3 + 4 +	1 + 2 + 3 + 4 +

G	D	Am	Am	G
e	-3-----2-----	-0-----	-0-----	-3-----
B	-0-----3-----	-1-----	-1-----	-0-----
G	-0-----2-----	-2-----	-2-----	-0-----
D	-0-----0-----	-2-----	-2-----	-0-----
A	-2-----	-0-----	-0-----	-2-----
E	-3-----	-----	-----	-3-----
	1 + 2 + 3 + 4 +	1 + 2 + 3 + 4 +	1 + 2 + 3 + 4 +	1 + 2 + 3 + 4 +

[Verse 3] (same)

Em	Am	Am	Em
e	-0-----	-0-----	-0-----
B	-0-----	-1-----	-0-----
G	-0-----	-2-----	-0-----
D	-2-----	-2-----	-2-----
A	-2-----	-0-----	-2-----
E	-0-----	-----	-0-----
	1 + 2 + 3 + 4 +	1 + 2 + 3 + 4 +	1 + 2 + 3 + 4 +

Em	Am	Am	Em
e	-0-----	-0-----	-0-----
B	-0-----	-1-----	-0-----
G	-0-----	-2-----	-0-----
D	-2-----	-2-----	-2-----
A	-2-----	-0-----	-2-----
E	-0-----	-----	-0-----
	1 + 2 + 3 + 4 +	1 + 2 + 3 + 4 +	1 + 2 + 3 + 4 +

[Chorus] (same)

G

D

Am

Am

G

e|-3-----2-----|

B|-0-----3-----|

G|-0-----2-----|

D|-0-----0-----|

A|-2-----|

E|-3-----|

| 1 + 2 + 3 + 4 + |

G

D

Am

Am

G

e|-3-----2-----|

B|-0-----3-----|

G|-0-----2-----|

D|-0-----0-----|

A|-2-----|

E|-3-----|

| 1 + 2 + 3 + 4 + |

[Chorus] (same)

G

D

Am

Am

G

e|-3-----2-----|

B|-0-----3-----|

G|-0-----2-----|

D|-0-----0-----|

A|-2-----|

E|-3-----|

| 1 + 2 + 3 + 4 + |

G

D

Am

Am

G

e|-3-----2-----|

B|-0-----3-----|

G|-0-----2-----|

D|-0-----0-----|

A|-2-----|

E|-3-----|

| 1 + 2 + 3 + 4 + |

[END]

[CHORDS]
(relative to capo)

Am

D

Em

G

e|-0---2---0---3---|

B|-1---3---0---0---|

G|-2---2---0---0---|

D|-2---0---2---0---|

A|-0-----2---2---|

E|-----0---3---|

[INTRO]

Em

Am

Am

Em

| / |

| 1 + 2 + 3 + 4 + |

Em

Am

Am

Em

| / |

| 1 + 2 + 3 + 4 + |

[VERSE 1] (same as INTRO)

Em

Am

Am

Em

| / |

| 1 + 2 + 3 + 4 + |

Em

Am

Am

Em

| / |

| 1 + 2 + 3 + 4 + |

[CHORUS]

G

D

Am

Am

G

| / |

| 1 + 2 + 3 + 4 + | 1 + 2 + 3 + 4 + | 1 + 2 + 3 + 4 + | 1 + 2 + 3 + 4 + |

| G D | Am | Am | G |

| / / | / | / | / |

| 1 + 2 + 3 + 4 + | 1 + 2 + 3 + 4 + | 1 + 2 + 3 + 4 + | 1 + 2 + 3 + 4 + |

[VERSE 2] (same)

| Em | Am | Am | Em |

| / | / | / | / |

| 1 + 2 + 3 + 4 + | 1 + 2 + 3 + 4 + | 1 + 2 + 3 + 4 + | 1 + 2 + 3 + 4 + |

| Em | Am | Am | Em |

| / | / | / | / |

| 1 + 2 + 3 + 4 + | 1 + 2 + 3 + 4 + | 1 + 2 + 3 + 4 + | 1 + 2 + 3 + 4 + |

[CHORUS] (same)

| G D | Am | Am | G |

| / / | / | / | / |

| 1 + 2 + 3 + 4 + | 1 + 2 + 3 + 4 + | 1 + 2 + 3 + 4 + | 1 + 2 + 3 + 4 + |

| G D | Am | Am | G |

| / / | / | / | / |

| 1 + 2 + 3 + 4 + | 1 + 2 + 3 + 4 + | 1 + 2 + 3 + 4 + | 1 + 2 + 3 + 4 + |

[INSTRUMENTAL] (same as CHORUS)

| G D | Am | Am | G |

| / / | / | / | / |

| 1 + 2 + 3 + 4 + | 1 + 2 + 3 + 4 + | 1 + 2 + 3 + 4 + | 1 + 2 + 3 + 4 + |

| G D | Am | Am | G |

| / / | / | / | / |

| 1 + 2 + 3 + 4 + | 1 + 2 + 3 + 4 + | 1 + 2 + 3 + 4 + | 1 + 2 + 3 + 4 + |

[VERSE 3] (same)

| Em | Am | Am | Em |

| / | / | / | / |

| 1 + 2 + 3 + 4 + | 1 + 2 + 3 + 4 + | 1 + 2 + 3 + 4 + | 1 + 2 + 3 + 4 + |

| Em | Am | Am | Em |

| / | / | / | / |

| 1 + 2 + 3 + 4 + | 1 + 2 + 3 + 4 + | 1 + 2 + 3 + 4 + | 1 + 2 + 3 + 4 + |

[CHORUS] (same)

| G D | Am | Am | G |

| / / | / | / | / |

| 1 + 2 + 3 + 4 + | 1 + 2 + 3 + 4 + | 1 + 2 + 3 + 4 + | 1 + 2 + 3 + 4 + |

| G D | Am | Am | G |

| / / | / | / | / |

| 1 + 2 + 3 + 4 + | 1 + 2 + 3 + 4 + | 1 + 2 + 3 + 4 + | 1 + 2 + 3 + 4 + |

[CHORUS] (same)

| G D | Am | Am | G |

| / / | / | / | / |

| 1 + 2 + 3 + 4 + | 1 + 2 + 3 + 4 + | 1 + 2 + 3 + 4 + | 1 + 2 + 3 + 4 + |

| G D | Am | Am | G |

| / / | / | / | / |

| 1 + 2 + 3 + 4 + | 1 + 2 + 3 + 4 + | 1 + 2 + 3 + 4 + | 1 + 2 + 3 + 4 + |

[END]

[Back to top of Sing - Travis](#)

Smells Like Teen Spirit - [Nirvana](#) (Drums)

[Drums version 1 from Gnomefry \(rated 4.048680 / 67 votes\)](#)

Difficulty: Unknown

approx 110 bpm

[0:00]

<-----x3----->
H|-----|--x--x--x----|
S|-----|f--f--f--f---|
B|-----|-o-o-o-o-o-o-o-|

[0:09]

<-----x7----->
C|x-----|x-----|
H|---o---o---o---|---o---o---|
S|---o---o-o-o---|---o-----000000|
B|o---o---o-00--o-|o---o---o-o-----|
F|-----|-----x-----|

0:25 [VERSE]

<-----x5----->
<--x3--> <--x3-->
H|x-x-x-x-|x-x-x-o-|x-x-x-x-|x-x-o---|
S|---o---|---o---|---o---|---o---|
B|o-o-----|o-o-----|o-o-----|o-o-----|

0:50 [BRIDGE]

<-----x2-----> <-----x2----->
1. 2.
<--x3--> <--x2-->
C|x-----|-----|x-----|-----|-----|-----|
H|---o-o-|o-o-o-o-|---o-o-|o-o-o-o-|o-o-o-o-|-----|
S|---o---|---o---|---o---|---o---|---o---|00000000|ooo-f---|
B|o-o-----|o-o-----|o-o---o-|o-o---o-|o-o---o-|o-o-o-o-|o---o---o-|

[1:06 CHORUS]

<-----x8-----> <-----x3----->
C|x-----|x---x---x---x---|x---x---x---x---|
H|---o---o---o---|-----|-----|
S|---o---o-o-o---|---o---o-o-o---|---o---o---o---|
B|o---o---o-00--o-|o---o---o-00--o-|o---o---00--00--o-|

[1:31 HEAVY BIT]

<-----x2----->
1. 2.
C|x-----**-----|x-----|x-----| * Mysterious triplet
H|---o-**o-----|---o-o---o---o-|---o---o-----| on either the tom,
S|---o-**o-----|---o---f---|---o-----| the bass drum(s)
T|-----**-----|-----f---|-----000000| or a combination
B|o-o---**--o---|o-o---o-o-o-o-o-|o-o---o-o-----| of the two.
F|-----**---x---|-----|-----x-----|

1:39 [VERSE]

2:04 [BRIDGE]

2:20 [CHORUS]

2:44 [HEAVY BIT]

[2:53]

<-----x15----->
C|x-----|x-----|
H|---o---o---o---|---o---o-----|
S|---o---o-o-o---|---o---o-0000000|
B|o---o---o-00--o-|o---o---o-----|

3:25 [VERSE]

3:50 [BRIDGE]

[4:06]


```
<-----x8-----> <-----x4-----><-----x7----->
C|x-----|x---x---x---x---|x---x---x---x---|x---x---x-----|x|
H|---o---o---o---|-----|-----|-----|
S|---o---o---o---|---o---o---o---|---o---o---o---|---o---o---f---|-|
B|o---o---o---o---|o---o---o---o---|o---o---o---o---|o---o---o---o---|o|
```

C = Crash cymbal(s)
H = Hi-hat (x=closed, o=open)
S = Snare
T = Tom
B = Bass
F = hi-hat w/ Foot

[Back to top of Smells Like Teen Spirit - Nirvana](#)

Somebody That I Used To Know - [Gotye](#) (Chords)

[Chords version 5 from guitartabs.cc \(3 ratings\)](#)

Difficulty: Unknown

[Am](#): x02210
[F](#): 133211
[G](#): 320003
[am](#): x02210
[f](#): 133211
[g](#): 320003

capo 5 version
[am](#), [g](#), [f](#)

Intro: [am](#), [g](#), [am](#), [g](#) x5

Verse:
[am](#) [g](#) [am](#) [g](#) [am](#) [g](#) [am](#) [g](#)
Now and then I think of when we were together

Like when you said you felt so happy you could die

Told myself that you were right for me

But felt so lonely in your company

But that was love and it's an ache I still remember

[am](#), [g](#), [am](#), [g](#) x4

Verse 2:
[am](#), [g](#), [am](#), [g](#), [am](#), [g](#), [am](#), [g](#)
You can get addicted to a certain kind of sadness

Like resignation to the end

Always the end

So when we found that we could not make sense

Well you said that we would still be friends

But I'll admit that I was glad that it was over

Chorus:
[am](#) [g](#) [f](#) [g](#)
But you didn't have to cut me off
[am](#) [g](#) [f](#)
Make out like it never happened
[g](#) [am](#)
And that we were nothing
[g](#) [f](#) [g](#)
And I don't even need your love
[am](#) [g](#)
But you treat me like a stranger
[f](#) [g](#)
And that feels so rough

You didn't have to stoop so low

Have your friends collect your records

And then change your number

I guess that I don't need that though

Now you're just somebody that I used to know

Verse 3:

am g am g am g am g

Now and then I think of all the times you screwed me over

am g f g am g am g

But had me believing it was always something that I'd done

f am g

And I don't wanna live that way

f am g

Reading into every word you say

f am g

You said that you could let it go

f am g

And I wouldn't catch you hung up on somebody that you used to know...

Chorus:

But you didn't have to cut me off

Make out like it never happened

And that we were nothing

And I don't even need your love

But you treat me like a stranger

And that feels so rough

You didn't have to stoop so low

Have your friends collect your records

And then change your number

I guess that I don't need that though

Now you're just somebody that I used to know

am g f g

I used to know

am g f g

That I used to know x2

am g f g

Somebody...

Ends on Am

[Back to top of Somebody That I Used To Know - Gotye](#)

Someone Like You - [Adele](#) (Chords)

[Chords version 1 from Unregistered \(rated 4.843250 / 7559 votes\)](#)

Capo: 2

Tonality: G

Difficulty: novice

Tuning: Standard

Verses & prechorus: 68 bpm, triplet:0, denominator:16, 16 measures

↓ ↓ ↑ ↑ ↓ ↑ ↑ ↓ ↓ ↑ ↑ ↓ ↓ ↑

1 & 2 & 3 & 4 &

└─┘ └─┘ └─┘ └─┘ └─┘ └─┘ └─┘

Chorus: 68 bpm, triplet:0, denominator:16, 16 measures

↓ ↓ ↑ ↑ ↓ ↓ ↓ ↓ ↓ ↑ ↑ ↓ ↓ ↑

1 & 2 & 3 & 4 &

└─┘ └─┘ └─┘ └─┘ └─┘ └─┘ └─┘

[Am](#): x02210

[Bm](#): x24432

[C](#): x32010

[D](#): xx0232

[Em](#): 022000

[G](#): 320003

"Someone Like You" by Adele

CAPO: II

[Intro]

[G](#) [Bm](#) [Em](#) [C](#)

[Verse 1]

[G](#) [Bm](#)

I heard that you're settled down

[Em](#) [C](#)

That you found a girl and you're married now

[G](#) [Bm](#)
I heard that your dreams came true
[Em](#) [C](#)
Guess she gave you things I didn't give to you
[G](#) [Bm](#)
Old friend, why are you so shy?
[Em](#) [C](#)
Ain't like you to hold back or hide from the light

[Pre-Chorus]
[D](#) [Em](#)
I hate to turn up out of the blue uninvited
[C](#)
But I couldn't stay away, I couldn't fight it
[D](#) [Em](#)
I'd hoped you'd see my face and that you'd be reminded
[C](#)
That for me it isn't over

[Chorus]
[G](#) [D](#) [Em](#) [C](#)
Never mind, I'll find someone like you
[G](#) [D](#) [Em](#) [C](#)
I wish nothing but the best for you two
[G](#) [D](#) [Em](#) [C](#)
Don't forget me, I beg, I'll remember you said
[G](#) [D](#) [Em](#) [C](#)
Sometimes it lasts in love but sometimes it hurts instead
[G](#) [D](#) [Em](#) [C](#)
Sometimes it lasts in love but sometimes it hurts instead

[Verse 2]
[G](#) [Bm](#)
You know how the time flies
[Em](#) [C](#)
Only yesterday was the time of our lives
[G](#) [Bm](#)
We were born and raised in a summer haze
[Em](#) [C](#)
Bound by the surprise of our glory days

[Pre-Chorus]
[D](#) [Em](#)
I hate to turn up out of the blue uninvited
[C](#)
But I couldn't stay away, I couldn't fight it
[D](#) [Em](#)
I'd hoped you'd see my face and that you'd be reminded
[C](#)
That for me it isn't over

[Chorus]
[G](#) [D](#) [Em](#) [C](#)
Never mind, I'll find someone like you
[G](#) [D](#) [Em](#) [C](#)
I wish nothing but the best for you two
[G](#) [D](#) [Em](#) [C](#)
Don't forget me, I beg, I'll remember you said
[G](#) [D](#) [Em](#) [C](#)
Sometimes it lasts in love but sometimes it hurts instead, yeah

[Bridge]
[D](#)
Nothing compares, no worries or cares
[Em](#)
Regrets and mistakes, they are memories made
[C](#) [Am](#) [G](#) [C](#)
Who would have known how bittersweet this would taste?

[Chorus]
[G](#) [D](#) [Em](#) [C](#)
Never mind, I'll find someone like you
[G](#) [D](#) [Em](#) [C](#)
I wish nothing but the best for you...
[G](#) [D](#) [Em](#) [C](#)
Don't forget me, I beg, I'll remember you said
[G](#) [D](#) [Em](#) [C](#)
Sometimes it lasts in love but sometimes it hurts instead

[Chorus]
[G](#) [D](#) [Em](#) [C](#)
Never mind, I'll find someone like you
[G](#) [D](#) [Em](#) [C](#)

I wish nothing but the best for you two
Don't forget me, I beg, I'll remember you said
Sometimes it lasts in love but sometimes it hurts instead
Sometimes it lasts in love but sometimes it hurts instead

[Outro]

[G](#)

[Back to top of Someone Like You - Adele](#)

Someone Like You - [Adele](#) (Chords)

[Chords version 1 from guitartabs.cc \(0 ratings\)](#)

Difficulty: Unknown

[Am](#): x02210

[C](#): x32010

[D](#): xx0232

[Em](#): 022000

[G](#): 320003

* Adele - Someone like you *

(simplified)

[G](#)

i heard

[D](#)

that you'll settle down

[Em](#)

that you've found a girl

[C](#)

and you're married now

[G](#)

i heard

[D](#)

that your dreams came true

[Em](#)

guess she gave you things

[C](#)

i didn't give to you

[G](#)

old friend

[D](#)

why are you so shy

[Em](#)

it ain't like you to hold back

[C](#)

or hide from the light

[Am](#)

[C](#)

i hate to turn up out of the blue uninvited

[Em](#)

[D](#)

but i couldn't stay away, i couldn't fight it

[Am](#)

[C](#)

i'd hoped you'd see my face and that you'd be reminded

[Em](#)

[D](#)

that for me it isn't over

[G](#)

never mind

[D](#)

[Em](#)

[C](#)

i'll find someone like you

[G](#)

[D](#)

[Em](#)

[C](#)

i wish nothing but the best for you too

[G](#)

don't forget me

[D](#)

i beg

[Em](#)

[C](#)

i remember you said

[G](#)

sometimes it lasts in love

[D](#)

[Em](#)

[C](#)

but sometimes it hurts instead

G

sometimes it lasts in love

D

Em

C

but sometimes it hurts instead

G

you'd know

D

how the time flies

Em

only yesterday

C

was the time of our lives

G

we were born and raised

D

in a summer haze

Em

bound by the surprise

C

of our glory days

Am

C

i hate to turn up out of the blue uninvited

Em

D

but i couldn't stay away, i couldn't fight it

Am

C

i'd hoped you'd see my face and that you'd be reminded

Em

D

C

D

that for me it isn't over yet

G

never mind

D

Em

C

i'll find someone like you

G

D

Em

C

i wish nothing but the best for you too

G

don't forget me

D

i beg

Em

C

i remember you said

G

sometimes it lasts in love

D

Em

C

but sometimes it hurts instead

Am

nothing compares

C

Em

no worries, okays, regrets and mistakes

D

they're memories made

Am

who would have known

C

Em

D

C

D

how bittersweet this would taste

G

never mind

D

Em

C

i'll find someone like you

G

D

Em

C

i wish nothing but the best for you too

G

don't forget me

D

i beg

Em

C

i remember you said

G

sometimes it lasts in love

D
Em
C
but sometimes it hurts instead
G
sometimes it lasts in love
D
Em
C
but sometimes it hurts instead

[Back to top of Someone Like You - Adele](#)

Someone Like You - [Adele](#) (Tab)

[Tab version 2 from guitartabs.cc \(3 ratings\)](#)
Difficulty: Unknown

Am: x02210
F: 133211

CAPO 4

Intro:

F
Am
E|-----|
B|-----1-----1-----1-----1-----1-----1-----1-----1-----|
G|---2---2---2---2---2---2---2---2---2---2---2---2---2---2---2---2---|
D|---3---3---3---3---3---3---2---2---2---2---2---2---2---2---2---2---|
A|-----|
E|-----|

D
B
Start couplet: I
E|-----|
B|-----3-----3-----3-----3-----3-----3-----3-----3-----|
G|---2---2---2---2---2---2---2---2---3---3---3---3---3---3---3---3---|
D|---0---0---0---0---0---0---3---3---3---3---3---3---3---3---3---3---|
A|-----|
E|-----|

heard
that you're
settled down,
That you
E|-----|
B|-----1-----1-----1-----1-----1-----1-----1-----1-----|
G|---2---2---2---2---2---2---2---2---2---2---2---2---2---2---2---2---|
D|---3---3---3---3---3---3---2---2---2---2---2---2---2---2---2---2---|
A|-----|
E|-----|

found a girl
and you're
married now,
E|-----|
B|-----3-----3-----3-----3-----3-----3-----3-----3-----|
G|---2---2---2---2---2---2---2---2---3---3---3---3---3---3---3---3---|
D|---0---0---0---0---0---0---3---3---3---3---3---3---3---3---3---3---|
A|-----|
E|-----|

I
heard
that your dreams came true,
Guess she
E|-----|
B|-----1-----1-----1-----1-----1-----1-----1-----1-----|
G|---2---2---2---2---2---2---2---2---2---2---2---2---2---2---2---2---|
D|---3---3---3---3---3---3---2---2---2---2---2---2---2---2---2---2---|
A|-----|
E|-----|

gave you things
I didnt't give to you,
Old
E|-----|
B|-----3-----3-----3-----3-----3-----3-----3-----3-----|
G|---2---2---2---2---2---2---2---2---3---3---3---3---3---3---3---3---|
D|---0---0---0---0---0---0---3---3---3---3---3---3---3---3---3---3---|
A|-----|
E|-----|

friend,
why are you so shy?
It ain't
E|-----|
B|-----1-----1-----1-----1-----1-----1-----1-----1-----|
G|---2---2---2---2---2---2---2---2---2---2---2---2---2---2---2---2---|
D|---3---3---3---3---3---3---2---2---2---2---2---2---2---2---2---2---|
A|-----|
E|-----|

you to hold back
or hide
from the light
E|-----|
B|-----3-----3-----3-----3-----3-----3-----3-----3-----|
G|---2---2---2---2---2---2---2---2---3---3---3---3---3---3---3---3---|
D|---0---0---0---0---0---0---3---3---3---3---3---3---3---3---3---3---|

A|-----|
E|-----|

Pre-chorus:

I hate to turn... blue uninvited but I couldn't.. I couldn't fight it...
E|-----|
B|-----1-----1-----3-----3-----3-----3-----3-----3-----|
G|-----2---2---2---2---2---2---2---2---3---3---3---3---3---3---3---3-----|
D|--2-----2-----0-----0-----3-----3-----3-----3-----|
A|-----|
E|-----|

I'd hoped you'd... that you'd be.. me it isn't over

E|-----|
B|-----1-----1-----3-----3-----3-----3-----3-----3-----|
G|-----2---2---2---2---2---2---2---2---3---3---3---3---3---3---3---3-----|
D|--2-----2-----0-----0-----3-----3-----3-----3-----|
A|-----|
E|-----|

Chorus:

Nevermind I'll find someone like you
E|-----|
B|-----1-----1-----1-----1-----2-----2-----3-----3-----|
G|-----2---2---2---2---2---2---2---2---3---3---3---3---3---3---3---3-----|
D|--3-----3-----2-----2-----0-----0-----3-----3-----|
A|-----|
E|-----|

nothing but the best for you too don't for-
E|-----|
B|-----1-----1-----1-----1-----2-----2-----3-----3-----|
G|-----2---2---2---2---2---2---2---2---3---3---3---3---3---3---3---3-----|
D|--3-----3-----2-----2-----0-----0-----3-----3-----|
A|-----|
E|-----|

get me I beg I re-member you said sometimes it
E|-----|
B|-----1-----1-----1-----1-----2-----2-----3-----3-----|
G|-----2---2---2---2---2---2---2---2---3---3---3---3---3---3---3---3-----|
D|--3-----3-----2-----2-----0-----0-----3-----3-----|
A|-----|
E|-----|

lasts in love but sometimes it hurts instead
E|-----|
B|-----1-----1-----1-----1-----2-----2-----3-----3-----|
G|-----2---2---2---2---2---2---2---2---3---3---3---3---3---3---3---3-----|
D|--3-----3-----2-----2-----0-----0-----3-----3-----|
A|-----|
E|-----|

Verse 2 is exactly the same as the first but with these lyrics:

You know, how the
time flies only
yesterday was the
time of our lives we were
born and raised in a
summer haze bound by
the surprise
of our glory days

(Pre-chorus)

(Chorus)

Bridge:

E|-----|
B|-----1-----1-----1-----1-----3-----3-----3-----3-----|
G|-----2---2---2---2---2---2---2---2---2---2---2---2---2---2---2---2-----|
D|--2-----2-----2-----2-----0-----0-----0-----0-----|
G|-----|
E|-----|

E|-----|
B|-----3-----3-----3-----3-----3-----3-----5-----5-----|

```
G|--2---2---2---2---2---2---2---2---3---3---3---3---5---5---5---5-----|
D|0-----0-----0-----0-----5-----5-----7-----7-----7-----|
G|-----|
E|-----|
```

```
E|-----|
B|-----3-----3-----3-----3-----|
G|---3---3---3---3---3---3---3---3-----|
D|--3-----3-----3-----3-----|
G|-----|
E|-----|
```

And then for the next (3rd) chorus, pluck the strings you use in the chorus once:

```
Never mind I'll find, someone like you I wish
E|-----|
B|--1-----1-----3-----3-----|
G|--2-----2-----2-----3-----|
D|--3-----2-----0-----3-----|
G|-----|
E|-----|
nothing but the best for you too Don't for-
```

```
E|-----|
B|--1-----1-----3-----3-----|
G|--2-----2-----2-----3-----|
D|--3-----2-----0-----3-----|
G|-----|
E|-----|
```

Then start tabbing again, but slow:

```
get me I beg I re-
E|-----|
B|-----1-----1-----|
G|-----2-----2-----2-----2-----|
D|--3-----2-----|
G|-----|
E|-----|
```

```
member you said sometimes it
E|-----|
B|-----3-----3-----|
G|-----2-----2-----3-----3-----|
D|--0-----3-----|
G|-----|
E|-----|
```

```
lasts in love but sometimes it hurt in-
E|-----|
B|-----1-----1-----|
G|-----2-----2-----2-----2-----|
D|--3-----2-----|
G|-----|
E|-----|
```

```
stead
E|-----|
B|-----3-----3-----|
G|-----2-----2-----3-----3-----|
D|--0-----3-----|
G|-----|
E|-----|
```

And then do the chorus fast again. End by repeating plucking the last chord and that was it! Enjoy:)

[Back to top of Someone Like You - Adele](#)

Something - [The Beatles](#) (Acoustic Chords)

[Chords version 2 from aerocom \(rated 4.816740 / 426 votes\)](#)

Difficulty: intermediate

Tuning: Standard

[A](#): x02220
[A/E](#): 002220
[Am](#): x02210
[Am7](#): x02010
[AmMaj7](#): x02110
[C](#): x32010
[C#m/G#](#): 446654
[C/E](#): 032010

[C7](#): x32310
[Cmaj7](#): x32000
[D](#): xx0232
[D7](#): xx0212
[Eb](#): xx1343
[F](#): 133211
[F#m7](#): 202220
[G](#): 320003
[G/B](#): x20003

Something - The Beatles (George Harrison)

Tabbed by: Rhys Gabriel

Tuning: Standard (EADGBE)

Alright, the other versions don't seem to be quite the way it was meant to be played (half step or full step up). So hope this helps, especially for those who love the Anthology acoustic version much better than the Abbey Road version. The big difference is that Abbey Road is played just like this, but Anthology plays it in the key of A, so if you choose to play it like that, you will have to use the transposer and set it to -3 (Three half steps down.) Otherwise, that's all. Hope y'all like my first tab! (Thank you to carriep63 for the edits (And for the second time as well, sounds much better.)) Now this is the Anthology version, so not everything will sound exactly like the recordings on Abbey Road. For me personally, I like playing an Em at the second line of the verse instead of a C, but the C sounds much more correct, and I personally do C# at the end of the verse, but Eb sounds much better when the B string is brought out. Hope you enjoy!

(Chords)

[Am](#) x02210
[AmMaj7](#) x02110
[Am7](#) x02010
[A](#) x02220
[A/E](#) 002220
[C](#) x32010
[C/E](#) 032010
[C#m/G#](#) 446654
[Cmaj7](#) x32000
[C7](#) x32310
[D](#) xx0232
[D7](#) xx0212
[Eb](#) xx1343
[F](#) 133211
[F#m7](#) 242222
[G](#) 320003 (320033 also works well with this song)
[G/B](#) x20033

[Verse 1]

[C](#) [Cmaj7](#)
Something in the way she moves
[C7](#) [F](#) [F C/E](#)
Attracts me like no other lover
[D7](#) [G Am7 G/B](#)
Something in the way she woos me
[Am](#) [AmMaj7](#)
I don't want to leave her now
[Am7](#) [D7](#)
You know I believe and how

[F Eb G](#)

[Verse 2]

[C](#) [Cmaj7](#)
Somewhere in her smile she knows
[C7](#) [F](#) [F C/E](#)
That I don't need no other lover
[D](#) [G Am7 G/B](#)
Something in her style that shows me, yeah
[Am](#) [AmMaj7](#)
I don't want to leave her now
[Am7](#) [D7](#)
You know I believe and how

[F Eb G A](#)

[Bridge]

[A](#) [C#m/G#](#) [F#m7](#) [A/E](#)

You're asking me, will my love grow?

I don't know, I don't know

You stick around now it may show

I don't know, I don't know

[Instrumental]

C Cmaj7 C7 F C/E D G Am7 G/B Am AmMaj7 Am7 D7 F Eb G

[Verse 3]

Something in the way she knows
And all I have to do is think of her
Something in the things she shows me
I don't want to leave her now
You know I believe and how

F Eb G

[Outro]

C Cmaj7 C7 F C/E D G Am7 G/B Am AmMaj7

You know I believe in how

F Eb G A
F Eb G C

[Back to top of Something - The Beatles](#)

Something - [The Beatles](#) (Chords)

[Chords version 2 from theMARSvolta5 \(rated 4.802060 / 1844 votes\)](#)

Tonality: C
Difficulty: intermediate
Tuning: Standard

All: 68 bpm, triplet:0, denominator:8, 8 measures

↓ ↑ ↓ ↑ ↓ ↑ ↓ ↑
1 & 2 & 3 & 4 &
□ □ □ □

- A: x02220
- A(maj7): x02120
- A/E: 002220
- Am: x02210
- Am(maj7): x02110
- Am7: x02010
- C: x32010
- C#/G#: 446654
- C7: x32310
- Cmaj7: x32000
- D: xx0232
- D7: xx0212
- D9: xx0210
- Eb: xx1343
- F: 133211
- F#/m7: 202220
- F/E: 003211
- G: 320003
- G/A: x00003
- G/D: xx0003
- G7/B: x20001

Lick 1 (F to C)

F	Eb	G/D	C												
1	+	2	+	3	+	4	+	1	+	2	+	3	+	4	+
e ----- -----															
B ---10-13-10-11-----12----- 13-----															
G -----br----- -----															
D ----- -----															

A|-----|-----|
E|-----|-----|

Lick 2 (F to A)

[F](#) [Eb](#) [G/D](#) [A](#)
1 + 2 + 3 + 4 + 1 + 2 + 3 + 4 +
e|-----|-----|
B|---10--13--10--11-----12-----|14-----|
G|-----br-----|-----|
D|-----|-----|
A|-----|-----|
E|-----|-----|

[Middle 8]

Walkdown 1 (A to A)	Walkdown 2 (C to C)
A 1 + 2 + 3 + 4 + 1 + 2 + 3 + 4 +	C 1 + 2 + 3 + 4 + 1 + 2 + 3 + 4 +
e ----- -----	e ----- -----
B ----- -----	B ----- -----
G 2----- -----	G 0----- -----
D 2----- -----	D 2----- -----2--0--
A 0----- -----	A 3-----2-----0--
E -----4-----3-- --2-----1--0--	E -----3----- (0) -----

[Chords]

G/D x-x-0-4-3-3
Cmaj7 x-3-2-0-0-0
C7 x-3-2-3-1-0
F/E x-x-2-2-1-x
G/A x-0-0-0-0-x
G7/B x-2-3-0-0-x
Am(maj7) x-0-2-1-1-0
Am7 x-0-2-0-1-0
D9 x-5-4-5-3-0 or x-5-4-5-5-x
C#m/G# 4-4-6-6-5-4
F#m7 2-4-2-2-2-2

[Intro]

| [F](#) [Eb](#) [G/D](#) |
(Lick 1)

[Verse 1]

[C](#) [Cmaj7](#)
Something in the way she moves,
[C7](#) | [F](#) [F F/E](#) |
Attracts me like no other lover.
[D7](#) | [G](#) [G/A](#) [G7/B](#) |
Something in the way she woos me.
[Am](#) [Am\(maj7\)](#)
I don't wanna leave her now,
[Am7](#) [D9](#) | [F](#) [Eb](#) [G/D](#) |
You know I believe, and how. (Lick 1)

[Verse 2]

[C](#) [Cmaj7](#)
Somewhere in her smile she knows,
[C7](#) | [F](#) [F F/E](#) |
That I don't need no other lover.
[D7](#) | [G](#) [G/A](#) [G7/B](#) |
Something in her style that shows me.
[Am](#) [Am\(maj7\)](#)
I don't wanna leave her now,
[Am7](#) [D9](#) | [F](#) [Eb](#) [G/D](#) | [A](#) |
You know I believe and how (Lick 2)

[Middle 8]

[A](#) [C#m/G#](#) [F#m7](#) [A/E](#)
You're asking me will my love grow,
 [D](#) [G](#) [A](#)
I don't know, I don't know (Walkdown 1)
[A](#) [C#m/G#](#) [F#m7](#) [A/E](#)
You stick around now, it may show,
 [D](#) [G](#) [C](#)
I don't know, I don't know (Walkdown 2)

[Solo]

| [C](#) | [Cmaj7](#) | [C7](#) | [F](#) [F F/E](#) | [D7](#) | [G](#) [G/A](#) [G7/B](#) |
| [Am](#) [A\(maj7\)](#) | [Am7](#) [D9](#) |
| [F](#) [Eb](#) [G/D](#) |
(Lick 1)

[Verse 4]
[C](#) [Cmaj7](#)
Something in the way she knows,
[C7](#) | [F](#) [F F/E](#) |
And all I have to do is think of her.
[D7](#) | [G](#) [G/A](#) [G7/B](#) |
Something in the things she shows me.
[Am](#) [Am\(maj7\)](#)
I don't wanna leave her now.
[Am7](#) [D9](#)
You know I believe and how.

[Outro]
| [F](#) [Eb](#) [G/D](#) | [A](#) |
(Lick 2)
| [F](#) [Eb](#) [G/D](#) | [C](#) |
(Lick 1)

[Back to top of Something - The Beatles](#)

Something - [The Beatles](#) (Ukulele)

[Ukulele version 1 from Pelusteriano \(rated 4.879550 / 633 votes\)](#)

Tonality: C
Difficulty: novice
Tuning: G C E A

All: 112 bpm, triplet:1, denominator:8, 12 measures

↓ ↑ ↓ ↑ ↓ ↑ ↓ ↑
1 2 3 4
┌┐ ┌┐ ┌┐ ┌┐
└3┘ └3┘ └3┘ └3┘

- [A](#): 2100
- [A7](#): 0100
- [Am](#): 2000
- [Am7](#): 0000
- [AmM7](#): 1000
- [Amaj7](#): 1100
- [C](#): 0003
- [C7](#): 0001
- [Cmaj7](#): 0002
- [D](#): 2220
- [D7](#): 2223
- [Eb](#): 0331
- [F](#): 2010
- [F#m](#): 2120
- [G](#): 0232

Originally released at October 6, 1969, as the 51st overall single, also included in the album "Abbey Road". It is regarded as one of the best songs in Abbey Road and is also considered one of the best love songs in english. After "Yesterday", "Something" is the second most covered Beatles song of all time.

During its airtime, Something achieved

- #1 in Australia Go-Set top 40, Canada RPM top 100, New Zealand Listener, US Hot 100, West German Media Control
- #2 in Norwegian VG-list singles
- #3 in Irish singles
- #4 in UK singles
- #5 in Swedish Kvällstoppen

Since the "Concert for George", Paul McCartney has being playing a rendition where the first half of the song (before the guitar solo) is played using a ukulele which is tuned down two steps (f-Bb-D-G); the song is then played in its original key from the solo onwards. Until now, Paul keeps playing this rendition in his live performances.

Tabbed by Pelusteriano
Contact at my UG profile
Written by George Harrison
Key of C major, change to A

Chords (4th to 1st, in order of appearance)
C 0003 Cmaj7 0002 C7 0001 F 2010 D 2225 or 2220 D7 2223 or 2020 G 0232
Am 2000 AmM7 1000 Am7 0000 A 2100 Amaj7 2140 A7 2130 F#m 2120

[VERSE I]

[C](#) [Cmaj7](#)
Something in the way she moves
[C7](#) [F](#)
Attracts me like no other lover
[D](#) [D7](#) [G](#)
Something in the way she woos me
[Am](#) [AmM7](#)
I don't want to leave her now
[Am7](#) [D7](#)
You know I believe and how
[F](#) [Eb](#) [G](#)
Uh, uh-uh, uh, uh
(Playing tip: In this part you hum the song's iconic riff)

[VERSE II]

[C](#) [Cmaj7](#)
Somewhere in her smile she knows
[C7](#) [F](#)
That I don't need no other lover
[D](#) [D7](#) [G](#)
Something in her style that shows me
[Am](#) [AmM7](#)
I don't want to leave her now
[Am7](#) [D7](#)
You know I believe and how
[F](#) [Eb](#) [G](#) [A](#)
Uh, uh-uh, uh, uh, uh (key change)

[Chorus]

[A](#) [Amaj7](#) [A7](#) [F#m](#)
You're asking me will my love grow
[D](#) [G](#) [A](#)
I don't know, I don't know
[Amaj7](#) [A7](#) [F#m](#)
You stick around now it may show
[D](#) [G](#) [C](#) (key change)
I don't know, I don't know

[C](#) Playing tip: Tie the C chord with the next section
-3--2--0-----	-3---
-0-----3--0----	-0---
-0-----2-----	-0---
-0-----	-0---

[GUITAR SOLO]

[C](#)	%	[Cmaj7](#)	%
[C7](#)	%	[F](#)	[F](#) [Am](#)
[D](#)	[D7](#)	[G](#)	%
[Am](#)	[AmM7](#)	[Am7](#)	[D7](#)
[F](#)	[Eb](#) [G](#)		

[VERSE III]

[C](#) [Cmaj7](#)
Something in the way she knows
[C7](#) [F](#)
And all I have to do is think of her
[D](#) [D7](#) [G](#)
Something in the things she shows me
[Am](#) [AmM7](#)
I don't want to leave her now
[Am7](#) [D7](#)
You know I believe and how
[F](#) [Eb](#) [G](#) [A](#)
Uh, uh-uh, uh, uh uh
[F](#) [Eb](#) [G](#) [C](#)
Uh, uh-uh, uh, uh uh

[Back to top of Something - The Beatles](#)

Space Oddity - David Bowie (Chords)

[Chords version 1 from Unregistered \(rated 4.883650 / 8452 votes\)](#)

Tonality: C

Difficulty: intermediate

Tuning: Standard

Pre-verse & chorus: 68 bpm, triplet:0, denominator:16, 16 measures

↓ ↑ ↓ ↑ ↑ ↓ ↑ ↓ ↑
1 & 2 & 3 & 4 &
⏟ ⏟ ⏟ ⏟ ⏟ ⏟ ⏟ ⏟

Verse: 68 bpm, triplet:0, denominator:16, 16 measures

↓ ↓ ↑ ↓ ↓ ↑ ↑ ↓ ↓ ↓ ↑
1 & 2 & 3 & 4 &
⏟ ⏟ ⏟ ⏟ ⏟ ⏟ ⏟ ⏟

Instrumental: 70 bpm, triplet:0, denominator:16, 16 measures

[illegible]

A: x02220
Am: x02210
Am/G: 302210
Bb: x13331
C: x32010
C/G: 332010
D: xx0232
D/F#: 254232
E: 022100
E7: 020100
Em: 022000
F: 133211
Fm: 133111
Fmaj7: xx3210
G: 320003

[Intro]

Fmaj7 Em Fmaj7 Em
Fmaj7 Em Fmaj7 Em

[Pre-Verse]

C Ground control to Major Tom Em
C Ground control to Major Tom Em
Am Am/G D/F#
 Take your protein pills and put your helmet on
C Em
 Ground control to Major Tom
C Em
 Commencing countdown engines on
Am Am/G D/F#
 Check ignition and may God's love be with you

[Verse 1]

C This is ground control to Major Tom
 F
 You've really made the grade
 Fm C F
 And the papers want to know whose shirt you wear
 Fm C F
 Now it's time to leave the capsule if you dare
 C E
 This is Major Tom to ground control
 F
 I'm stepping through the door
 Fm C F
 And I'm floating in a most peculiar way
 Fm C F
 And the stars look very different today

[Chorus]

Fmaj7 Em
For here am I sitting in a tin can
Fmaj7 Em
Far above the world

[Bb](#) [Am](#) [G](#) [F](#)
Planet Earth is blue and there's nothing I can do

[Instrumental]
[C](#) [F](#) [G](#) [A](#) [A](#)
[C](#) [F](#) [G](#) [A](#) [A](#)
[Fmaj7](#) [Em](#) [A](#) [C](#) [D](#) [E](#)

[Verse 2]
[C](#) [E](#)
Though I'm past one hundred thousand miles
[F](#)
I'm feeling very still
[Fm](#) [C](#) [F](#)
And I think my spaceship knows which way to go
[Fm](#) [C](#) [F](#)
Tell my wife I love her very much she knows

[Bridge]
[G](#) [E7](#) [Am](#) [C/G](#)
Ground control to Major Tom, your circuit's dead, there's something wrong
[D/F#](#)
Can you hear me Major Tom?
[C](#)
Can you hear me Major Tom?
[G](#)
Can you hear me Major Tom? Can you...

[Chorus]
[Fmaj7](#) [Em](#)
Here am I floating 'round my tin can
[Fmaj7](#) [Em](#)
Far above the Moon
[Bb](#) [Am](#) [G](#) [F](#)
Planet Earth is blue and there's nothing I can do

[Outro]
[C](#) [F](#) [G](#) [A](#) [A](#)
[C](#) [F](#) [G](#) [A](#) [A](#)
[Fmaj7](#) [Em](#) [A](#) [C](#) [D](#) [E](#)

[Back to top of Space Oddity - David Bowie](#)

Space Oddity - [David Bowie](#) (Tab)

[From songsterr.com](#)

Capo: 0
Difficulty: VERY_EASY
[Back to top of Space Oddity - David Bowie](#)

Space Oddity - [David Bowie](#) (Tab)

[Tab from tabs4acoustic.com](#)

Key: Major
Difficulty: Unknown

Tempo: 72bpm, Time signature: 4/4
No rhythm pattern for this song yet..

[A](#): x02220
[A#](#): x13331
[Am](#): x02210
[C](#): x32010
[D](#): xx0232
[E](#): 022100
[Em](#): 022000
[F](#): 133211
[FMaj7](#): xx3210
[Fm](#): 133111
[G](#): 320033
[G9](#): 353435

D7/F# : 200212

Intro:
[Fmaj7][[Em](#)][Fmaj7][[Em](#)]

[C](#) [Em](#)
Ground control to Major Tom
[C](#) [Em](#)

Ground control to Major Tom
Am - Am7/G - D7/F#
Take your protein pills and put your helmet on
C Em
Ground control to Major Tom
C Em
Commencing countdown engines on
Am - Am7/G - D7/F#>let ring
Check ignition and may God's love be with you

(NC) x3

C E
This is ground control to Major Tom
F
You've really made the grade
Fm - C - F
And the papers want to know whose shirt you wear
Fm - C - F
Now it's time to leave the capsule if you dare

C E
This is Major Tom to ground control
F
I'm stepping through the door
Fm - C - F
And I'm floating in a most peculiar way
Fm - C - F
And the stars look very different today

Fmaj7 Em
For here am I sitting in a tin can
Fmaj7 Em
Far above the world
A# - Am - G - F
Planet earth is blue and there's nothing I can do

Interlude:
[C--F--G-A-] x2
[Fmaj7][Em][A][C][D][E]

C E
Though I'm cross one hundred thousand miles
F
I'm feeling very still
Fm - C - F
And I think my spaceship knows which way to go
Fm - C - F
Tell my wife I love her very much, she knows

G - G9 - Am - C -
Ground control to Major Tom, your circuit's dead, there's something wrong
D
Can you hear me Major Tom?
C
Can you hear me Major Tom?
G
Can you hear me Major Tom? Can you...

Fmaj7 Em
For here am I sitting in a tin can
Fmaj7 Em
Far above the world
A# - Am - G - F
Planet earth is blue and there's nothing I can do

[C--F--G-A-] x2
[Fmaj7][Em][A][C][D][E]
[E] (fade out)

[Back to top of Space Oddity - David Bowie](#)

Stairway To Heaven - [Led Zeppelin](#) (Guitar Pro)

[Guitar Pro version 1 from Unregistered \(rated 4.816560 / 1641 votes\)](#)

Difficulty: Unknown
Tuning: Standard

[Back to top of Stairway To Heaven - Led Zeppelin](#)

Stairway To Heaven - [Led Zeppelin](#) (Tab)

[Tab version 1 from Unregistered \(rated 4.890290 / 11026 votes\)](#)

Tonality: Am
Difficulty: Unknown
Tuning: Standard

[Intro]

e|-----5-7-----7-|-8-----8-2-----2-|-0-----0-----|-----|
B|-----5-----5-----|---5-----3-----|---1---1---1---|-0-1-1-----|
G|---5-----5-----|---5-----2---|---2-----2-|-0-2-2-----|
D|-7-----6-----|-5-----4-----|-3-----|-----|
A|-----|-----|-----|-2-0-0---0--/8-7-|
E|-----|-----|-----|-----|

e|-----7-----7-|-8-----8-2-----2-|-0-----0-----|-----|
B|-----5---5-----|---5-----3-----|---1---1---1---|-0-1-1-----|
G|---5-----5---|---5-----2---|---2-----2-|-0-2-2-----|
D|---7-----6-----|-5-----4-----|-3-----|-----|
A|-0-----|-----|-----|-2-0-0-----0-2-|
E|-----|-----|-----|-----|

e|-----0-2-----2-|-0-----0-----|-----3-----3-|-3^2-2-2-----|
B|-----3-----|---1-----0h1-----|-1-----1---0-----|---3-3-----|
G|---0-----2---|---2-----2---|---0-----0---|-----|
D|---2-----0-----|-3-----|-2-----|-0---0-0-----|
A|-3-----|-----0---0-2-|-3-----|-----0-2-|
E|-----|-----3-----|-----|

e|-----2-----2-|-0-----0-----|-----2-----|-0-0-0-----|
B|-----1---3-----|---1-----0-1-----|-----1---3---|-1-1-1-----|
G|---0-----2---|---2-----2---|---0-----2-----|-2-2-2-----|
D|---2-----0-----|-3-----|-2-----|-3-3-3-----|
A|-3-----|-----0---0-2-|-3-----|-----|
E|-----|-----|-----|-----|

[Verse]

e|-----5-7-----7-|-8-----8-2-----2-|-0-----0-----|-----|
B|-----5-----5-----|---5-----3-----|---1---1---1---|-0-1-1-----|
G|---5-----5---|---5-----2---|---2-----2-|-0-2-2-----|
D|-7-----6-----|-5-----4-----|-3-----|-----|
A|-----|-----|-----|-2-0-0-----|
E|-----|-----|-----|-----|

There's a lady who's sure all the glitter is gold and she's buying a stairway to heaven When she

e|-----5-7-----7-|-8-----8-2-----2-|-0-----0-----|-----|
B|-----5-----5-----|---5-----3-----|---1---1---1---|-0-1-1-----|
G|---5-----5---|---5-----2---|---2-----2-|-0-2-2-----|
D|-7-----6-----|-5-----4-----|-3-----|-----|
A|-----|-----|-----|-2-0-0-----0-2-|
E|-----|-----|-----|-----|

gets there she knows that if the stores are all closed, with a word she can get what she came for

e|-----2-----2-|-0-----0-----|-----3-----3-|-3p2-2-2-----|
B|-----1---3-----|---1-----1-0-1-----|-1-----1---3---|-1-1-1-----|
G|---0-----2---|---2-----2---|---0-0-----0---|-2---2-----|
D|---2-----0-----|-3-----|-2-----|-0---0-----|
A|-3-----|-----0---0-2-|-3-----|-----0-2-|
E|-----|-----3-----|-----|
Oooh oooh and she's buying a stairway to heaven There's

e|-----0-2-----2-|-0-----|-----2-----2-|-0-0-0-----|
B|-----3-----|---1---1-0-1-----|-1-----1---3---|-1-1-1-----|
G|---0-----2---|---2-----2---|---0-----2---|-2-2-2-----|
D|---2-----0-----|-3-----|-2---0-----|-3-3-3-----|
A|-3-----|-----0-2-|-3-----|-----|
E|-----|-----|-----|-----|

sign on the wall but she wants to be sure because you know sometimes words have two meanings In a

e|-----5-7-----7-|-8-----8-2-----2-|-0---0-----0-----|-----|

B|-----5-----5-----|---5-----3-----|---1---1-----1---| -0-1-1-----|
G|---5-----5-----|---5-----2-----|-----2-----| -0-2-2-----|
D|-7-----6-----|-5-----4-----|-3-----|-----|
A|-----|-----|-----| -2-0-0---0-/-8-7-|
E|-----|-----|-----|-----|
tree by the brook there's a songbird who sings sometimes all of our thoughts are misgiven

e|-----5-7---7---|---8-----2-----|---0-----0---|-----|
B|-----5-5-5---|---5-5-----3-3-----|---1---1-----1-1---| -0-1-1-----3---|
G|-----5-----5---5-|-5---5---2---2-2-|-2---2-2-2-2-|-0-2-2-----0---|
D|-----7-----6-----|-5-----5-4-----4---|-3-----3-----3-|-----0---|
A|-0-0-----|-----|-----| -2-0-0-----2---|
E|-----|-----|-----|-----|

[Chorus]

e|-3---3-3-3-3--0-0-|-2-----2-----|-3--3-3-3-3--0-0---7-|--5---3---5---|
B|-1---1-1-1-1--1-3-|-3--3--3--3-0-0-|-1-1-1-1-1--1-1--8-|--7---5---7---|
G|-2---2-2-2-2--2-2-|-2-----0-0-|-2-2-2-2-2-2-2-2--9-|--7---5---7---|
D|-2---2-2-2-2--2-2-|---0-----|-2-2-2-2-2-2-2-2--0-|-----0-|
A|-----|-----|-----|-----0-|
E|-----|-----|-----|-----|
Oooh it makes me wonder

e|-3---3-3-3-3--0-0-|-2-----2-----|-3--3-3-3-3--0-0---7-|--5---3---5---|
B|-1---1-1-1-1--1-3-|-3--3--3--3-0-0-|-1-1-1-1-1--1-1--8-|--7---5---7---|
G|-2---2-2-2-2--2-2-|-2-----0-0-|-2-2-2-2-2-2-2-2--9-|--7---5---7---|
D|-2---2-2-2-2--2-2-|---0-----|-2-2-2-2-2-2-2-2--0-|-----0-|
A|-----|-----|-----|-----0-|
E|-----|-----|-----|-----|
ooh and it makes me wonder there's a

e|-----|-----|-----0-|--0-----|
B|-----1-----3-|-0h1-----1-----|-----1-----0-|--1-----|
G|-----0-----0-|-2-----2-----|-----0-----0-2-|--2-----|
D|-----2-----0-|-2-----2-----|--2-----0-3-|--2-----|
A|-0h3-----2-|-0-----0-2-|-3-----2-----3-|--0---0-2-|
E|-----|-----|-----1-|-----|
feeling I get when I look to the west and my spirit is crying for leaving In my
and it's whispered that soon if we all call the tune then the piper will lead us to reason and

e|-----|-----|-----0-|--0-----|-----|
B|-----1-----3-|-0h1-----1-----|-----1-----1-|--1-----|---1---3|
G|-----0-----0-|-2-----2-----|-----0-----0-2-|--2-----|---0---0-|
D|-----2-----0-|-2-----2-----|--2-----0-3-|--2-----|---2---0-|
A|-3-----2-|-0-----0-2-|-3-----2-----3-|--0-0-2-|-3---2-|
E|-----|-----|-----1-|-----|
thoughts I have seen rings of smoke through the trees voices of those who stand looking [goto %]
a new day will dawn to those who stand long and the forests will echo with laughter

e|-3-3-3-3-3--0-0---7-|--5---3---5---|-3--3-3-3-3--0-0-|-2----2-2-2-2-0-0-|
B|-1-1-1-1-1--1-1--8-|--7---5---7---|-1-1-1-1-1--1-1-3-|-3----3-3-3-3-0-0-|
G|-2-2-2-2-2--2-2--9-|--7---5---7---|-2-2-2-2-2-2-2-0-|-2----2-2-2-2-0-0-|
D|-2-2-2-2-2--2-2--0-|-----0---|-2-2-2-2-2-2-2-|---0---0-----|
A|-----|-----0-|-----|-----|
E|-----|-----|-----|-----|
whoah

e|-3-3-3-3-3--0-0---7-|--5---3---5---|
B|-1-1-1-1-1--1-1--8-|--7---5---7---|
G|-2-2-2-2-2--2-2--9-|--7---5---7---|
D|-2-2-2-2-2--2-2--0-|-----0---|
A|-----|-----0-|
E|-----|-----|

[Verse]

e|-----|-----|-----0-|--0-----|
B|-----1-----3-|-0h1-----1-----|-----1-----1-|--1-----|
G|-----0-----0-|-2-----2-----|-----0-----0-2-|--2-----|
D|-----2-----0-|-2-----2-----|--2-----0-3-|--2-----|
A|-0h3-----2-|-0-----0-2-|-3-----2-----3-|--0---0-2-|
E|-----|-----|-----1-|-----|
If there's a bustle in your hedgerow don't be alarmed now, it's just a spring clean for the May Queen
Yes, there are two paths you can go by but in the long run there's still time to change the road you're on

e|-----|-----3-3-3-3-3--0-0-|-2----2-2-2-2-----|-3--3-3-3-3--3-0-7-|
B|-----1-----0-|-1-1-1-1-1--1-1-3-|-3----3-3-3-3-0-0-|-1-1-1-1-1--1-1-8-|
G|-----0-----0-|-2-2-2-2-2--0-0-|-2-2-2-2-2-2-2-0-0-|-0---0-2-0-0-0-9-|
D|---2-----0-|-2-2-2-2-2-----|---0---0-----|-2-2-2-2-2-2-----|
A|-3-----2-|-|-----|-----|-----|

E|-----|-----|-----|-----|
and it makes me wonder
e|-5--3--5--|-3--3-3-3--3--0-0-|-2----2-2-2-2-0-0-|-3--3-3-3--3--0-7-|-5--3--5-|
B|-7--5--7--|-1--1-1-1--1--1-3-|-3--3--3-3-3-3-0-0-|-1--1-1-1--1--1-8-|-7--5--7-|
G|-7--5--7--|-2--2-2-2--2--0-0-|-2--2-2-2-2-2-0-0-|-0--0-2-0--0--0-9-|-7--5--7-|
D|-----|2-2-2-2--2-----|-----|2-2-2-2--2-----|-----|
A|-----0-|-----|-----|-----|-----0|
E|-----|-----|-----|-----|-----|
oooh

e|-----|-----|-----0--|--0-----|
B|-----1-----3-|-0h1-----1-----|------1-----1--|--1-----|
G|-----0-----0--|------2-----2-----|------0-----0--2--|--2-----|
D|-----2-----0--|------2-----|-----2-----0--3--|--2-----|
A|-0h3-----2-----|------0-----0--2--|-3-----2-----3--|--0--0-2--|
E|-----|-----|-----1--|-----|

Your head is humming and it won't go in case you don't know the piper's calling you to join him
Dear lady, can you hear the wind blow and did you know your stairway lies in the whispering wind

e|----3-----3--|-2-----0-2-|-3---0-2-3--0-2-|---3-3-2-----|
B|---5-----3--4-|-3-----3-3-3-|-3--3-3-3--3--3-3-|---3-3-3-3-----|
G|-5----5--4-----|-2-----2-2-2-|-2--2-2-2--2--2-2-|---2-2-2-0-----|
D|-----|-----|0--0-0-0--0--0-0-|---0-0-0-2-----|
A|-----|-----|-----|-----3-----|
E|-----|-----|-----|-----|

e|---2-2-2---|---2--2-2--0-0-0-2-|-3-0-2--0-2-|-3-3-3-3-|---2--2-2-0-0-|-0-2-2-0-|
B|-3-3-3-3-1-|-1-3--3-3--3-3-3-3-|-3-3-3-3-3-|-3-3--3-3-3-3-|-3-3-3-3-|
G|-0-0-0-0-0-|-0-0--0-0-----2-2-|-2-2-2-2--2-2-|-2-2-2-0-|-0-0--0-0-0-0-|-0-0-0-0-|
D|-----2-|-----0-0-0-0-|-0-0-0-0--0-0-|-0-0-0-2-|-2-----|-----|
A|-----3-|-----|-----|-----3-|-----|-----|
E|-----|-----|-----|-----|-----|-----|

[Solo]

Am Am7 Fmaj7
e|-----5-----|-----8--8-|
B|-----8-5-----|-----8b10-----|
G|--7b9-----7-5--7p5-|-----|
D|-----7-----|-7p5-----|
A|-----|-8-----|
E|-----|-----|

Am Am7 Fmaj7
e|--8b10--8-5-----|8-----5-----|
B|-----8b10-----|10-8--8h10-----8-5-|
G|-----|10-----7b9-----7-|
D|-----|-----|
A|-----|-----|
E|-----|-----|

Am Am7 Fmaj7
e|-----|-----5-----|
B|-----|-----8-5-----|
G|-5--7p5-----5--5-5-|-7-5--7p5-----|
D|--7--7-5--5-7--7-----|-5-----7--7p5-7p5--|
A|-----7-----|-----8-|
E|-----|-----|

Am Am7
e|-----|
B|-----13-|
G|-----10-----12--12-14-|
D|-----10--12-10--10-12/14--14-|
A|-8/12-----12-----|
E|-----|

Fmaj7
e|-----15b17-15-12-|
B|--15b17-15-13--15-13-13-----15b17-15-13-|
G|-----14-|
D|-----|
A|-----|
E|-----|

Am Am7
e|-----|
B|-13-15b17b15p13--13-15b17b15p13--13--15b17b15p13--13--15b17b15p13-|
G|-----14-----14-----14-----14-|
D|-----|
A|-----|
E|-----|

Fmaj7
e|-----|
B|-13-15b17b15p13---13--15b17b15p13---13--15b17b15p13---13--15b17b15p13---|
G|-----14-----14-----14-----14-|
D|-----|
A|-----|
E|-----|

Am Am7
e|-----15b17--|
B|-13--15b17b15p13---13---15b17b15p13---13-----|
G|-----14-----14-----|
D|-----|
A|-----|
E|-----|

Fmaj7
e|-b17b15-12---12-----15--|
B|-----15---15--13---13-15-13---13--15b17-----|
G|-----14-----14-----|
D|-----|
A|-----|
E|-----|

Am Am7 Fmaj7
e|-----17-----|
B|-15b17b15p13---13/12--13/10-|-----20---20-20-----|
G|-----14-----|--19b21-21-----19b21b19p17---19--17---19-|
D|-----|-----19-----19-----|
A|-----|
E|-----|

Am Am7 Fmaj7 Am Am7
e|-----|-----|-----|
B|-----|-----|-----|
G|-19b21--13/12 13/10-|-14b17--14b17-14--12--14--12-12|b14-----|
D|-----|-----|-----|
A|-----|-----|-----|
E|-----|-----|-----|

Fmaj7 Am Am7
e|-----8/7--8/5--|
B|-----|
G|-10b14---10b12b10-9-7---7-----|7-9-7-----|
D|-----10---10---|-----10-7-----|
A|-----|
E|-----|

Fmaj7
e|---20-p17-----20-p17-----20-p17-----20-p17-----20-p17-----20b22-|
B|-17-----17-----17-----17-----17-----17-----|
G|-----|
D|-----|
A|-----|
E|-----|

[Outro]
Am G F G Am G F G
e|-5-----3-----|1-3-|5-----3-----|-1-3-|
B|-5-----3-----|1-3-|5-----3-----|-1-3-|
G|-5-----4-----|2-4-|5-----4-----|-2-4-|
D|-7-----5-----|3-5-|7-----5-----|-3-5-|
A|-7-----5-----|3-5-|7-----5-----|-3-5-|
E|-5-----3-----|1-4-|5-----3-----|-1-4-|
And as we wind on down the road Our shadows taller than our souls

Am G F G Am G
e|-5-----3-----|1-3-|5-----3-----|
B|-5-----3-----|1-3-|5-----3-----|
G|-5-----4-----|2-4-|5-----4-----|
D|-7-----5-----|3-5-|7-----5-----|
A|-7-----5-----|3-5-|7-----5-----|
E|-5-----3-----|1-4-|5-----3-----|
There walks a lady we all know who shines w' light and wants to

F G Am G
e|--1-----3--|-----|
B|--1-----3--|-----|
G|--2-----4--|-----|
D|--3-----5--|-----|
A|--3-----3-5h7--5--3-5--|-----|

```
E|--1----1-3h5-----3--|-5---5-----3--3-----|
show                                how everything still turns to

               Am           G           F G       Am       G
e|-----5-----3-----|-1-3--|-5-----3-----|
B|-----5-----3-----|-1-3--|-5-----3-----|
G|-----5-----4-----|-2-4--|-5-----4-----|
D|-----7-----5-----|-3-5--|-7-----5-----|
A|-----3--5h7--5--3--7-----5-----|-3-5--|-7-----5-----|
E|-1-3h5-----5-----3-----|-1-4--|-5-5---3--3-----|
gold                                And if you listen very hard the tune will come to you at
```

```
               F           G       Am   G   Fmaj7
e|--1-----|-----0-|---0-0-0-0-----|
B|--1-----|-----1-|---1-1-1-1-----|
G|--2-----|-----2-|---2-2-2-2-----|
D|--3-----|-----3-|---3-3-3-3-----|
A|--3-----|-----3-5h7--5--3--|-----|
E|--1----1-3h5-----|-5-5--3-3-1-|-1-----5-5|
last                                When all are one and one are all, yeah
```

```
               Am   G       Fmaj7           Am       Am7/G       Fmaj7
e|-----0-|-0-0-0-0-----|-----8-10-----|-----|
B|-----1-|-1-1-1-0-----|-8/10-----10--|--8h10p10-----3-3--|
G|-----2-|-2-2-2-0-----|-----|-----5b7-2--|
D|-----3-|-3-3-3-0-----|-----|-----3--|
A|-----|-----|-----|-----|
E|-5-5--3-3-1-|-----|-----|-----|
To be a rock and not to roll
```

```
               Am       Am7/G       Fmaj7           Am       Am7/G
e|-----0-|-----|-----|-----|
B|----5-----8-----10-3--|----13-----12--|----13-----12-----13__|
G|--7b9---10b12--12b14-0-|-15b17---14b16--|-15b17---14b16---15b17__|
D|-----0-|-----|-----|-----|
A|-----|-----|-----|-----|
E|-----|-----|-----|-----|
```

```
               Fmaj7
e|-----|
B|-13-----12-----13-----15-----|
G|_17---14b16---15b17---17b19-----|
D|-----|
A|-----|
E|-----|
```

```
               Am       Am7/G       Fmaj7
e|-----|-----0-----|
B|----13-----12-----15-|-1---13-----|
G|-15b17---14b16--17b19-|-2-15b17-----|
D|-----|-----3-----|
A|-----|-----|
E|-----|-----|
```

And she's buying a stairway to heaven

- | / Slide up
- | h Hammer-on
- | p Pull-off
- | b Bend

[Back to top of Stairway To Heaven - Led Zeppelin](#)

Stand By Me - [Ben E. King](#) (Tab)

[Tab from tabs4acoustic.com](#)

Difficulty: Unknown

Tempo: 118bpm, Time signature: 4/4

Main : DuXUduDU

Intro : DUDuXUdu

- A: x02220
- D: xx0232
- E: 022100
- F#m: 244222

Intro:
A A F#m F#m D E A A

e|-----|
B|-----|
G|-----|
D|-----0-x-0~-0-|
A|-0-x-0~-0-x-0~-0-|-----0-x-0~-0-x-0~-|
E|-----0-4-----4-2-x-2~-0-2-x-2~-2-0-----2-0-x-0~-0-4-----0-4-----|

Verse #1:

A A
When the night has come
F#m F#m
And the land is dark
D E A A
And the moon is the only light we'll see
A A F#m F#m
No I won't be afraid, oh I won't be afraid
D E A
Just as long as you stand, stand by me

Chorus:

A A A F#m F#m
So darlin', darlin', stand by me, oh stand by me
D E A A
oh stand, stand by me, stand by me

Verse #2:

A A
If the sky that we look upon
F#m F#m
Should tumble and fall
D E A A
And the mountains should crumble to the sea
A A F#m F#m
I won't cry, I won't cry, no I won't shed a tear
D E A
Just as long as you stand, stand by me

Chorus:

A A A F#m F#m
And darlin', darlin', stand by me, oh stand by me
D E A A
oh stand, stand by me, stand by me

Interlude:

[A][A][F#m][F#m]
[D][E][A][A]
[A][A][F#m][F#m]
[D][E][A]

Chorus:

A A A F#m F#m
Darlin', darlin', stand by me, oh stand by me
D E A
oh stand, stand by me, stand by me
A A F#m F#m
Whenever you're in trouble won't you stand by me, oh stand by me
D E A
Oh stand, oh stand, stand by me
(fade out)

[Back to top of Stand By Me - Ben E. King](#)

Sweet Child O Mine - Guns N' Roses (Power)

[Power version 2 from Unregistered \(rated 4.623940 / 89 votes\)](#)

Tonality: D

Difficulty: Unknown

Tuning: Half-Step Down

[Back to top of Sweet Child O Mine - Guns N' Roses](#)

The Man Who Sold The World - Nirvana (Chords)

[Chords version 1 from sharkikan \(rated 4.759470 / 1201 votes\)](#)

Tonality: A

Difficuly: Unknown
Tuning: Half-Step Down

Verse: 115 bpm, triplet:0, denominator:8, 8 measures

x
↓ ↓ ↑ ↑ ↓ ↓
1 & 2 & 3 & 4 &
□ □ □ □

1st Part Of The Chorus (Plays 3 Times): 115 bpm, triplet:0, denominator:8, 8 measures

↓ ↑ ↓ ↑ ↓ ↑ ↓ ↑
1 & 2 & 3 & 4 &
□ □ □ □

A: x02220
C: x32010
Db: x43121
Dm: xx0231
F: 133211

[Intro]

N.C.
e|-----|-----|
B|-----|-----|
G|-2--2--2--0---2h3p2--0--|-2--2--2--0---2h3p2--0--| x2
D|-----|-----|
A|-----|-----|
E|-----|-----|

F Dm
e|-----|-----|-----|
B|-----|-----|-----|
G|-2--2--2--0---2h3p2--0--|-2--2--2--0---2h3p2--0--|-2-----|
D|-----|-----|-----|
A|-----|-----|-----|
E|-----|-----|-----|

[Verse 1]

A Dm
We passed upon the stair, we spoke in was and when
A F
Although I wasn't there, he said I was his friend
C A
Which came as a surprise, I spoke into his eyes
Dm C
I thought you died alone, a long long time ago

[Chorus]

C F
Who knows? Not me
Db F
We never lost control
C F
You're face to face
Db A
With The Man Who Sold The World

[Interlude 1]

A Dm F Dm

[Verse 2]

A Dm
I laughed and shook his hand, and made my way back home
A F
I searched a foreign land, for years and years I roamed
C A
I gazed a gazeless stare, we walked a million hills
Dm C
I must have died alone, a long long time ago

[Chorus]

C F
Who knows? Not me
Db F
I never lost control
C F
You're face to face
Db A

With The Man Who Sold The World

[Interlude 2]

A Dm

[Chorus]

C F
Who knows? Not me
Db F
We never lost control
C F
You're face to face
Db A
With The Man Who Sold The World

[Solo]

A Dm F Dm x3
A Dm F

| h Hammer on
| p Pull off

[Back to top of The Man Who Sold The World - Nirvana](#)

The Man Who Sold The World - [Nirvana](#) (Chords)

[Chords version 2 from robherto89 \(rated 4.686640 / 267 votes\)](#)

Tonality: A
Difficulty: intermediate
Tuning: Half-Step Down

Verse: 115 bpm, triplet:0, denominator:8, 8 measures

↓ x ↑ ↑ ↓ ↑
1 & 2 & 3 & 4 &
□ □ □ □

2/4 bar (on "died alone"): 115 bpm, triplet:0, denominator:8, 4 measures

↓ ↑ ↓ ↑
1 & 2 &
□ □

A: x02220
C: x32010
C#: x43121
Dm: xx0231
F: 133211

[Intro]

x6
Eb|-----|-----|
Bb|-----|-----|
Gb|--2-2-2-0--2h3p2-0---|--2--|
Db|-----|-----|
Ab|-----|-----|
Eb|-----|-----|

[Verse 1]

A
We passed upon the stairs
Dm
We spoke of was and when
A
Although I wasn't there
F
He said I was his friend
C
Which came as some surprise
A
I spoke into his eyes
Dm
I thought you died alone
C
A long, long time ago

[Chorus 1]

Oh no, not me
I never lost control
You're face to face
With the man who sold the world

[Verse 2]

I laughed and shook his hand
Made my way back home
I searched for form and land
For years and years, I roamed
I gazed a gazley stare
At all the millions here
I must have died alone
A long, long time ago

[Chorus 2]

Who knows, not me
I never lost control
You're face, to face
With the man who sold the world

[Interlude]

Eb|-----|
Bb|-----|
Gb|--2-2-2-0--2h3p2-0---| x4
Db|-----|
Ab|-----|
Eb|-----|

[Bridge]

Who knows, not me
We never lost control
You're face, to face
With the man who sold the world

[Interlude]

Eb|-----|
Bb|-----|
Gb|--2-2-2-0--2h3p2-0---| x8
Db|-----|
Ab|-----|
Eb|-----|

[Solo]

Eb|-----|
Bb|-----|
Gb|-/10---9-9-9-9-9-2-2-2-0--2h3p2-0- -2-2-2-0-2h3p2-0-|

Db|-----|
Ab|-----|
Eb|-----|

Eb|-----|
Bb|-----|
Gb|-/10---10-10-10--10-10-9-7--7-7-7-7-/9-9-9-9-9-9--2-2-2-0-2h3p2-0-2-2-2-0--2h3p2-0-
Db|-----|
Ab|-----|
Eb|-----|

Eb|-----|
Bb|-----|
Gb|-/10---10-10-10--10-10-9-7--7-7-7-7-/9-9-9-9-9-9--2-2-2-0-2h3p2-0-2-2-2-0--2h3p2-0-
Db|-----|
Ab|-----|
Eb|-----|

- | / Slide up
- | h Hammer-on
- | p Pull-off

[Back to top of The Man Who Sold The World - Nirvana](#)

The Scientist - [Coldplay](#) (Chords)

[Chords version 5 from ste rigs \(rated 4.874370 / 9305 votes\)](#)

Capo: 3
Tonality: Bm
Difficulty: novice
Tuning: Standard

All: 75 bpm, triplet:0, denominator:16, 16 measures

> > > > > >
↓ ↓ ↓ ↓ ↑ ↓ ↓ ↓ ↑
1 & 2 & 3 & 4 &
└─┘ └─┘ └─┘ └─┘ └─┘ └─┘

- [A](#): x02220
- [A7](#): x02020
- [Bb](#): x13331
- [Bm7](#): x20202
- [C](#): x32010
- [C7](#): x32310
- [D](#): xx0232
- [Dm7](#): xx0211
- [Dmaj7](#): xx0222
- [Dsus2](#): xx0230
- [E](#): 133211
- [Fsus2](#): xx3011
- [G](#): 320003

THE SCIENTIST (ACOUSTIC) - COLDPLAY

An incredibly simple but fantastic song to play on an acoustic guitar!
There seems to be a lot of confusion about the key of the song.
It does state below that a capo is required, but for those that don't have a capo,
I have taken the liberty of putting a set of chords on which do not require a capo
and will allow you to play along with the CD.

(CAPO ON 3RD FRET)	(NO CAPO)
Bm7 (x20202)	Dm7 (x57565)
G (320003)	Bb (688766)
G * (320005)	
D (xx0232)	F (x,8,10,10,10,x)
Dsus2 (xx0230)	Fsus2 (x,8,10,10,8,x)
Dmaj7 (xx0222)	
A (x02220)	C (x35553)
A7 (x02020)	C7 (x35353)

[Intro]
| [Bm7](#) | [G](#) [G](#) * | [D](#) | [Dsus2](#) |
| [Bm7](#) | [G](#) [G](#) * | [D](#) | [Dsus2](#) |

[Verse 1]
[Bm7](#) [G](#) [G](#) * [D](#) [Dsus2](#)
come up to meet you, tell you i'm sorry, you don't know how lovely you are

[Bm7](#) [G](#) [G](#) * [D](#) [Dsus2](#)
i had to find you, tell you i ne-ed you, tell you i'll set you apart
[Bm7](#) [G](#) [G](#) * [D](#) [Dsus2](#)
tell me your secrets and ask me your questions, oh lets go back to the start
[Bm7](#) [G](#) [G](#) * [D](#) [Dsus2](#)
running in circles, coming in ta-les, heads are a science apart

[Chorus 1]
[G](#) [G](#) * [D](#) [Dsus2](#)
nobody said it was easy, it's such a shame for us to part
[G](#) [G](#) * [D](#) [Dsus2](#) [A](#)
nobody said it was easy, no-one ever said it would be this hard
[A7](#) ([D](#))
oh take me back to the start

[Interlude 1]
| [D](#) | [G](#) [G](#) * | [D](#) | [D](#) [Dmaj7](#) |
| [Bm7](#) | [G](#) | [D](#) | [Dsus2](#) |

[Verse 2]
[Bm7](#) [G](#) [G](#) * [D](#) [Dsus2](#)
i was just guessing at numbers and f--igures, pulling the puzzles apart
[Bm7](#) [G](#) [G](#) * [D](#) [Dsus2](#)
questions of science, science and pr-ogress, do not speak as loud as my heart
[Bm7](#) [G](#) [G](#) * [D](#) [Dsus2](#)
tell me you love me, come back and ha-unt me, oh and i rush to the start
[Bm7](#) [G](#) [G](#) * [D](#) [Dsus2](#) [D](#)
running in circles, chasing t--ales, coming back as we are

[Chorus 2]
[G](#) [G](#) * [D](#) [Dsus2](#)
nobody said it was easy, oh it's such a shame for us to part
[G](#) [G](#) * [D](#) [Dsus2](#) [A](#)
nobody said it was easy, no-one ever said it would be so hard
[A7](#) ([D](#))
i'm going back to the start

[Interlude 2]
| [D](#) | [G](#) | [D](#) | [D](#) |
| [Bm7](#) | [G](#) | [D](#) | [D](#) |

[Outro]
[Bm7](#) [G](#) [D](#)
oh - 000-00-00-00-000
[Bm7](#) [G](#) [D](#)
ah - 000-00-00-00-000
[Bm7](#) [G](#) [D](#)
oh - 000-00-00-00-000
[Bm7](#) [G](#) [D](#)
oh - 000-00-00-00-000

[Back to top of The Scientist - Coldplay](#)

The Sound Of Silence - [Simon & Garfunkel](#) (Chords)

[Chords version 2 from hamptonk \(rated 4.833650 / 7138 votes\)](#)

Capo: 6
Tonality: Ebm
Difficulty: novice
Tuning: Standard

First Verse: 104 bpm, triplet:0, denominator:8, 8 measures
x x x x x x x x
↓ ↑ ↓ ↑ ↓ ↑ ↓ ↑
1 & 2 & 3 & 4 &
□ □ □ □

Rest of song (Main Pattern): 104 bpm, triplet:0, denominator:8, 16 measures
↓ ↓ ↑ ↓ ↓ ↑ ↓ ↓ ↑ ↓ ↓ ↑
1 & 2 & 3 & 4 & 5 & 6 & 7 & 8 &
□ □ □ □ □ □ □ □

[Am](#): x02210
[C](#): x32010
[C/B](#): x22010
[F](#): 133211
[G](#): 320003

[Verse 1]
[Am](#) [G](#)
Hello darkness, my old friend,
[Am](#)
I've come to talk with you again,

Because a vision softly creeping,
Left its seeds while I was sleeping,
And the vision that was planted in my brain
Still remains
Within the sound of silence.

[Verse 2]

In restless dreams I walked alone
Narrow streets of cobblestone,
'neath the halo of a street lamp,
I turned my collar to the cold and damp
When my eyes were stabbed by the flash of a neon light
That split the night
And touched the sound of silence.

[Verse 3]

And in the naked light I saw
Ten thousand people, maybe more.
People talking without speaking,
People hearing without listening,
People writing songs that voices never share
And no one dare
Disturb the sound of silence.

[Verse 4]

Fools said I, you do not know
Silence like a cancer grows.
Hear my words that I might teach you,
Take my arms that I might reach you.
But my words like silent raindrops fell,
And echoed
In the wells of silence

[Verse 5]

And the people bowed and prayed
To the neon God they made.
And the sign flashed out its warning,
In the words that it was forming.
And the sign said, the words of the prophets
Are written on the subway walls
And tenement halls.
And whisper'd in the sounds of silence.

[Back to top of The Sound Of Silence - Simon & Garfunkel](#)

The Sound Of Silence - [Simon & Garfunkel](#) (Tab)

[Tab version 2 from cainsworth \(rated 0.000000 / 0 votes\)](#)

Capo: 7

Tonality: Em
Difficulty: intermediate
Tuning: Standard

[Intro]

```
e|---0---0---0---0---0---0---0---0---0---0---0---0---0---|
B|---0---0---0---0---0---0---0---0---0---0---0---0---0---|
G|--2---2---2---2---2---2---2---2---2---2---2---2---2---|
D|-----|
A|-----|
E|-----|

e|-----|
B|-----1-----0-----0-----|
G|-----2-----0-----0-----|
D|-----2-----2-2-0-----0-----0-----0-----|
A|--0-----0---0-0-0h3-3-----0h2---0h2---0-----|
E|-----3-3-----3-3-----|

e|-----|
B|-----0h1p---0h1p---0h1p---1-----|
G|-----2-----2-----2-----|
D|--2-----2-----2-----2-----|
A|-----|
E|-----|

e|-----|
B|-----1-----1-----|
G|-----0---2---0---0-----0---2---0---0-----|
D|-----0h2-2---3---0---2---0-----0h2-2---3---0---2---0-----|
A|--3>-3-----3-----3>-3-----3-----|
E|-----|

e|-----0-----|
B|-----1-----0---0h1--1--1--1--0-----1-----1-----|
G|-----0---2---2-----2---0-----0-----|
D|-----0h2-2---3---3-3-3---3-3-3-3-3-3-0---2-2-2-----|
A|--3>-3-----3-----3-----|
E|-----1-1-1-----|

e|-----|
B|-----1-----1-1-----1-----0-----0-----|
G|--0h2--0---0-----2-----0-----0-----0-----|
D|--3---3-----2-----2-----0-----0-----|
A|-----3-----2-0-----3-----|
E|-----3-----|

e|---0---0---0---0---|
B|---0---0---|
G|--2---2---|
D|-----|
A|-----|
E|-----|
```

- | h Hammer-on
- | p Pull-off
- | > Accented note

[Back to top of The Sound Of Silence Intro - Simon & Garfunkel](#)

The Sound Of Silence - [Simon & Garfunkel](#) (Tab)

[Tab version 1 from Unregistered \(rated 4.622370 / 176 votes\)](#)

Difficulty: Unknown

#-----PLEASE NOTE-----#
#This file is the author's own work and represents their interpretation of the #
#song. You may only use this file for private study, scholarship, or research. #
#-----##

The Sound of Silence
Simon and garfunkel

I spent about an hour perfecting the intro so enjoy

Gtr I (E A D G B E) - 'Untitled'

Q=95
4/4
Gtr I

	E E E E E E E E	E E E E E E E E	E E E E E E E E	E E E E E E E E
e	---6---6---6---6-	---6---6---6---6-	---4---4---4---4-	---4---4---4---4-
B	----6-----6---	----6-----6---	----4---6---4---	----4---6---4---
G	-8-----8-----	-8-----8-----	-6-----6-----	-6-----6-----
D	-----	-----	-----	-----
A	-----	-----	-----	-----
E	-----	-----	-----	-----

	E E E E E E E E	E E E E E E E E	E E E E E E E E	E E E E E E E E
e	---6---6---6---6-	---6---6---6---6-	---7---7---6---6-	-7-6---6---6---6-
B	----6---7---6---	----6---7---6---	----7-----7---	----7-----7---
G	-8-----8-----	-8-----8-----	-8-----6-----	-----6-----
D	-----	-----	-----	-----
A	-----	-----	-----	-----
E	-----	-----	-----	-----

	E E E E E E E E	E E E E E E E E	E E E E E E E E	E E E E E E E E
e	---7---7---6---6-	-7-6---6---7---7-	---7---7---7---7-	---7---7---2---2-
B	----7-----7---	----7-----7---	----7-----7---	----7-----2---
G	-8-----6-----	-----8-----	-9-----8-----	-9-----3-----
D	-----	-----	-----	-----
A	-----	-----	-----	-----
E	-----	-----	-----	-----

	E E E E E E E E	E E E E E E E E	E E E E E E E E	E E E E E E E E
e	---2---2---2---2-	---2---2---2---2-	---4---4---4---4-	---6---6---6---6-
B	----2-----2---	----2-----2---	----6---4---6---	----6---7---6---
G	-4-----3-----	-3-----3-----	-6-----6-----	-8-----8-----
D	-----	-----	-----	-----
A	-----	-----	-----	-----
E	-----	-----	-----	-----

W
e|-6----|
B|-6----|
G|-8----|
D|-----|
A|-----|
E|-----|

Duration Legend

W - whole; H - half; Q - quarter; E - 8th; S - 16th; T - 32nd; X - 64th; a - acciaccatura
+ - note tied to previous; . - note dotted; .. - note double dotted

Uncapitalized letters represent notes that are staccato (1/2 duration)

Irregular groupings are notated above the duration line

Duration letters will always appear directly above the note/fret number it represents the duration for. Duration letters with no fret number below them represent rests. Multi-bar rests are notated in the form Wxn, where n is the number of bars to rest for. Low melody durations appear below the staff

Tablature Legend

h - hammer-on
p - pull-off
b - bend
pb - pre-bend
r - bend release (if no number after the r, then release immediately)
/\ - slide into or out of (from/to "nowhere")
s - legato slide
S - shift slide
- - - - - natural harmonic
[n] - artificial harmonic
n(n) - tapped harmonic
~ - vibrato
tr - trill
T - tap
TP - trem. picking
PM - palm muting
\n/ - tremolo bar dip; n = amount to dip
\n - tremolo bar down
n/ - tremolo bar up
/n\ - tremolo bar inverted dip
= - hold bend; also acts as connecting device for hammers/pulls
<> - volume swell (louder/softer)
x - on rhythm slash represents muted slash
o - on rhythm slash represents single note slash

Misc Legend

| - bar
|| - double bar
||o - repeat start
o|| - repeat end
*| - double bar (ending)
: - bar (freetime)
\$ - Segno
& - Coda

Tempo markers - = BPM(8/16=s8/s16), where s8 = swing 8ths, s16 = swing 16ths

[Back to top of The Sound Of Silence Intro - Simon & Garfunkel](#)

When The Curtain Falls - [Greta Van Fleet](#) (Tab)

[Version from guitaretab.com \(rated 4 / 1 votes\)](#)

Difficulty: Unknown

C: x32010
F: 133211
G: 320003

[Intro]

[G](#)
[G](#) [C](#) [G](#) [C](#) 2x

[Verse]

[G](#) [C](#)
Well you're so great and I love you so

[G](#) [C](#)
You know, I'm your biggest fan

[G](#) [C](#)
I saw your picture and it's the best

[G](#) [C](#)
The finest in the land

[G](#) [C](#) [G](#) [C](#)
Camera, lights and action

[G](#) [C](#) [G](#) [C](#)
And words you know so well

[G](#) [C](#) [G](#) [C](#)
You're in and out of fashion

[G](#) [C](#) [G](#) [F](#)
In hollywood of hell

[Chorus]

[G](#) [C](#) [F](#) [C](#)
When the curtain falls

[G](#) [C](#) [F](#) [C](#)
Walk the hollow halls, babe

[G](#) [C](#) [F](#) [C](#)
Once a valley doll

[G](#) [C](#) [F](#) [C](#)
Now you're not at all, no

[Break]

[G](#)
[G](#) [C](#) [G](#) [C](#) 2x

[Verse]

[G](#) [C](#)
Well love you in that movie show,

[G](#) [C](#)
Can I have your autograph

G C
It's so funny you have such charm

G C
The whole thing made me laugh

G C G C
Obetrol and cocktails

G C G C
You're counting all your rings

G C G C
They all said they loved you, didn't they darling?

G C G C
Well they've taken all your things

[Chorus]

G C F C
When the curtain falls

G C F C
Walk the hollow halls, babe

G C F C
Once a valley doll

G C F C
Now you're not at all, no

[Bridge]

G C
Well listen darlin'

G
It's been real swell

C
What can I say

G F
You've got it all

C
You're a one woman show

G
But I'm not gonna lie

C
You could use a little work

G
Well at your age

[Solo]

G C F C x8

[Chorus]

G C F C
When the curtain falls

G C F C
Walk the hollow halls, babe

G C F C
Once a valley doll

G C F C
Now you're not at all

[Outro]
G C G C 2x

[Back to top of When The Curtain Falls - Greta Van Fleet](#)

While My Guitar Gently Weeps - [The Beatles](#) (Chords)

[Chords version 1 from Unregistered \(rated 4.843160 / 3291 votes\)](#)

Tonality: Am
Difficulty: Unknown
Tuning: Standard

All: 118 bpm, triplet:0, denominator:8, 8 measures

↓ ↓ ↓ ↑ ↑ ↑
1 & 2 & 3 & 4 &
└ └ └ └

- [A](#): x02220
- [Am](#): x02210
- [Am/G](#): 302210
- [Bm](#): x24432
- [C](#): x32010
- [C#m](#): x46654
- [D](#): xx0232
- [Dsus2](#): xx0230
- [Dsus4](#): xx0233
- [E](#): 022100
- [Esus4](#): 002200
- [F#m](#): 244222
- [F#m7b5](#): 202210
- [Fmaj7](#): xx3210
- [G](#): 320003

[Chords]			
Am	x02210	G	320003
Am/G	3x2210	D	xx0232
F#m7b5	2x2210	E	022100
Fmaj7	1x2210	C	x32010
Dsus4	xx0233	Dsus2	xx0230
Esus4	022200	A	x02220
		C#m	x46654
		F#m	244222
		Bm	x24432

[Intro]
[Am](#) [Am/G](#) [F#m7b5](#) [Fmaj7](#)
[Am](#) [G](#) [D](#) [E](#)

[Verse 1]
[Am](#) [Am/G](#) [F#m7b5](#) [Fmaj7](#)
I look at you all, see the love there that's sleeping
[Am](#) [G](#) [D](#) [Dsus4](#) [D](#) [Dsus2](#) [D](#) [Esus4](#) [E](#)
While my guitar gently weeps
[Am](#) [Am/G](#) [F#m7b5](#) [Fmaj7](#)
I look at the floor, and I see it needs sweeping
[Am](#) [G](#) [C](#) [E](#)
Still my guitar gently weeps

[Chorus 1]
[A](#) [C#m](#) [F#m](#) [C#m](#)
I don't know why nobody told you
[Bm](#) [E](#) [Esus4](#) [E](#)
How to unfold your love
[A](#) [C#m](#) [F#m](#) [C#m](#)
I don't know how someone controlled you
[Bm](#) [E](#) [Esus4](#) [E](#)
They bought and sold you

[Verse 2]
[Am](#) [Am/G](#) [F#m7b5](#) [Fmaj7](#)
I look at the world, and I notice it's turning
[Am](#) [G](#) [D](#) [Dsus4](#) [D](#) [Dsus2](#) [D](#) [Esus4](#) [E](#)
While my guitar gently weeps
[Am](#) [Am/G](#) [F#m7b5](#) [Fmaj7](#)
With every mistake we must surely be learning
[Am](#) [G](#) [C](#) [E](#)
Still my guitar gently weeps

[Instrumental]
[Am](#) [Am/G](#) [F#m7b5](#) [Fmaj7](#)
[Am](#) [G](#) [D](#) [E](#)
[Am](#) [Am/G](#) [F#m7b5](#) [Fmaj7](#)
[Am](#) [G](#) [C](#) [E](#)

[Chorus 2]
A C#m F#m C#m
I don't know how you were diverted
Bm E Esus4 E
You were perverted too
A C#m F#m C#m
I don't know how you were inverted
Bm E Esus4 E
No one alerted you

[Verse 3]
Am Am/G F#m7b5 Fmaj7
I look at you all, see the love there that's sleeping
Am G D Dsus4 D Dsus2 D Esus4 E
While my guitar gently weeps
Am Am/G F#m7b5 Fmaj7
Look at you all...
Am G C E
Still my guitar gently weeps

[Outro]
Am Am/G F#m7b5 Fmaj7
Am G D E
Am Am/G F#m7b5 Fmaj7
Am G C E

[Back to top of While My Guitar Gently Weeps - The Beatles](#)

Wish You Were Here - [Pink Floyd](#) (Chords)

[Chords version 1 from Mikhailo \(rated 4.818610 / 12121 votes\)](#)
Tonality: Em
Difficulty: novice
Tuning: Standard

Riff (adapted): 60 bpm, triplet:0, denominator:16, 32 measures
↓ ↓ ↑ ↑ ↓ ↓ ↓ ↓ ↓ ↑ ↑ ↓ ↓ ↓
1 & 2 & 3 & 4 & 5 & 6 & 7 & 8 &
└─┘ └─┘ └─┘ └─┘ └─┘ └─┘ └─┘ └─┘ └─┘ └─┘ └─┘ └─┘

Verse: 60 bpm, triplet:0, denominator:16, 16 measures
↓ ↓ ↓ ↑ ↑ ↓ ↓ ↓ ↓ ↑
1 & 2 & 3 & 4 &
└─┘ └─┘ └─┘ └─┘ └─┘ └─┘

Alternate Pattern: 60 bpm, triplet:0, denominator:16, 16 measures
↓ ↓ ↑ ↓ ↓ ↓ ↑
1 & 2 & 3 & 4 &
└─┘ └─┘ └─┘ └─┘ └─┘ └─┘

[A7sus4](#): x02030
[Am](#): x02210
[Am/E](#): 002210
[C](#): x32010
[D/F#](#): 254232
[Em7](#): 020000
[G](#): 320003

[Intro]
[Em7](#) [G](#) [Em7](#) [G](#) [Em7](#) [A7sus4](#) [Em7](#) [A7sus4](#) [G](#) x2

[Verse 1]
[C](#) [D/F#](#)
So, so you think you can tell,
[Am/E](#) [G](#)
Heaven from Hell, blue skies from pain.
[D/F#](#) [C](#) [Am](#)
Can you tell a green field from a cold steel rail, a smile from a veil,
[G](#)
Do you think you can tell?

[Verse 2]
[C](#) [D/F#](#)
Did they get you to trade your heroes for ghosts,
[Am/E](#) [G](#) [D/F#](#)
Hot ashes for trees, hot air for a cool breeze, cold comfort for change,
[C](#) [Am](#) [G](#)
And did you exchange a walk on part in the war for a lead role in a cage?

[Instrumental]
[Em7](#) [G](#) [Em7](#) [G](#) [Em7](#) [A7sus4](#) [Em7](#) [A7sus4](#) [G](#)

[Verse 3]
[C](#) [D/F#](#)

How I wish, how I wish you were here.
We're just two lost souls swimming in a fish bowl, year after year,
Running over the same old ground. What have we found?
The same old fears. Wish you were here!

[Instrumental]
Em7 G Em7 G Em7 A7sus4 Em7 A7sus4 G x2

[Back to top of Wish You Were Here - Pink Floyd](#)

Wish You Were Here - [Pink Floyd](#) (Tab)

[Tab version 5 from /--¤¥0¤--\ \(rated 4.783070 / 2194 votes\)](#)

Tonality: C
Difficulty: novice
Tuning: Standard

[Intro]

e|-----|----3-3-3---3-3-----3-----|----3-3-3---3-3---3-----|
B|-----|----3-3-3---3-3-----3-----|----3-3-3---3-3---3-----|
G|-----|----0-0-0---0-0-----0-0-----|----0-0-0---0-0---0-----|
D|-----0---|2---2-2-2---2-2-----2---|0---0-0-0---0-0---0-----0---|
A|---0h2-----|----2-2-2---2-2-----|----2-2-2---2-2-----0h2-----|
E|-----|----x-x-x---x-x-----|----3-3-3---3-3---3-----|

e|----3-3-3---3-3---3-----|----3-3-3---3-3---3-----|
B|----3-3-3---3-3---3-----|----3-3-3---3-3---3-----|
G|----0-0-0---0-0---0-----|----0-0-0---0-0---0-----|
D|2---2-2-2---2-2---2-----2---|0---0-0-0---0-0---0-----0---|
A|----2-2-2---2-2-----|----2-2-2---2-2-----0h2-----|
E|----x-x-x---x-x-----|----3-3-3---3-3---3-----|

e|----3-3-3---3-3-|-----|--3---3-3---3-3-3-----|
B|----3-3-3---3-3-|-----|--3---3-3---3-3-3-----|
G|----0-0-0---0-0-|-----|2---2-2---2-2-2-----|
D|2---2-2-2---2-2-|--2--0-----|2---2-2---2-2-2---0---|
A|----2-2-2---2-2-|-----2--0--|0-----0-----0h2-----|
E|----x-x-x---x-x-|-----|-----|

e|----3-3-3---3-3-|-----|--3--3-3---3-3-|
B|----3-3-3---3-3-|-----|--3--3-3---3-3-|
G|----0-0-0---0-0-|-----|2---2-2---2-2-|
D|2---2-2-2---2-2-|--2--0-----|2---2-2---2-2-|
A|----2-2-2---2-2-|-----2--0--|0-0-0-0-0-0-|
E|----x-x-x---x-x-|-----|--x-x-x-x-x-x-|

e|-----|3-3-3-3-3-|3-3-3-3-3-|--3-3-3-3-3-|
B|-----|3-3-3-3-3-|3-3-3-3-3-|--3-3-3-3-3-|
G|-----|0-0-0-0-0-|0-0-0-0-0-|--0-0-0-0-0-|
D|-----|0-0-0-0-0-|0-0-0-0-0-|--0-0-0-0-0-|
A|---0-2p0-----2---|2-2-2-2-2-|2-2-2-2-2-|--2-2-2-2-2-|
E|-----3-3-3---|3-3-3-3-3-|3-3-3-3-3-|--3-3-3-3-3-|

(Guitar 1 continues to play intro behind Guitar 2's solo).

[Solo] (2nd Guitar)

e|-----|
B|-----3-----5-----3-----|
G|--2h3/4-----4-----4\2p0-----|
D|-----0-----0-----0-----|
A|-----1/2-----|
E|-----|

e|---3/5-5\3-----|
B|---3/5-5\3---3/5-5\3-----3/5-5\3-----(/0)-----|
G|-----2/4-4\2---0---2/4-4\2p0-4-----|
D|-----5-----|
A|-----|
E|-----|

e|-----|

B|-----3-----5-----5b7r5p3-----3-----3h5-----|
G|---2h3/4---4-----4-----2~---4b6-----4b6---2~---|
D|-----|
A|-----|
E|-----|

e|-----|
B|-----3-----5-----5b7-7r5p3--5-----|
G|---2h3/4---4-----2~---4b6r4---2~---|
D|-----|
A|-----|
E|-----|

[Verse]

C D/F#
So, so you think you can tell
Am
Heaven from Hell
G
Blue Skies from pain
D/F#
Can you tell a green field
C
From a cold steel rail
Am
A smile from a veil
G
Do you think you can tell
C
Did they get you to trade
D/F#
Your heroes for ghosts
Am
Hot Ashes for trees
G
Hot air for a cool breeze
D/F#
Cold comfort for change
C
Did you exchange?
Am
A walk on part in the war
G
For a lead role in a cage

[Interlude]

e|-----| -3--3--3--3-3-| -----| --3--3--3--3-3--|
B|-----| -3--3--3--3-3-| -----| --3--3--3--3-3--|
G|-----| -0--0--0--0-0-0-| ----0-----| --0--0--0--0-0-0--|
D|-----0--2-| -2--2--2--2-2-2-| -----2--0---| --0--0--0--0-0-0--| x2
A|-----0h2-----| -2--2--2--2-2-2-| -----2--0---| --2--2--2--2-2-2--|
E|---(3)-----| -x--x--x--x-x-| -----| --3--3--3--3-3--|

e|-----| -3--3--3--3-3-| -----| --3--3--3--3-3-|
B|-----| -3--3--3--3-3-| -----| --3--3--3--3-3-|
G|-----| -0--0--0--0-0-0-| -----2--2--2--2-2-2-|
D|-----0--2-| -2--2--2--2-2-2-| -2--0-----| --2--2--2--2-2-2-| x2
A|-----0h2-----| -2--2--2--2-2-2-| -----2--0---| --0--0--0--0-0-0-|
E|---3-----| -x--x--x--x-x-| -----| --x--x--x--x-x-|

e|-----| -3--3--3--3-3-| -3--3--3--3-3-| --3--3--3--3-3-|
B|-----| -3--3--3--3-3-| -3--3--3--3-3-| --3--3--3--3-3-|
G|-----| -0--0--0--0-0-0-| -3--3--3--3-3-3-| --0--0--0--0-0-0-|
D|-----| -0--0--0--0-0-0-| -3--3--3--3-3-3-| --0--0--0--0-0-0-|
A|---0-2p0-----2---| -2--2--2--2-2-2-| -3--3--3--3-3-3-| --2--2--2--2-2-2-|
E|-----3-3--3---| -3--3--3--3-3-3-| -3--3--3--3-3-3-| --3--3--3--3-3-3-|

[Chorus]

C D
How I wish, how I wish you were here
Am G
We're just two lost souls swimming in a fish bowl
D
Year after year.

C

Running over the same old ground.

Am

What have we found the same old fears

G

Wish you were here...

| x - Dead note
 | (n) - Ghost note
 | h - hammer on
 | p - pull off
 | b - bend
 | / - slide up
 | \ - slide down
 | r - release
 | ~ - vibrato

[Back to top of Wish You Were Here - Pink Floyd](#)

Wonderwall - [Oasis](#) (Chords)

[Chords version 2 from Unregistered \(rated 4.727710 / 1986 votes\)](#)

Capo: 2
 Tonality: F#m
 Difficulty: novice
 Tuning: Standard

Whole Song: 87 bpm, triplet:0, denominator:16, 32 measures

	>			>				>		>		>				>
↓	↓	↓	↓↑	↓↑	↓	↓	↓↑	↓↑	↓	↓	↓↑	↑	↑	↓↑	↓↑	↑
1	&	2	&	3	&	4	&	5	&	6	&	7	&	8	&	
└─	└─	└─	└─	└─	└─	└─	└─	└─	└─	└─	└─	└─	└─	└─	└─	

[A7sus4](#): x02030
[C](#): x32010
[D](#): xx0232
[Em](#): 022000
[G](#): 320003

This is a simplified version for beginners

[Intro]
[Em](#) [G](#) [D](#) [A7sus4](#)
[Em](#) [G](#) [D](#) [A7sus4](#)
[Em](#) [G](#) [D](#) [A7sus4](#)
[Em](#) [G](#) [D](#) [A7sus4](#)

[Verse 1]
[Em](#) [G](#)
 Today is gonna be the day
[D](#) [A7sus4](#)
 That they're gonna throw it back to you
[Em](#) [G](#)
 By now you should've somehow
[D](#) [A7sus4](#)
 Realised what you gotta do

[Em](#) [G](#)
 I don't believe that anybody
[D](#) [A7sus4](#) [C](#) [D](#) [A7sus4](#)
 Feels the way I do about you now

[Verse 2]
[Em](#) [G](#)
 Backbeat the word is on the street
[D](#) [A7sus4](#)
 That the fire in your heart is out
[Em](#) [G](#)
 I'm sure you've heard it all before
[D](#) [A7sus4](#)
 But you never really had a doubt
[Em](#) [G](#) [D](#)
 I don't believe that anybody feels
[A7sus4](#) [Em](#) [G](#) [D](#) [A7sus4](#)
 The way I do about you now

[Bridge]

C D Em
And all the roads we have to walk are winding
C D Em
And all the lights that lead us there are blinding
C D
There are many things that I would
G D Em
Like to say to you
D A7sus4
But I don't know how

[Chorus]

C Em G
Because maybe
Em C Em G
You're gonna be the one that saves me?
Em C Em G
And after all
Em C Em G Em
You're my wonderwall

[Verse 3]

Em G
Today was gonna be the day
D A7sus4
But they'll never throw it back to you
Em G
By now you should've somehow
D A7sus4
Realised what you're not to do
Em G
I don't believe that anybody
D A7sus4
Feels the way I do
Em G D A7sus4
About you now

[Bridge]

C D Em
And all the roads that lead you there are winding
C D Em
And all the lights that light the way are blinding
C D G D Em
There are many things that I would like to say to you
D A7sus4
But I don't know how

[Chorus]

C Em G
I said maybe
Em C Em G
You're gonna be the one that saves me?
Em C Em G
And after all
Em C Em G Em
You're my wonderwall
C Em G
I said maybe (I said maybe)
Em C Em G
You're gonna be the one that saves me?
Em C Em G
And after all
Em C Em G Em
You're my wonderwall
C Em G
I said maybe (I said maybe)
Em C Em G
You're gonna be the one that saves me? (that saves me)
Em C Em G
You're gonna be the one that saves me? (that saves me)
Em C Em G Em
You're gonna be the one that saves me? (that saves me)

[Solo]

e|-----|

```
B|-----|
G|-----0-----|
D|-----2-----|      x8
A|--3-2-3-----|
E|-----|
```

[Back to top of Wonderwall - Oasis](#)

Yesterday - [The Beatles](#) (Chords)

[Chords version 1 from Unregistered \(rated 4.776630 / 2489 votes\)](#)

Tonality: F
Difficulty: Unknown
Tuning: Standard

All: 97 bpm, triplet:0, denominator:8, 8 measures
↓ ↓ ↓ ↓ ↓ ↓ ↓ ↓
1 & 2 & 3 & 4 &
□ □ □ □

- [A7](#): x02020
- [Bb](#): x13331
- [C](#): x32010
- [C7](#): x32310
- [Dm](#): xx0231
- [Dm/C](#): x30231
- [Em7](#): 020000
- [F](#): 133211
- [G7](#): 320001
- [Gm](#): 355333

[Verse 1]
[F](#) [Em7](#) [A7](#) [Dm](#) [Dm/C](#)
Yesterday all my troubles seemed so far away
[Bb](#) [C7](#) [Bb](#) [F](#) [C](#) [Dm](#) [G7](#) [Bb](#) [F](#)
Now it looks as though they're here to stay oh I believe in yesterday

[Verse 2]
[F](#) [Em7](#) [A7](#) [Dm](#) [Dm/C](#)
Suddenly I'm not half the man I used to be
[Bb](#) [C7](#) [Bb](#) [F](#) [C](#) [Dm](#) [G7](#) [Bb](#) [F](#)
there's a shadow hanging over me oh yesterday came suddenly

[Chorus]
[Em7](#) [A7](#) [Dm](#) [Dm/C](#) [Bb](#) [Gm](#) [C](#) [F](#)
Why she had to go I don't know she wouldn't say
[Em7](#) [A7](#) [Dm](#) [Dm/C](#) [Bb](#) [Gm](#) [C](#) [F](#)
I said something wrong now I long for yesterday

[Verse 3]
[F](#) [Em7](#) [A7](#) [Dm](#) [Dm/C](#)
Yesterday love was such an easy game to play
[Bb](#) [C7](#) [Bb](#) [F](#) [C](#) [Dm](#) [G7](#) [Bb](#) [F](#)
now I need a place to hide away oh I believe in yesterday

[Chorus]
[Em7](#) [A7](#) [Dm](#) [Dm/C](#) [Bb](#) [Gm](#) [C](#) [F](#)
Why she had to go I don't know she wouldn't say
[Em7](#) [A7](#) [Dm](#) [Dm/C](#) [Bb](#) [Gm](#) [C](#) [F](#)
I said something wrong now I long for yesterday

[Verse]
[F](#) [Em7](#) [A7](#) [Dm](#) [Dm/C](#)
Yesterday love was such an easy game to play
[Bb](#) [C7](#) [Bb](#) [F](#) [C](#) [Dm](#) [G7](#) [Bb](#) [F](#)
now I need a place to hide away oh I believe in yesterday

[Outro]
[Dm](#) [G7](#) [Bb](#) [F](#) [F](#)
mm mm mm mm mm mm mmmmmmmmm

[Back to top of Yesterday - The Beatles](#)

Yesterday - [The Beatles](#) (Chords)

[Chords version 4 from can 0f spam \(rated 4.860770 / 5193 votes\)](#)

Capo: 5
Tonality: F
Difficulty: novice
Tuning: Standard

Main Pattern: 96 bpm, triplet:0, denominator:8, 8 measures

↓ ↓ ↓ ↓ ↓ ↓ ↓ ↓
1 & 2 & 3 & 4 &
└ └ └ └ └

Alternative pattern: 96 bpm, triplet:0, denominator:8, 8 measures

↓ ↑ ↓ ↑ ↓ ↑ ↓ ↑
1 & 2 & 3 & 4 &
└ └ └ └ └

As played by Paul (thumb bass, pluck w/ fingers): 96 bpm, triplet:0, denominator:8, 8 measures

↓ ↑ ↑ ↑ ↓ ↑ ↑ ↑
1 & 2 & 3 & 4 &
└ └ └ └ └

- [Am](#): x02210
- [Bm7](#): x20202
- [C](#): x32010
- [D7](#): xx0212
- [Dm](#): xx0231
- [Dm6](#): xx0201
- [E](#): 022100
- [E7](#): 020100
- [F](#): 133211
- [G](#): 320003
- [G7](#): 320001

[Intro]
[C](#)

[Verse 1]
[C](#) [Bm7](#) [E7](#) [Am](#) [G](#) [F](#)
Yesterday, all my troubles seemed so far away
[G](#) [C](#)
Now it looks as though they're here to stay
[Am](#) [D7](#) [F](#) [C](#)
Oh, I believe in yesterday

[Verse 2]
[C](#) [Bm7](#) [E7](#) [Am](#) [G](#) [F](#)
Suddenly, I'm not half the man I used to be
[G](#) [C](#)
There's a shadow hanging over me
[Am](#) [D7](#) [F](#) [C](#)
Oh, yesterday came suddenly

[Chorus]
[E](#) [E7](#) [Am](#) [G](#) [F](#) [Dm6](#) [G7](#) [C](#)
Why she had to go, I don't know, she wouldn't say
[E](#) [E7](#) [Am](#) [G](#) [F](#) [Dm6](#) [G7](#) [C](#)
I said something wrong, now I long for yesterday

[Verse 3]
[C](#) [Bm7](#) [E7](#) [Am](#) [G](#) [F](#)
Yesterday, love was such an easy game to play
[G](#) [C](#)
Now I need a place to hide away
[Am](#) [D7](#) [F](#) [C](#)
Oh, I believe in yesterday

[Chorus]
[E](#) [E7](#) [Am](#) [G](#) [F](#) [Dm](#) [G](#) [C](#)
Why she had to go, I don't know, she wouldn't say
[E](#) [E7](#) [Am](#) [G](#) [F](#) [Dm](#) [G](#) [C](#)
I said something wrong, now I long for yesterday

[Verse 4]
[C](#) [Bm7](#) [E7](#) [Am](#) [G](#) [F](#)
Yesterday, love was such an easy game to play
[G](#) [C](#)
Now I need a place to hide away
[Am](#) [D7](#) [F](#) [C](#)
Oh, I believe in yesterday
[Am](#) [D7](#) [F](#) [C](#)
Hmmm hmm hmm hmm hmm hmm hmm

[Back to top of Yesterday - The Beatles](#)

Yesterday - [The Beatles](#) (Ukulele)

[Ukulele version 1 from ice.isaiahordun \(rated 4.837820 / 272 votes\)](#)
Tonality: C
Difficulty: intermediate
Tuning: G C E A

↓ ↑ ↓ ↑
1 & 2 & 3 & 4 &
└ └ └ └

G7: 0212

* = one strum

Oh, yesterday came suddenly

Now I long for yesterday

Oh, I believe in yesterday

Now I long for yesterday

Hmmmmmmmm

Your Song - [Elton John](#) (Chords)

[Chords version 1 from IanvomSaal \(rated 4.809460 / 3050 votes\)](#)

Capo: 1
Tonality: Eb
Difficulty: Unknown
Tuning: Standard

All: 64 bpm, triplet:0, denominator:16, 16 measures

↓ ↓ ↑ ↑ ↓ ↓ ↓ ↓ ↓ ↓ ↑ ↑ ↑ ↑
1 & 2 & 3 & 4 &
└─┘ └─┘ └─┘ └─┘ └─┘ └─┘ └─┘ └─┘

- [A](#): x02220
- [A/C#](#): x42225
- [Bm](#): x24432
- [Bm/A](#): x00402
- [Bm/G#](#): 454477
- [D](#): xx0232
- [Em](#): 022000
- [Em7](#): 020000
- [F#](#): 244322
- [F#m](#): 244222
- [G](#): 320003
- [Gmaj7](#): 320002

Elton John - Your Song

A capo on the 1st fret puts
it in the Original Key of Eb

Chords used:

- [D](#) = xx0232
- [G](#) = 320033
- [A](#) = x02220
- [F#m](#) = 244222
- [Bm](#) = x24432
- [Em7](#) = 022033
- [Bm/A](#) = x04430
- [Bm/G#](#) = 4x4430
- [A/C#](#) = x42220

[Intro]

[D](#) [G](#) [A](#) [G](#)

[Verse]

[D](#) [Gmaj7](#) [A](#) [F#m](#)
It's a little bit funny, this feeling inside
[Bm](#) [Bm/A](#) [Bm/G#](#) [Gmaj7](#)
I'm not one of those who can easily hide
[D](#) [A](#) [F#](#) [Bm](#)
I don't have much money, but, boy if I did
[D](#) [Em7](#) [G](#) [A](#)
I'd buy a big house where we both could live

[D](#) [G](#) [A](#) [F#m](#)
If I was a sculptor, but then again no
[Bm](#) [Bm/A](#) [Bm/G#](#) [G](#)
Or A man who makes potions in a travelling show
[D](#) [A](#) [F#](#) [Bm](#)
I know it's not much but it's the best I can do
[D](#) [Em7](#) [G](#) [D](#)
My gift is my song, and this one's for you

[Chorus]

[A/C#](#) [Bm](#) [Em7](#) [Gmaj7](#)
And you can tell everybody this is your song
[A/C#](#) [Bm](#) [Em](#) [G](#)
It may be quite simple but now that it's done
[Bm](#) [Bm/A](#)
I hope you don't mind, I hope you don't mind
[Bm/G#](#) [Gmaj7](#)
That I put down in words,
[D](#) [Em](#) [G](#) [A](#)
How wonderful life is while you're in the world

[D](#) [G](#) [A](#) [G](#)

[Verse]

[D](#) [Gmaj7](#) [A](#) [F#m](#)
I sat on the roof and kicked off the moss
[Bm](#) [Bm/A](#) [Bm/G#](#) [Gmaj7](#)
Well a few of the verses, well they've got me quite cross
[D](#) [A](#) [F#](#) [Bm](#)
But the sun's been quite kind, while I wrote this song
[D](#) [Em7](#) [G](#) [A](#)
It's for people like you that keep it turned on

[D](#) [Gmaj7](#) [A](#) [F#m](#)
So excuse me forgetting, but these things I do
[Bm](#) [Bm/A](#) [Bm/G#](#) [Gmaj7](#)
You see I've forgotten if they're green or they're blue
[D](#) [A](#) [F#](#) [Bm](#)
Anyway, the thing is, what I really mean
[D](#) [Em7](#) [G](#) [D](#)
Yours are the sweetest eyes I've ever seen

[Chorus]

[A/C#](#) [Bm](#) [Em7](#) [G](#)
And you can tell everybody this is your song
[A/C#](#) [Bm](#) [Em](#) [G](#)
It may be quite simple but now that it's done
[Bm](#) [Bm/A](#)
I hope you don't mind, I hope you don't mind
[Bm/G#](#) [Gmaj7](#)
That I put down in words,
[D](#) [Em](#) [G](#) [A](#)
How wonderful life is while you're in the world

[Bm](#) [Bm/A](#)
I hope you don't mind, I hope you don't mind
[Bm/G#](#) [Gmaj7](#)
That I put down in words,
[D](#) [Em](#) [G](#) [D](#) [G](#) [A](#) [G](#) [D](#)
How wonderful life is while you're in the world

Transcribed by: Ian C.T. vom Saal
May 2, 2002

[Back to top of Your Song - Elton John](#)

Chords

A

1:	x	0	2	2	2	0
2:	x	0	2	2	2	5
3:	x	0	7	6	5	5
4:	5	7	7	6	5	5
5:	x	x	7	6	5	5
6:	x	0	7	9	10	9
7:	x	x	7	9	10	9
8:	x	0	11	9	10	9
9:	x	0	11	9	10	12
10:	x	12	11	9	10	9
11:	x	0	2	2	2	x
12:	5	4	2	2	2	x
13:	x	0	7	6	5	x
14:	5	7	7	6	5	x
15:	x	0	11	9	10	x
16:	x	12	11	9	10	x
17:	5	4	2	2	x	x
18:	5	7	7	6	x	x
19:	x	0	x	2	2	0
20:	x	12	x	9	10	9
21:	5	x	2	2	2	x
22:	5	x	7	6	5	x

|||||

	1	2	3		

A

x 0 2 2 2 0

A

1:	X	0	2	2	2	0
2:	5	4	2	2	2	5
3:	5	4	2	2	2	X
4:	5	7	7	6	5	5
5:	X	X	7	6	5	5
6:	X	X	7	9	10	9
7:	X	12	11	9	10	9
8:	X	12	11	9	10	X
9:	X	12	14	14	14	12
10:	17	16	14	14	14	17

A (Ukulele)

1:	2	1	0	0
2:	x	1	0	0
3:	2	1	0	4
4:	2	4	0	4
5:	2	x	0	4
6:	2	4	5	4
7:	6	4	5	4
8:	6	4	5	7
9:	x	4	5	4
10:	6	x	5	7
11:	9	9	9	7
12:	9	9	9	12
13:	9	x	9	12
14:	2	1	0	x
15:	6	4	5	x
16:	9	9	9	x

	1	
2		

A#

1:	x	1	3	3	3	1
2:	6	8	8	7	6	6
3:	x	x	8	7	6	6
4:	x	x	8	10	11	10
5:	x	13	12	10	11	10
6:	x	1	3	3	3	x
7:	6	5	3	3	3	x
8:	6	8	8	7	6	x
9:	x	13	12	10	11	x
10:	6	5	3	3	x	x
11:	6	8	8	7	x	x
12:	x	13	x	10	11	10
13:	6	x	3	3	3	x
14:	6	x	8	7	6	x

	0				0
	2	3	4		

A#

x 1 3 3 3 1

A#5

1:	x	1	3	x	x	x
2:	6	8	x	x	x	x
3:	x	1	3	3	x	x
4:	6	8	8	x	x	x
5:	x	x	x	3	6	x
6:	x	x	8	10	x	x
7:	x	x	x	3	6	6
8:	x	x	8	10	11	x
9:	x	x	x	x	11	13

	1			
	3			

A (maj7)

1:	x	0	2	1	2	0
2:	x	0	2	2	2	4
3:	5	4	2	2	2	4
4:	x	0	6	6	5	4
5:	x	0	7	6	5	4
6:	x	x	7	6	5	4
7:	x	0	6	6	5	5
8:	5	7	6	6	5	5
9:	x	0	6	6	9	9
10:	x	0	6	9	9	9
11:	x	0	7	6	9	9
12:	x	x	7	6	9	9
13:	x	0	7	9	9	9
14:	x	x	7	9	9	9
15:	x	0	11	9	9	9
16:	x	0	11	9	9	12
17:	x	12	11	9	9	9
18:	x	0	11	13	10	12
19:	x	0	11	13	14	12
20:	x	0	2	1	2	x
21:	x	0	6	6	5	x
22:	5	7	6	6	5	x
23:	x	0	6	6	9	x
24:	x	0	7	6	9	x
25:	x	0	11	9	9	x
26:	x	12	11	9	9	x
27:	x	0	11	13	10	x
28:	x	12	11	13	10	x
29:	x	0	11	13	14	x
30:	x	12	11	13	14	x
31:	5	4	6	6	x	x
32:	5	7	6	6	x	x
33:	x	0	x	1	2	0
34:	x	0	x	2	2	4
35:	x	0	x	1	2	4
36:	5	x	2	2	2	4
37:	x	12	x	9	9	9
38:	5	x	6	6	5	x

		1	
	2	3	

A/C#

1:	x	4	2	2	2	5
2:	x	4	2	2	5	5
3:	9	12	11	9	10	9
4:	x	x	11	9	10	9
5:	9	x	x	9	10	9
6:	x	x	11	9	10	12
7:	x	4	2	2	2	x
8:	x	4	2	2	5	x
9:	x	4	7	6	5	x
10:	9	7	7	9	10	x
11:	9	12	11	9	10	x
12:	9	7	7	9	x	x
13:	9	12	11	9	x	x
14:	x	4	x	2	2	0
15:	x	4	x	2	5	5
16:	x	4	x	6	5	5
17:	9	x	7	9	10	x
18:	9	x	11	9	10	x

	0	0	0
3			
			4

A/E

1:	0	0	2	2	2	0
2:	0	4	2	2	2	5
3:	0	4	2	2	5	5
4:	x	x	2	2	2	0
5:	x	x	2	2	2	5
6:	0	7	7	6	5	5
7:	x	7	7	6	5	5
8:	0	7	7	9	10	9
9:	x	7	7	9	10	9
10:	0	12	11	9	10	9
11:	0	0	2	2	2	x
12:	0	4	2	2	2	x
13:	0	4	2	2	5	x
14:	0	4	7	6	5	x
15:	0	7	7	6	5	x
16:	x	7	7	6	5	x
17:	0	12	11	9	10	x
18:	0	12	11	14	14	x
19:	0	4	2	2	x	x
20:	0	4	7	6	x	x
21:	0	7	7	6	x	x
22:	0	12	11	9	x	x
23:	0	12	11	14	x	x
24:	x	7	x	6	5	5
25:	x	7	x	9	10	9
26:	12	x	11	9	10	9
27:	0	x	2	2	2	x
28:	12	x	11	9	10	x
29:	12	x	11	14	14	x

	1	2	3

A5

1:	x	0	2	x	x	x
2:	5	7	x	x	x	x
3:	x	0	2	2	x	x
4:	5	7	7	x	x	x
5:	x	0	7	9	x	x
6:	x	0	2	2	5	x
7:	x	0	7	9	10	x
8:	x	0	2	2	5	5
9:	x	x	x	2	5	x
10:	x	x	7	9	x	x
11:	x	x	x	2	5	5
12:	x	x	7	9	10	x
13:	x	x	x	x	10	12

	1			

A6

1:	x	0	4	2	2	0
2:	x	0	2	2	2	2
3:	x	0	4	2	2	2
4:	x	0	4	2	2	5
5:	5	4	2	2	2	2
6:	5	4	4	2	2	2
7:	x	0	4	6	5	5
8:	x	0	4	6	7	5
9:	x	0	7	6	7	5
10:	5	9	7	6	5	5
11:	x	x	7	6	7	5
12:	x	0	7	9	7	9
13:	x	x	7	9	7	9
14:	x	0	11	11	10	9
15:	x	0	11	11	10	12
16:	x	0	11	11	14	14
17:	x	0	11	14	14	14
18:	x	0	11	11	14	12
19:	x	12	11	11	14	14
20:	x	12	11	14	14	14
21:	x	0	4	2	2	x
22:	5	4	4	2	2	x
23:	x	0	4	6	5	x
24:	x	0	4	6	7	x
25:	5	4	4	6	5	x
26:	5	4	4	6	7	x
27:	x	0	7	6	7	x
28:	x	0	11	11	10	x
29:	x	12	11	11	10	x
30:	x	0	11	11	14	x
31:	x	12	11	11	14	x
32:	5	4	4	2	x	x
33:	5	4	4	6	x	x
34:	5	7	4	6	x	x
35:	x	0	x	2	2	2
36:	5	x	2	2	2	2
37:	5	x	4	2	2	2
38:	x	12	x	11	10	9
39:	x	12	x	11	14	14
40:	5	x	4	2	2	x
41:	5	x	4	6	5	x
42:	5	x	4	6	7	x
43:	5	x	7	6	7	x

	1	2		
	4			

--	--	--	--	--	--

A7

1:	x	0	2	0	2	0
2:	x	0	2	0	2	3
3:	x	0	2	2	2	3
4:	x	0	5	2	2	3
5:	5	4	2	2	2	3
6:	x	0	5	6	5	3
7:	x	0	5	6	5	5
8:	x	0	5	6	8	5
9:	x	0	7	6	8	5
10:	5	7	5	6	5	5
11:	5	7	5	6	8	5
12:	x	x	7	6	8	5
13:	x	0	7	6	8	9
14:	x	x	7	6	8	9
15:	x	0	7	9	8	9
16:	x	x	7	9	8	9
17:	x	0	11	12	10	9
18:	x	0	11	12	10	12
19:	x	0	2	0	2	x
20:	x	0	5	2	2	x
21:	x	0	5	6	5	x
22:	x	0	5	6	8	x
23:	5	7	5	6	5	x
24:	5	7	5	6	8	x
25:	x	0	7	6	8	x
26:	x	0	11	9	8	x
27:	x	0	11	12	10	x
28:	x	12	11	12	10	x
29:	x	0	11	12	14	x
30:	5	4	5	6	x	x
31:	5	7	5	6	x	x
32:	x	0	x	2	2	3
33:	5	x	2	2	2	3
34:	5	x	7	6	8	x

	1		2	

A7

x02020

A7 (Ukulele)

1:	0	1	0	0
2:	0	1	3	0
3:	2	1	3	0
4:	x	1	3	0
5:	2	1	3	4
6:	2	4	3	4
7:	2	x	3	4
8:	0	4	5	4
9:	0	7	5	4
10:	6	7	5	4
11:	x	7	5	4
12:	6	7	5	7
13:	0	9	9	7
14:	0	9	9	10
15:	0	9	9	12
16:	9	9	9	10
17:	12	9	9	10
18:	2	1	3	x
19:	6	7	5	x
20:	0	9	9	x
21:	12	9	9	x

1			

A7/C#

042020

A7sus4

1:	x	0	2	0	3	0
2:	x	0	2	0	3	3
3:	x	0	2	2	3	3
4:	x	0	0	0	3	0
5:	x	0	5	7	5	5
6:	5	5	5	7	5	5
7:	5	7	5	7	5	5
8:	5	7	5	7	8	5
9:	x	0	7	9	8	10
10:	x	x	7	9	8	10
11:	x	0	12	12	10	12
12:	x	0	2	0	3	x
13:	x	0	5	7	5	x
14:	5	5	5	7	5	x
15:	5	7	5	7	5	x
16:	5	7	7	7	8	x
17:	5	7	5	7	8	x
18:	5	7	5	7	x	x
19:	5	x	2	2	3	3

	1		
		2	

A9

1:	x	0	2	0	0	0
2:	x	0	2	0	0	3
3:	x	0	2	2	0	3
4:	x	0	2	4	0	3
5:	x	0	2	4	2	3
6:	5	7	5	6	5	7
7:	x	x	7	6	8	7
8:	x	x	7	9	8	7
9:	x	0	2	0	0	x
10:	5	4	5	4	x	x
11:	x	0	x	4	2	3
12:	5	x	2	4	2	3
13:	5	x	5	4	5	x

	1		

A9/C#

1: X 4 2 2 0 X

Am

1: x 0 2 2 1 0
2: x 0 2 5 5 5
3: x 0 7 5 5 5
4: x 0 7 5 5 8
5: 5 7 7 5 5 5
6: 5 7 7 5 5 8
7: x x 7 5 5 5
8: x x 7 5 5 8
9: x 0 7 9 10 8
10: x x 7 9 10 8
11: x 0 10 9 10 8
12: x 0 2 5 5 x
13: x 0 2 2 1 x
14: x 0 7 5 5 x
15: 5 7 7 5 5 x
16: x 0 10 9 10 x
17: 5 3 2 2 x x
18: 5 7 7 5 x x
19: x 0 x 2 1 0

			1	
	2	3		

Am

x02210

Am

x 0 2 2 1 0

Am

1: X 0 2 2 1 0
2: 5 3 2 2 X X
3: X 0 X 5 5 5
4: 5 7 7 5 5 5
5: X X 7 9 10 8
6: X 12 10 9 10 X
7: X 12 14 14 13 12
8: 17 15 14 14 X X
9: X X 17 17 17 17
10: 17 19 19 17 17 17
11: X X 19 21 22 20
12: X 24 22 21 22 X
13: 5 3 2 2 P5 5

Am (Ukulele)

1: 2 0 0 0
2: x 0 0 0
3: 2 0 0 3
4: 2 4 0 3
5: 2 x 0 3
6: 2 4 5 3
7: 5 4 5 3
8: x 4 5 3
9: x 0 5 7
10: 5 x 5 7
11: 9 9 8 7
12: 9 12 12 12
13: 2 0 0 x
14: 5 4 5 x
15: 9 9 8 x

1			

Am(maj7)

1:	x	0	2	1	1	0
2:	x	0	2	1	1	4
3:	x	0	6	5	5	4
4:	x	0	6	5	5	5
5:	x	0	6	5	5	8
6:	5	7	6	5	5	5
7:	5	7	6	5	5	8
8:	x	0	7	9	9	8
9:	x	x	7	9	9	8
10:	x	0	10	9	9	8
11:	x	0	10	9	9	12
12:	x	0	10	13	10	12
13:	x	12	10	13	10	12
14:	x	0	2	1	1	x
15:	x	0	6	5	5	x
16:	5	7	6	5	5	x
17:	x	0	10	9	9	x
18:	x	12	10	9	9	x
19:	x	0	10	13	10	x
20:	x	0	10	13	13	x
21:	x	12	10	13	10	x
22:	x	12	10	13	13	x
23:	5	3	6	5	x	x
24:	5	7	6	5	x	x
25:	x	0	x	1	1	0
26:	x	0	x	1	1	4
27:	x	0	x	2	1	4

		1	2
3			

Am/B

1:	x	2	2	2	1	0
2:	x	2	2	5	5	5
3:	7	7	7	5	5	5
4:	7	7	7	9	10	8
5:	x	x	9	9	10	8
6:	x	2	2	2	1	x
7:	7	7	7	5	5	x
8:	7	7	7	5	x	x
9:	x	2	x	2	1	0
10:	x	2	x	5	5	5
11:	7	x	7	5	5	5
12:	7	x	7	5	5	8
13:	7	x	7	5	5	x

			1
2	3	4	

Am/C

1:	x	3	2	2	1	0
2:	x	3	2	2	5	5
3:	x	3	2	5	5	5
4:	8	7	7	5	5	5
5:	x	x	10	9	10	8
6:	x	3	2	2	1	x

7: x 3 2 2 5 x
8: 8 7 7 5 5 x
9: 8 7 7 9 10 x
10: 8 7 7 5 x x
11: 8 7 7 9 x x
12: x 3 x 2 1 0
13: x 3 x 2 5 5
14: x 3 x 5 5 5
15: 8 x 7 5 5 5
16: 8 x 7 5 5 x
17: 8 x 7 9 10 x
18: 8 x 10 9 10 x

			1
	2	3	
4			

Am/D

1: x x 0 2 1 0
2: x x 0 5 5 5
3: x 5 7 5 5 5
4: x 5 7 5 5 8
5: x x 0 9 10 8
6: x 5 7 5 5 x
7: 10 x 10 9 10 x

			1
	2		

Am/E

1: 0 0 2 2 1 0
2: 0 3 2 2 1 0
3: 0 3 2 2 5 5
4: 0 3 2 5 5 5
5: x x 2 2 1 0
6: x x 2 5 5 5
7: 0 7 7 5 5 5
8: 0 7 7 5 5 8
9: x 7 7 5 5 5
10: x 7 7 5 5 8
11: 0 7 7 9 10 8
12: x 7 7 9 10 8
13: 0 0 2 2 1 x
14: 0 3 2 2 5 x
15: 0 3 2 2 1 x
16: 0 7 7 5 5 x
17: x 7 7 5 5 x
18: 0 3 2 2 x x
19: 0 7 7 5 x x
20: 0 12 10 9 x x
21: x 7 x 5 5 5
22: x 7 x 9 10 8
23: 0 x 2 2 1 x

			1
	2	3	

Am7

x02010

Am7

1:	X	0	2	0	1	0
2:	5	3	5	2	X	X
3:	5	X	5	5	5	5
4:	5	X	5	5	5	X
5:	5	7	5	5	5	5
6:	X	X	7	9	8	8
7:	X	12	10	9	8	X
8:	X	12	10	12	13	X
9:	X	12	14	12	13	12
10:	17	15	17	14	X	X
11:	17	X	17	17	17	17
12:	17	X	17	17	17	X
13:	17	19	17	17	17	17
14:	X	X	19	21	20	20
15:	X	24	22	21	20	X

Am7 (Ukulele)

1:	0	0	0	0
2:	2	0	3	0
3:	2	0	3	3
4:	2	4	3	3
5:	2	x	3	3
6:	0	0	3	0
7:	x	0	3	0
8:	0	4	5	3
9:	5	7	5	7
10:	0	9	8	7
11:	0	9	8	10
12:	9	9	8	10
13:	2	0	3	x
14:	5	7	5	x
15:	0	9	8	x

AmM7 (Ukulele)

1:	1	0	0	0
2:	1	0	4	0
3:	2	0	4	0
4:	2	0	4	3
5:	2	4	4	3
6:	2	x	4	3
7:	x	0	4	0
8:	5	8	5	7
9:	2	0	4	x
10:	5	8	5	x

1			

AmMaj7

1:	x	0	2	1	1	0
2:	x	0	2	1	1	4

3: x 0 6 5 5 4
4: x 0 6 5 5 5
5: x 0 6 5 5 8
6: 5 7 6 5 5 5
7: 5 7 6 5 5 8
8: x 0 7 9 9 8
9: x x 7 9 9 8
10: x 0 10 9 9 8
11: x 0 10 9 9 12
12: x 0 10 13 10 12
13: x 12 10 13 10 12
14: x 0 2 1 1 x
15: x 0 6 5 5 x
16: 5 7 6 5 5 x
17: x 0 10 9 9 x
18: x 12 10 9 9 x
19: x 0 10 13 10 x
20: x 0 10 13 13 x
21: x 12 10 13 10 x
22: x 12 10 13 13 x
23: 5 3 6 5 x x
24: 5 7 6 5 x x
25: x 0 x 1 1 0
26: x 0 x 1 1 4
27: x 0 x 2 1 4

			1	2
	3			

Amaj7 (Ukulele)

1: 1 1 0 0
2: 1 1 4 0
3: 2 1 4 0
4: x 1 4 0
5: 2 1 4 4
6: 2 4 4 4
7: 2 x 4 4
8: 6 8 5 7
9: 9 9 9 11
10: 14 13 12 11
11: 2 1 4 x
12: 6 8 5 x

1	2	

Asus2

1: x 0 2 2 0 0
2: x 0 2 4 0 0
3: x 0 2 4 5 5
4: x 0 7 4 5 5
5: x x 7 4 5 5
6: x 0 7 9 10 7
7: x 0 9 9 10 7
8: x x 7 9 10 7
9: x 0 9 9 12 12
10: x 0 9 9 10 12
11: x 0 2 2 0 x
12: x 0 2 4 0 x
13: x 0 2 4 5 x
14: x 0 7 4 5 x
15: x 0 9 9 10 x
16: x 0 9 9 12 x

17: x 12 9 9 10 x
18: 5 2 2 2 x x
19: 5 2 2 4 x x
20: x 0 x 2 0 0
21: x 0 x 4 0 0

	1	2		

Asus4

1: x 0 0 2 3 0
2: x 0 2 2 3 0
3: x 0 2 2 3 5
4: x 0 7 7 5 5
5: 5 5 7 7 5 5
6: 5 7 7 7 5 5
7: x x 7 7 5 5
8: x 0 7 9 10 10
9: x x 7 9 10 10
10: x 0 12 9 10 10
11: x 0 2 2 3 x
12: x 0 7 7 5 x
13: 5 5 7 7 5 x
14: 5 7 7 7 5 x
15: x 0 12 9 10 x
16: 5 7 7 7 x x
17: x 0 x 2 3 0
18: x 12 x 9 10 10
19: 5 x 2 2 3 x

	1			
		2		

B

1: x 2 4 4 4 2
2: 7 9 9 8 7 7
3: x x 9 8 7 7
4: x x 9 11 12 11
5: x 14 13 11 12 11
6: x 2 4 4 4 x
7: 7 6 4 4 4 x
8: 7 9 9 8 7 x
9: x 14 13 11 12 x
10: 7 6 4 4 x x
11: 7 9 9 8 x x
12: x 14 x 11 12 11
13: 7 x 4 4 4 x
14: 7 x 9 8 7 x

0				0
	2	3	4	

B5

1: x 2 4 x x x
2: 7 9 x x x x
3: x 2 4 4 x x
4: 7 9 9 x x x
5: x 2 4 4 0 x
6: x x x x 0 2
7: x x x 4 7 x
8: x x 9 11 x x
9: x x x 4 0 2
10: x x x 4 7 7
11: x x 9 11 12 x

	1			
	3			

B7

1: x 2 1 2 0 2
2: x 2 4 2 4 2
3: x 2 4 4 4 5
4: x 2 4 2 4 5
5: 7 6 4 4 4 5
6: 7 9 7 8 7 7
7: 7 9 7 8 10 7
8: x x 9 8 10 7
9: x x 9 8 10 11
10: x x 9 11 10 11
11: x 2 1 2 0 x
12: x 2 4 2 4 x
13: 7 9 7 8 7 x
14: 7 9 7 8 10 x
15: 7 6 7 8 x x
16: 7 9 7 8 x x
17: x 2 x 4 4 5
18: 7 x 4 4 4 5
19: 7 x 9 8 10 x

	1		
2		3	4

B7

x21202

B7

x 2 1 2 0 2

B7

1: X 2 1 2 0 2
2: X 2 1 2 0 X
3: X 2 4 2 4 2
4: 7 X 4 4 4 5
5: 7 9 7 8 7 7
6: X X 9 11 10 11
7: X 14 13 14 12 X
8: X 14 16 14 16 14
9: 19 X 16 16 16 17
10: 19 21 19 20 19 19
11: X X 21 23 22 23

B7/D#

1: X X 1 2 0 2
2: X 6 7 4 7 X
3: X 6 X 4 7 5
4: 11 X 9 11 10 X
5: X X 13 14 12 14
6: X 18 19 16 19 X
7: X 18 X 16 19 17
8: 23 X 21 23 22 X

Bb

1: x 1 3 3 3 1
2: 6 8 8 7 6 6
3: x x 8 7 6 6
4: x x 8 10 11 10
5: x 13 12 10 11 10
6: x 1 3 3 3 x
7: 6 5 3 3 3 x
8: 6 8 8 7 6 x
9: x 13 12 10 11 x
10: 6 5 3 3 x x
11: 6 8 8 7 x x
12: x 13 x 10 11 10
13: 6 x 3 3 3 x
14: 6 x 8 7 6 x

	0				0
		2	3	4	

Bb

x1333x

Bb/D

1: x x 0 3 3 1
2: x x 0 3 6 6
3: x 5 3 3 3 6
4: x 5 3 3 6 6
5: x x 0 7 6 6
6: x x 0 10 11 10
7: x x 0 10 11 13
8: 10 13 12 10 11 10
9: x x 12 10 11 10
10: 10 x x 10 11 10
11: x x 12 10 11 13
12: x 5 3 3 3 x
13: x 5 3 3 6 x
14: x 5 8 7 6 x
15: 10 8 8 10 11 x
16: 10 13 12 10 11 x
17: 10 8 8 10 x x
18: 10 13 12 10 x x
19: x 5 x 3 6 6
20: x 5 x 7 6 6
21: 10 x 8 10 11 x
22: 10 x 12 10 11 x

					1
		3	4		

Bb/F

1: 1 1 3 3 3 1

2: x x 3 3 3 1
3: x x 3 3 3 6
4: x 8 8 7 6 6
5: x 8 8 10 11 10
6: 1 1 0 3 3 x
7: 1 1 3 3 3 x
8: x 8 8 7 6 x
9: 1 1 0 3 x x
10: x 8 x 7 6 6
11: x 8 x 10 11 10
12: 13 x 12 10 11 10
13: 1 x 3 3 3 x
14: 13 x 12 10 11 x

0	0				0
	2	3	4		

Bb5

1: x 1 3 x x x
2: 6 8 x x x x
3: x 1 3 3 x x
4: 6 8 8 x x x
5: x x x 3 6 x
6: x x 8 10 x x
7: x x x 3 6 6
8: x x 8 10 11 x
9: x x x x 11 13

1				
3				

Bbsus2

1: x 1 3 3 1 1
2: x x 8 5 6 6
3: x x 8 10 11 8
4: x 1 3 3 1 x
5: x 13 10 10 11 x
6: 6 3 3 3 x x
7: 6 3 3 5 x x

0			0	0
	3	4		

Bbsus2/F

1: 1 1 3 3 1 1
2: 1 3 3 3 1 1
3: x x 3 3 1 1
4: x x 3 5 6 6
5: x 8 8 10 11 8
6: x 8 10 10 11 8
7: 1 1 3 3 1 x
8: 1 3 3 3 1 x

9: x 8 10 10 11 x
10: 1 3 3 3 x x
11: x 8 x 5 6 6
12: 13 x 10 10 11 x

0	0			0	0
	3	4			

Bm

1: x 2 4 4 3 2
2: 7 9 9 7 7 7
3: 7 9 9 7 7 10
4: x x 9 7 7 7
5: x x 9 7 7 10
6: x x 9 11 12 10
7: x 2 4 4 3 x
8: 7 9 9 7 7 x
9: 7 5 4 4 x x
10: 7 9 9 7 x x
11: x 2 x 4 3 2

	0				0
				2	
	3	4			

Bm

x 2 4 4 3 2

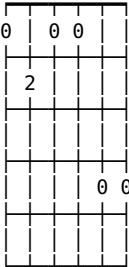
Bm/A

1: x 0 0 4 0 2
2: x 0 0 4 3 2
3: x 0 4 4 3 2
4: x 0 4 7 7 7
5: x 0 9 7 7 7
6: x 0 9 7 7 10
7: x x 7 7 7 7
8: x 0 9 11 12 10
9: x 0 12 11 12 10
10: x 0 4 4 3 x
11: x 0 9 7 7 x
12: x 0 12 11 12 x
13: x 12 12 11 12 x
14: 5 5 4 4 x x
15: x 0 x 4 3 2
16: 5 x 4 7 7 7
17: x 12 x 11 12 10
18: 5 x 4 4 3 x

					1
		3			

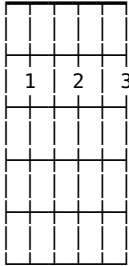
Bm/G#

1: 4 5 4 4 7 7
2: 4 5 4 7 7 7
3: x x 6 7 7 7
4: 4 5 4 4 7 x
5: x 11 12 11 12 x
6: 4 5 4 4 x x
7: 4 x 0 4 0 2
8: 4 x 0 4 3 2
9: 4 x 4 7 7 7
10: x 11 x 11 12 10
11: 4 x 4 4 3 x



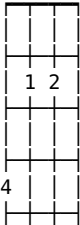
Bm7

1: x 2 0 2 0 2
2: x 2 4 2 3 2
3: x 2 4 2 3 5
4: 7 9 7 7 7 7
5: 7 9 7 7 7 10
6: 7 9 7 7 10 7
7: 7 9 7 7 10 10
8: 7 9 9 7 10 7
9: 7 9 9 7 10 10
10: x x 9 7 10 7
11: x x 9 7 10 10
12: x x 9 11 10 10
13: x 2 0 2 0 x
14: x 2 0 2 3 x
15: x 2 4 2 3 x
16: 7 9 7 7 7 x
17: 7 9 7 7 10 x
18: 7 9 9 7 10 x
19: 7 9 7 7 x x
20: x 2 x 4 3 5



Bm7 (Ukulele)

1: 4 2 2 0
2: 2 2 2 2
3: 2 2 5 2
4: 4 2 5 2
5: 4 2 5 5
6: x 2 5 2
7: 4 6 5 5
8: 4 x 5 5
9: 7 9 7 9
10: 11 11 10 12
11: 4 2 5 x
12: 7 9 7 x



C

1:	x	3	2	0	1	0
2:	x	3	2	0	1	3
3:	x	3	5	5	5	3
4:	8	10	10	9	8	8
5:	x	x	10	9	8	8
6:	x	x	10	12	13	12
7:	x	3	2	0	1	x
8:	x	3	5	5	5	x
9:	8	7	5	5	5	x
10:	8	10	10	9	8	x
11:	8	7	5	5	x	x
12:	8	10	10	9	x	x
13:	x	3	x	0	1	0
14:	8	x	5	5	5	x
15:	8	x	10	9	8	x

				1
	2			
3				

C

x32010

C

x 3 2 0 1 0

C

1:	X	3	2	0	1	0
2:	X	3	2	0	1	3
3:	X	3	2	0	1	X
4:	X	3	5	5	5	3
5:	8	7	5	5	5	8
6:	8	7	5	5	5	X
7:	8	10	10	9	8	8
8:	X	X	10	9	8	8
9:	X	X	10	12	13	12
10:	X	15	14	12	13	12
11:	X	15	14	12	13	X
12:	X	15	17	17	17	15
13:	20	19	17	17	17	20
14:	20	19	17	17	17	X
15:	20	22	22	21	20	20
16:	X	X	22	21	20	20

C (Ukulele)

1:	0	0	0	3
2:	0	4	0	3
3:	0	4	3	3
4:	5	4	3	3
5:	x	4	3	3
6:	5	7	8	7
7:	0	7	8	7
8:	9	7	8	7
9:	9	7	8	10
10:	x	7	8	7
11:	9	x	8	10
12:	0	12	12	10
13:	12	12	12	10
14:	0	0	0	x
15:	5	4	3	x
16:	9	7	8	x

			1

C#

1:	x	4	3	1	2	1
2:	x	4	6	6	6	4
3:	9	11	11	10	9	9
4:	x	x	11	10	9	9
5:	x	x	11	13	14	13
6:	x	4	3	1	2	x
7:	x	4	6	6	6	x
8:	9	8	6	6	6	x
9:	9	11	11	10	9	x
10:	9	8	6	6	x	x
11:	9	11	11	10	x	x
12:	x	4	x	1	2	1
13:	9	x	6	6	6	x
14:	9	x	11	10	9	x

		0	0
			2
	3		
4			

C#m

1:	x	4	6	6	5	4
2:	9	11	11	9	9	9
3:	9	11	11	9	9	12
4:	x	x	11	9	9	9
5:	x	x	11	9	9	12
6:	x	x	11	13	14	12
7:	x	4	6	6	5	x
8:	9	11	11	9	9	x
9:	9	7	6	6	x	x
10:	9	11	11	9	x	x
11:	x	4	x	1	2	0
12:	x	4	x	6	5	4

0			0
			2
	3	4	

C#m/G#

1:	4	4	6	6	5	4
2:	x	x	6	6	5	4
3:	x	x	6	9	9	9
4:	x	11	11	9	9	9
5:	x	11	11	9	9	12
6:	x	11	11	13	14	12
7:	4	4	6	6	5	x
8:	x	11	11	9	9	x
9:	4	7	6	6	x	x
10:	x	11	x	9	9	9
11:	x	11	x	13	14	12
12:	4	x	6	6	5	x

--	--	--	--	--

0	0				0
				2	
	3	4			

C (add9)

1:	x	3	2	0	3	0
2:	x	3	2	0	3	3
3:	x	x	10	9	8	10
4:	x	3	2	0	3	x
5:	8	7	5	7	5	x
6:	8	7	5	7	x	x
7:	8	7	10	7	x	x
8:	x	3	x	0	3	0
9:	8	x	5	7	5	x

	1			
2			3	

C/B

1:	x	2	2	0	1	0
2:	x	2	2	0	1	3
3:	7	7	5	5	5	8
4:	7	7	5	5	8	8
5:	x	x	9	9	8	8
6:	x	2	2	0	1	x
7:	x	2	5	5	5	x
8:	7	7	5	5	5	x
9:	7	7	5	5	8	x
10:	7	7	10	9	8	x
11:	7	7	5	5	x	x
12:	x	2	x	0	1	0
13:	7	x	5	5	5	8
14:	7	x	5	5	5	x
15:	7	x	10	9	8	x

			1	
2	3			

C/D

1:	x	x	0	0	1	0
2:	x	x	0	5	5	3
3:	x	5	5	5	5	8
4:	x	x	0	9	8	8
5:	10	10	10	12	13	12
6:	x	5	5	5	5	x
7:	10	10	10	9	x	x
8:	x	5	x	5	5	3
9:	10	x	10	9	8	8
10:	10	x	10	9	8	x

			1	

C/D

x5555x

C/E

```

1:  0  3  2  0  1  0
2:  0  3  2  0  1  3
3:  x  x  2  0  1  0
4:  x  x  2  0  1  3
5:  0  3  5  5  5  3
6:  0  7  5  5  5  8
7:  0  7  5  5  8  8
8:  x  7  5  5  5  8
9:  x  7  5  5  8  8
10: 0 10 10 9 8 8
11: 0 10 10 12 13 12
12: 0  3  2  0  1  x
13: 0  3  5  5  5  x
14: 0  7  5  5  5  x
15: 0  7  5  5  8  x
16: x  7  5  5  5  x
17: x  7  5  5  8  x
18: 0  7 10 9 8  x
19: x  7 10 9 8  x
20: 0 10 10 9 8  x
21: 0 10 10 12 13 x
22: 12 10 10 12 13 x
23: 0  3  2  0  x  x
24: 0  3  5  5  x  x
25: 0  7  5  5  x  x
26: 0 10 10 9  x  x
27: 0 10 10 12  x  x
28: 12 10 10 12  x  x
29: x  7  x  5  8  8
30: x  7  x  9  8  8
31: 0  x  2  0  1  x
32: 12  x 10 12 13  x

```

			1	
	2			
3				

C/F

```

1:  x  x  3  0  1  0
2:  x  x  3  5  5  3
3:  x  8 10 9 8 8
4:  x  8  5  5  5  x
5:  x  8 10 9 8  x
6:  1  3  2  0  x  x
7:  1  x  2  0  1  0
8:  1  x  2  0  1  x

```

			1	
3				

C/G

1:	3	3	2	0	1	0
2:	3	3	5	5	5	3
3:	x	x	5	5	5	3
4:	x	x	5	5	5	8
5:	x	10	10	9	8	8
6:	x	10	10	12	13	12
7:	3	3	2	0	1	x
8:	3	3	5	5	5	x
9:	x	10	10	9	8	x
10:	3	3	2	0	x	x
11:	3	x	2	0	1	0
12:	3	x	2	0	1	3
13:	x	10	x	9	8	8
14:	x	10	x	12	13	12
15:	3	x	2	0	1	x
16:	3	x	2	5	5	x
17:	3	x	5	5	5	x

				1
		2		
3	4			

C5

1:	x	3	5	x	x	x
2:	8	10	x	x	x	x
3:	x	3	5	5	x	x
4:	8	10	10	x	x	x
5:	x	x	x	x	1	3
6:	x	x	x	5	8	x
7:	x	x	10	12	x	x
8:	x	x	x	5	8	8
9:	x	x	10	12	13	x

1			
3			

C5/G

1:	3	3	x	x	x	x
2:	3	3	5	x	x	x
3:	3	3	5	5	x	x
4:	x	x	x	0	1	x
5:	x	x	5	5	x	x
6:	x	10	10	x	x	x
7:	x	x	x	0	1	3
8:	x	x	5	5	8	x
9:	x	x	x	0	8	8
10:	x	10	10	12	x	x
11:	x	x	5	5	8	8
12:	x	10	10	12	13	x
13:	x	x	x	x	8	8

0	0

C6 (Ukulele)

1:	0	0	0	0
2:	2	0	0	0
3:	2	0	0	3
4:	2	4	0	3
5:	2	x	0	3
6:	2	4	3	3
7:	2	4	5	3
8:	0	4	5	3
9:	5	4	5	3
10:	x	4	5	3
11:	5	7	5	7
12:	5	x	5	7
13:	0	9	8	7
14:	9	9	8	7
15:	x	9	8	7
16:	9	9	8	10
17:	9	12	12	12
18:	2	0	0	x
19:	5	4	5	x
20:	9	9	8	x

C7

1:	x	3	2	3	1	0
2:	x	3	5	3	5	3
3:	x	3	5	5	5	6
4:	x	3	5	3	5	6
5:	8	7	5	5	5	6
6:	8	10	8	9	8	8
7:	8	10	8	9	11	8
8:	x	x	10	9	11	8
9:	x	x	10	9	11	12
10:	x	x	10	12	11	12
11:	x	3	2	3	1	x
12:	x	3	5	3	5	x
13:	8	10	8	9	8	x
14:	8	10	8	9	11	x
15:	8	7	8	9	x	x
16:	8	10	8	9	x	x
17:	x	3	x	3	1	0
18:	x	3	x	5	5	6
19:	8	x	5	5	5	6
20:	8	x	10	9	11	x

			1
	2		
3	4		

C7 (Ukulele)

1:	5	4	6	3
2:	5	4	6	7
3:	5	7	6	7

			1
	2		
3			

		4	

C7 (Ukulele)

1:	0	0	0	1
2:	3	0	0	1
3:	3	0	0	3
4:	0	4	6	3
5:	3	4	0	3
6:	3	x	0	3
7:	3	4	3	3
8:	3	4	6	3
9:	5	4	6	3
10:	x	4	6	3
11:	5	4	6	7
12:	5	7	6	7
13:	5	x	6	7
14:	0	10	8	7
15:	9	10	8	7
16:	x	10	8	7
17:	9	10	8	10
18:	3	0	0	x
19:	5	4	6	x
20:	9	10	8	x

			1

Cadd9

1:	x	3	2	0	3	0
2:	x	3	2	0	3	3
3:	x	x	10	9	8	10
4:	x	3	2	0	3	x
5:	8	7	5	7	5	x
6:	8	7	5	7	x	x
7:	8	7	10	7	x	x
8:	x	3	x	0	3	0
9:	8	x	5	7	5	x

	1			
2			3	

Cadd9

x 3 0 0 1 0

Cdim

1:	x	x	10	8	7	8
2:	x	3	4	5	4	x
3:	8	9	10	8	x	x
4:	x	3	x	5	4	2

			1	
		2		3

	4			

Cm

1:	x	3	5	5	4	3
2:	8	10	10	8	8	8
3:	8	10	10	8	8	11
4:	x	x	10	8	8	8
5:	x	x	10	8	8	11
6:	x	x	10	12	13	11
7:	x	3	1	0	1	x
8:	x	3	1	0	4	x
9:	x	3	5	5	4	x
10:	8	10	10	8	8	x
11:	8	6	5	5	x	x
12:	8	10	10	8	x	x
13:	x	3	x	0	4	3
14:	x	3	x	5	4	3

0				0
			2	
	3	4		

Cm

x3101x

Cmaj7

1:	x	3	2	0	0	0
2:	x	3	2	0	0	3
3:	x	3	2	4	0	0
4:	x	3	2	4	0	3
5:	x	3	2	4	1	0
6:	x	3	5	4	5	3
7:	8	7	5	5	5	7
8:	x	x	10	9	8	7
9:	8	10	9	9	8	8
10:	x	x	10	9	12	12
11:	x	x	10	12	12	12
12:	x	3	2	0	0	x
13:	x	3	2	4	0	x
14:	x	3	2	4	1	x
15:	x	3	2	4	5	x
16:	x	3	5	4	5	x
17:	8	10	9	9	8	x
18:	8	7	9	9	x	x
19:	8	10	9	9	x	x
20:	x	3	x	4	1	0
21:	x	3	x	0	0	0
22:	x	3	x	4	0	0
23:	x	3	x	4	5	3
24:	8	x	5	5	5	7
25:	8	x	9	9	8	x

1				
2				

Cmaj7 (Ukulele)

1:	0	0	0	2
2:	4	0	0	2

3: 5 4 3 2
4: 4 0 0 3
5: 4 4 0 3
6: 4 x 0 3
7: 4 4 3 3
8: 5 4 7 7
9: 5 7 7 7
10: 5 x 7 7
11: 9 11 8 10
12: 4 0 0 x
13: 5 4 7 x
14: 9 11 8 x

			1

Cmaj9

1: x 3 2 4 3 0
2: x 3 5 4 3 3
3: 8 7 9 7 8 7
4: x x 10 12 12 10
5: x 3 2 4 3 x
6: x 3 5 4 3 x
7: 8 7 9 7 8 x
8: 8 7 9 7 x x
9: 8 10 9 7 x x
10: x 3 x 4 3 0
11: 8 x 5 7 5 7
12: 8 x 9 7 8 7
13: 8 x 9 7 8 x

	1			
2			3	
		4		

Csus2

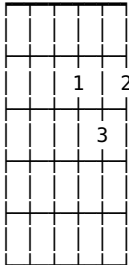
1: x 3 0 0 1 3
2: x 3 5 5 3 3
3: x x 10 7 8 8
4: x x 10 12 13 10
5: x 3 0 0 1 x
6: x 3 0 0 3 x
7: x 3 5 5 3 x
8: 8 5 5 5 x x
9: 8 5 5 7 x x

				1
	3			4

Csus2

x 3 0 0 1 3

1: x x 0 2 3 2
2: x 5 4 2 3 2
3: x x 0 7 7 5
4: x 5 7 7 7 5
5: x x 0 11 10 10
6: 10 12 12 11 10 10
7: x x 12 11 10 10
8: x 5 4 2 3 x
9: x 5 7 7 7 x
10: 10 9 7 7 7 x
11: 10 12 12 11 10 x
12: 10 9 7 7 x x
13: 10 12 12 11 x x
14: x 5 x 2 3 2
15: 10 x 7 7 7 x
16: 10 x 12 11 10 x



D

xx0232

D

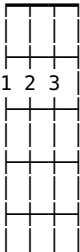
x x 0 2 3 2

D

1: X X 0 2 3 2
2: X 5 4 2 3 2
3: X 5 4 2 3 X
4: X 5 7 7 7 5
5: 10 9 7 7 7 10
6: 10 9 7 7 7 X
7: 10 12 12 11 10 10
8: X X 12 11 10 10
9: X X 12 14 15 14
10: X 17 16 14 15 14
11: X 17 16 14 15 X
12: X 17 19 19 19 17
13: 22 21 19 19 19 22
14: 22 21 19 19 19 X
15: 22 24 24 23 22 22
16: X X 24 23 22 22

D (Ukulele)

1: 2 2 2 0
2: 2 2 2 5
3: 2 x 2 5
4: 7 6 5 5
5: x 6 5 5
6: 7 9 10 9
7: 11 9 10 9
8: 11 9 10 12
9: x 9 10 9
10: 11 x 10 12
11: 2 2 2 x
12: 7 6 5 x
13: 11 9 10 x



--	--	--	--

D#

1:	x	x	1	3	4	3
2:	x	6	5	3	4	3
3:	x	6	8	8	8	6
4:	11	13	13	12	11	11
5:	x	x	13	12	11	11
6:	x	6	5	3	4	x
7:	x	6	8	8	8	x
8:	11	10	8	8	8	x
9:	11	13	13	12	11	x
10:	11	10	8	8	x	x
11:	11	13	13	12	x	x
12:	x	6	x	3	4	3
13:	11	x	8	8	8	x
14:	11	x	13	12	11	x

	1		
	2		3
		4	

D#

x43121

D/A

1:	x	0	0	2	3	2
2:	x	0	4	2	3	2
3:	x	0	4	2	3	5
4:	x	0	7	7	7	5
5:	5	5	7	7	7	5
6:	x	x	7	7	7	5
7:	x	0	7	7	7	10
8:	x	x	7	7	7	10
9:	x	0	12	11	10	10
10:	x	12	12	11	10	10
11:	x	0	4	2	3	x
12:	x	0	4	7	7	x
13:	5	5	7	7	7	x
14:	x	0	7	7	7	x
15:	x	0	12	11	10	x
16:	x	12	12	11	10	x
17:	x	0	x	2	3	2
18:	5	x	4	2	3	2
19:	x	12	x	11	10	10
20:	5	x	4	2	3	x
21:	5	x	4	7	7	x
22:	5	x	7	7	7	x

	0		0
		2	

D/C

1:	x	3	0	2	3	2
2:	x	3	4	2	3	2
3:	8	9	7	7	7	10
4:	8	9	7	7	10	10
5:	x	x	10	11	10	10
6:	x	3	4	2	3	x
7:	8	5	7	7	7	x
8:	8	9	7	7	7	x

9: 8 9 7 7 10 x
10: 8 9 7 7 x x
11: x 3 x 2 3 2
12: 8 x 7 7 7 10
13: 8 x 7 7 7 x

		0		0
2			3	

D/F#

1: 2 5 4 2 3 2
2: x x 4 2 3 2
3: 2 x x 2 3 2
4: x x 4 2 3 5
5: x 9 7 7 7 10
6: x 9 7 7 10 10
7: 2 0 0 2 3 x
8: 2 0 4 2 3 x
9: 2 5 4 2 3 x
10: x 9 7 7 7 x
11: x 9 7 7 10 x
12: x 9 12 11 10 x
13: 2 0 0 2 x x
14: 2 5 4 2 x x
15: x 9 x 7 10 10
16: x 9 x 11 10 10
17: 2 x 0 2 3 x
18: 2 x 4 2 3 x

0		0		0
			2	
	3			
4				

D5

1: x x 0 2 x x
2: x 5 7 x x x
3: 10 12 x x x x
4: x x 0 2 3 x
5: x 5 7 7 x x
6: x x 0 7 10 x
7: 10 12 12 x x x
8: x x 0 2 3 5
9: x x 0 7 10 10
10: x x x x 3 5
11: x x x 7 10 x
12: x x x 7 10 10

	1			

D5/A

1: x 0 0 x x x
2: 5 5 x x x x

3: x 0 0 2 x x
4: 5 5 7 x x x
5: x 0 7 7 x x
6: x 0 0 2 3 x
7: 5 5 7 7 x x
8: x 0 7 7 10 x
9: x 0 7 7 10 10
10: x x x 2 3 x
11: x x 7 7 x x
12: x x x 2 3 5
13: x x 7 7 10 x
14: x x 7 7 10 10
15: x x x x 10 10

D6/9

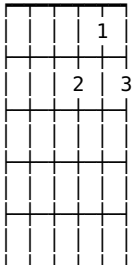
1: x x 0 2 0 0
2: x 5 7 7 5 7
3: 10 9 7 9 7 7
4: 10 9 9 9 12 12
5: 10 9 9 11 12 12
6: x 5 4 4 5 x
7: 10 9 9 9 10 x
8: 10 9 9 9 12 x
9: 10 9 9 9 x x
10: 10 12 9 9 x x
11: 10 x 7 9 7 7
12: 10 x 9 9 7 7
13: 10 x 9 11 12 12
14: 10 x 9 9 7 x
15: 10 x 9 9 10 x
16: 10 x 9 9 12 x

	1			

D7

1: x x 0 2 1 2
2: x x 0 5 3 2
3: x x 0 5 7 5
4: x x 0 5 7 8
5: x 5 7 5 7 5
6: x 5 7 7 7 8
7: x 5 7 5 7 8
8: x x 0 7 7 8
9: 10 9 7 7 7 8
10: x x 0 11 10 8
11: x x 0 11 13 10
12: 10 12 10 11 10 10
13: 10 12 10 11 13 10
14: x x 12 11 13 10
15: x x 0 11 13 14
16: x x 12 11 13 14
17: x 5 4 5 3 x
18: x 5 7 5 7 x
19: 10 12 10 11 10 x
20: 10 12 10 11 13 x
21: 10 9 10 11 x x
22: 10 12 10 11 x x
23: x 5 x 7 7 8
24: 10 x 7 7 7 8

25: 10 x 12 11 13 x

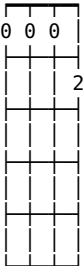


D7

xx0212

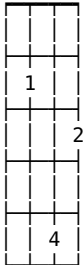
D7 (Ukulele)

- 1: 2 2 2 3
- 2: 5 2 2 3
- 3: 5 6 5 5
- 4: 5 6 8 5
- 5: 7 6 8 5
- 6: x 6 8 5
- 7: 7 6 8 9
- 8: 7 9 8 9
- 9: 7 x 8 9
- 10: 11 12 10 9
- 11: x 12 10 9
- 12: 11 12 10 12
- 13: 5 2 2 x
- 14: 7 6 8 x
- 15: 11 12 10 x



D7sus (Ukulele)

- 1: 0 2 5 3
- 2: 2 2 3 3
- 3: 5 7 5 5
- 4: 7 9 8 10
- 5: 0 12 10 12
- 6: 12 12 10 12



D9

- 1: x x 0 2 1 0
- 2: x 5 4 5 5 5
- 3: x 5 7 5 5 5
- 4: x 5 7 5 5 8
- 5: x 5 7 7 5 8
- 6: 10 12 10 11 10 12
- 7: x x 12 11 13 12
- 8: x 5 4 5 5 x
- 9: x 5 7 5 5 x
- 10: 10 9 10 9 x x
- 11: 10 x 7 9 7 8

12: 10 x 10 9 10 x

			1
		2	

DM7

1: x x 0 2 2 2
2: x 5 4 2 2 2
3: x x 0 6 7 5
4: x 5 7 6 7 5
5: x x 0 6 7 9
6: x x 0 7 7 9
7: 10 9 7 7 7 9
8: x x 0 11 10 9
9: x x 12 11 10 9
10: 10 12 11 11 10 10
11: x x 0 11 14 14
12: x x 12 11 14 14
13: x 5 4 2 2 x
14: x 5 4 6 3 x
15: x 5 4 6 7 x
16: x 5 7 6 7 x
17: 10 12 11 11 10 x
18: 10 9 11 11 x x
19: 10 12 11 11 x x
20: x 5 x 2 2 2
21: x 5 x 6 7 5
22: 10 x 7 7 7 9
23: 10 x 11 11 10 x

		0 0 0	

Db

1: x 4 3 1 2 1
2: x 4 6 6 6 4
3: 9 11 11 10 9 9
4: x x 11 10 9 9
5: x x 11 13 14 13
6: x 4 3 1 2 x
7: x 4 6 6 6 x
8: 9 8 6 6 6 x
9: 9 11 11 10 9 x
10: 9 8 6 6 x x
11: 9 11 11 10 x x
12: x 4 x 1 2 1
13: 9 x 6 6 6 x
14: 9 x 11 10 9 x

		0	0
		2	
	3		
4			

Dm

1: x x 0 2 3 1
2: x x 0 7 6 5
3: x 5 7 7 6 5
4: x x 0 10 10 10
5: x x 0 10 10 13
6: 10 12 12 10 10 10
7: 10 12 12 10 10 13
8: x x 12 10 10 10
9: x x 12 10 10 13
10: x 5 7 7 6 x
11: 10 12 12 10 10 x
12: 10 8 7 7 x x
13: 10 12 12 10 x x
14: x 5 x 7 6 5

					1
		2			
			3		

Dm

xx0231

Dm

x x 0 2 3 1

Dm (Ukulele)

1: 2 2 1 0
2: 2 5 5 5
3: 7 5 5 5
4: 7 5 5 8
5: x 5 5 5
6: 7 x 5 8
7: 7 9 10 8
8: 10 9 10 8
9: x 9 10 8
10: 10 x 10 12
11: 2 2 1 x
12: 7 5 5 x
13: 10 9 10 x

		1
2	3	

Dm/C

1: x 3 0 2 3 1
2: x x 10 10 10 10
3: x 3 3 2 3 x
4: 8 8 7 7 x x
5: x 3 x 2 3 1
6: 8 x 7 10 10 10
7: 8 x 7 7 6 x

				1
		2		
3			4	

--	--	--	--	--	--

Dm/F

1:	x	x	3	2	3	1
2:	x	8	7	7	10	10
3:	x	8	7	10	10	10
4:	13	12	12	10	10	10
5:	1	0	0	2	3	x
6:	1	0	3	2	3	x
7:	x	8	7	7	6	x
8:	x	8	7	7	10	x
9:	13	12	12	10	10	x
10:	1	0	0	2	x	x
11:	13	12	12	10	x	x
12:	x	8	x	7	6	5
13:	x	8	x	7	10	10
14:	x	8	x	10	10	10
15:	13	x	12	10	10	10
16:	1	x	0	2	3	x
17:	1	x	3	2	3	x
18:	13	x	12	10	10	x

				1
		2		
	3		4	

Dm6

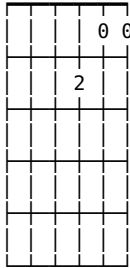
1:	x	x	0	2	0	1
2:	x	x	0	4	0	1
3:	x	x	0	4	3	1
4:	x	5	3	4	3	5
5:	x	x	0	4	6	5
6:	x	x	0	4	6	7
7:	x	x	0	7	6	7
8:	x	x	0	10	12	10
9:	x	x	0	10	12	13
10:	10	14	12	10	10	10
11:	10	12	12	10	12	10
12:	x	x	12	10	12	10
13:	x	x	12	10	12	13
14:	x	5	3	4	3	x
15:	x	5	3	4	6	x
16:	x	5	7	4	6	x
17:	10	12	12	10	12	x
18:	10	8	9	7	x	x
19:	10	8	9	10	x	x
20:	x	5	x	4	6	5
21:	x	5	x	4	6	7
22:	x	5	x	7	6	7

				1
		2		

Dm7

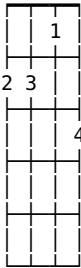
1:	x	x	0	2	1	1
2:	x	x	0	5	6	5
3:	x	x	0	5	6	8
4:	x	5	7	5	6	5
5:	x	5	7	5	6	8
6:	x	x	0	7	6	8
7:	x	x	0	10	10	8

8: x x x 0 10 13 10
9: x x x 0 10 13 13
10: 10 12 10 10 10 10
11: 10 12 10 10 10 13
12: 10 12 10 10 13 10
13: 10 12 10 10 13 13
14: 10 12 12 10 13 10
15: 10 12 12 10 13 13
16: x x 12 10 13 10
17: x x 12 10 13 13
18: x 5 3 5 3 x
19: x 5 3 5 6 x
20: x 5 7 5 6 x
21: 10 12 10 10 10 x
22: 10 12 10 10 13 x
23: 10 12 12 10 13 x
24: 10 12 10 10 x x
25: x 5 x 7 6 8



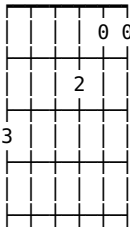
Dm7 (Ukulele)

1: 2 2 1 3
2: 5 5 5 5
3: 5 5 8 5
4: 7 5 8 5
5: 7 5 8 8
6: x 5 8 5
7: 7 9 8 8
8: 7 x 8 8
9: 10 12 10 12
10: 7 5 8 x
11: 10 12 10 x



Dm7/G

1: 3 0 0 2 1 1
2: 3 3 0 2 1 1
3: 3 3 3 5 3 5
4: x x 5 7 6 8
5: x 10 10 10 10 10
6: x 10 10 10 13 10
7: x 10 12 10 13 10
8: x 10 12 10 13 13
9: 3 3 3 5 3 x
10: 3 5 3 5 3 x
11: 3 5 3 5 6 x
12: x 10 12 10 13 x
13: 3 5 3 5 x x
14: 3 x 0 2 1 1



--	--	--	--	--	--

Dmaj7

1:	x	x	0	2	2	2
2:	x	5	4	2	2	2
3:	x	x	0	6	7	5
4:	x	5	7	6	7	5
5:	x	x	0	6	7	9
6:	x	x	0	7	7	9
7:	10	9	7	7	7	9
8:	x	x	0	11	10	9
9:	x	x	12	11	10	9
10:	10	12	11	11	10	10
11:	x	x	0	11	14	14
12:	x	x	12	11	14	14
13:	x	5	4	2	2	x
14:	x	5	4	6	3	x
15:	x	5	4	6	7	x
16:	x	5	7	6	7	x
17:	10	12	11	11	10	x
18:	10	9	11	11	x	x
19:	10	12	11	11	x	x
20:	x	5	x	2	2	2
21:	x	5	x	6	7	5
22:	10	x	7	7	7	9
23:	10	x	11	11	10	x

		0	0	0

Dmaj9

1:	x	x	0	2	2	0
2:	x	5	7	6	5	5
3:	10	9	11	9	10	9
4:	x	5	4	6	5	x
5:	x	5	7	6	5	x
6:	10	9	11	9	10	x
7:	10	9	11	9	x	x
8:	10	12	11	9	x	x
9:	10	x	7	9	7	9
10:	10	x	11	9	10	9
11:	10	x	11	9	10	x

		1	2

Dsus2

1:	x	x	0	2	3	0
2:	x	x	0	2	5	5
3:	x	x	0	7	5	5
4:	x	5	7	7	5	5
5:	x	x	0	9	10	10
6:	x	x	0	9	10	12
7:	x	x	12	9	10	10
8:	x	5	2	2	3	x
9:	x	5	7	7	5	x
10:	10	7	7	7	x	x
11:	10	7	7	9	x	x

--	--	--	--	--

		1			
			2		

Dsus2

xx0230

Dsus2

```

1:  X  X  0  2  3  0
2:  X  X  0  2  5  2
3:  X  5  7  7  5  5
4:  X  5  7  9  7  5
5: 10  X  7  9  7  X
6: 10 12 14 11 10 10
7:  X 17 19 19 17 17
8:  X 17 19 21 19 17
9: 22  X 19 21 19  X

```

Dsus4

```

1:  x  x  0  2  3  3
2:  x  x  0  7  8  5
3:  x  5  5  7  8  5
4:  x  5  7  7  8  5
5:  x  x  0 12 10 10
6: 10 10 12 12 10 10
7: 10 12 12 12 10 10
8:  x  x 12 12 10 10
9:  x  5  7  7  8  x
10: 10 10 12 12 10  x
11: 10 12 12 12 10  x
12: 10 12 12 12  x  x
13:  x  5  x  2  3  3
14: 10  x  7  7  8  x

```

		1			
			0 0		

Dsus4/F#

```

1:  2  0  0  0  3  3
2:  2  0  0  2  3  3
3:  x  x  4  2  3  3
4:  x  9  7  7  8 10
5:  2  0  0  0  3  x
6:  x  9  7  7  8  x
7:  2  0  0  0  x  x
8:  2  x  0  2  3  3

```

1					
			0 0		

E

1: 0 2 2 1 0 0
2: x x 2 1 0 0
3: 0 2 2 4 5 4
4: x x 2 1 0 4
5: x x 2 4 0 4
6: x x 2 4 5 4
7: 0 7 6 4 5 4
8: x 7 6 4 5 4
9: 0 7 9 9 9 7
10: x 7 9 9 9 7
11: 0 11 9 9 9 12
12: 0 11 9 9 12 12
13: 0 2 2 1 0 x
14: 0 7 6 4 5 x
15: x 7 6 4 5 x
16: 0 7 9 9 9 x
17: x 7 9 9 9 x
18: 0 11 9 9 9 x
19: 0 11 9 9 12 x
20: 12 11 9 9 9 x
21: 0 11 14 13 12 x
22: 0 2 2 1 x x
23: 0 7 6 4 x x
24: 0 11 9 9 x x
25: 12 11 9 9 x x
26: x 7 x 4 5 4
27: 0 x 2 1 0 x
28: 12 x 9 9 9 x

		1	
2	3		

E

0 2 2 1 0 0

E/G#

1: 4 7 6 4 5 4
2: x x 6 4 5 4
3: 4 x x 4 5 4
4: x x 6 4 5 7
5: x 11 9 9 9 12
6: x 11 9 9 12 12
7: 4 2 2 4 5 x
8: 4 7 6 4 5 x
9: x 11 9 9 9 x
10: x 11 9 9 12 x
11: x 11 14 13 12 x
12: 4 2 2 4 x x
13: 4 7 6 4 x x
14: 4 x 2 1 0 0
15: 4 x 2 4 0 0
16: x 11 x 9 12 12
17: x 11 x 13 12 12
18: 4 x 2 1 0 x
19: 4 x 2 4 0 x
20: 4 x 2 4 5 x
21: 4 x 6 4 5 x

0		0	0
		2	
3			
4			

E4

1: 0 0 2 2 0 0
2: 0 0 2 4 0 0
3: 0 2 2 2 0 0
4: x x 2 2 0 0
5: 0 2 2 2 5 5
6: 0 2 2 4 5 5
7: x x 2 4 5 5
8: 0 7 7 9 10 7
9: 0 7 9 9 10 7
10: x 7 7 9 10 7
11: x 7 9 9 10 7
12: 0 0 2 2 0 x
13: 0 0 2 4 0 x
14: 0 2 2 2 0 x
15: 0 2 2 2 5 x
16: 0 7 9 9 10 x
17: x 7 9 9 10 x
18: 0 12 9 9 10 x
19: 0 0 2 4 x x
20: 0 2 2 2 x x
21: 0 12 9 9 x x
22: x 7 x 4 5 5
23: 0 x 2 2 0 x
24: 12 x 9 9 10 x

	1	2		

E5

1: 0 2 x x x x
2: 0 2 2 x x x
3: 0 7 9 x x x
4: 0 2 2 4 x x
5: 0 7 9 9 x x
6: 0 2 2 4 0 x
7: 0 2 2 4 5 x
8: 0 2 2 4 0 0
9: x x 2 4 x x
10: x 7 9 x x x
11: x x 2 4 0 x
12: x x 2 4 5 x
13: x 7 9 9 x x
14: x x 2 4 0 0
15: x x x x 5 7
16: x x x 9 12 x
17: x x x 9 12 12

1				

E6/9

1: 0 4 4 4 0 2
2: 0 2 2 4 2 2
3: 0 2 4 4 2 2
4: 0 4 2 4 2 2
5: 0 2 4 4 2 4
6: 0 4 4 4 2 2
7: x x 2 4 2 2
8: 0 4 4 4 0 0
9: 0 4 4 4 0 4
10: x 7 9 9 7 9
11: 12 11 9 11 9 9
12: 12 11 11 11 14 14

13: 12 11 11 13 14 14
14: 0 2 4 4 2 x
15: 0 4 4 4 2 x
16: 0 4 4 4 0 x
17: x 7 6 6 7 x
18: 12 11 11 11 12 x
19: 12 11 11 11 14 x
20: 0 4 4 4 x x
21: 12 11 11 11 x x
22: 12 14 11 11 x x
23: 12 x 9 11 9 9
24: 12 x 11 11 9 9
25: 12 x 11 13 14 14
26: 0 x 4 1 2 x
27: 0 x 4 4 2 x
28: 12 x 11 11 9 x
29: 12 x 11 11 12 x
30: 12 x 11 11 14 x

				1
2	3	4		

E7

1: 0 2 0 1 0 0
2: 0 2 0 1 0 4
3: 0 2 0 1 3 0
4: 0 2 0 4 0 4
5: 0 2 0 1 3 4
6: 0 2 0 4 3 4
7: 0 2 2 1 3 0
8: 0 2 2 4 3 4
9: x x 2 1 3 0
10: x x 2 1 3 4
11: x x 2 4 3 4
12: 0 5 6 4 5 4
13: 0 5 6 7 5 7
14: 0 7 9 7 9 7
15: 0 7 9 9 9 10
16: 0 7 9 7 9 10
17: x 7 9 7 9 7
18: x 7 9 9 9 10
19: x 7 9 7 9 10
20: 0 11 9 9 9 10
21: 0 11 9 9 12 10
22: 0 11 12 9 9 10
23: 12 11 9 9 9 10
24: 0 2 0 1 0 x
25: 0 2 0 1 3 x
26: 0 2 2 1 3 x
27: 0 5 6 4 3 x
28: 0 5 6 4 5 x
29: 0 5 6 7 5 x
30: 0 7 6 7 5 x
31: x 7 6 7 5 x
32: 0 7 9 7 9 x
33: x 7 9 7 9 x
34: 0 11 12 9 9 x
35: 0 11 12 13 12 x
36: 0 2 0 1 x x
37: 0 5 6 4 x x
38: 0 5 6 7 x x
39: 0 7 6 7 x x
40: 0 11 12 9 x x
41: 0 11 12 13 x x
42: 12 11 12 13 x x
43: x 7 x 9 9 10
44: 12 x 9 9 9 10
45: 0 x 2 1 3 x

		1		
2				

E7 (Ukulele)

1:	1	2	0	2
2:	4	4	4	5
3:	7	4	4	5
4:	7	8	7	7
5:	7	8	10	7
6:	9	8	10	7
7:	x	8	10	7
8:	9	8	10	11
9:	9	11	10	11
10:	9	x	10	11
11:	13	14	12	11
12:	x	14	12	11
13:	1	2	0	x
14:	7	4	4	x
15:	9	8	10	x

1			
	2		3

E7/G#

1:	4	2	0	1	0	0
2:	4	2	0	4	0	0
3:	4	2	0	1	3	0
4:	4	2	0	4	3	0
5:	4	5	6	4	5	4
6:	x	x	6	7	5	4
7:	x	x	6	7	5	7
8:	x	11	9	9	9	10
9:	x	11	9	9	12	10
10:	x	11	12	9	9	10
11:	4	2	2	4	3	x
12:	4	5	6	4	5	x
13:	x	11	12	9	9	x
14:	4	5	2	4	x	x
15:	4	x	0	1	0	0
16:	4	x	0	1	3	0
17:	4	x	2	1	3	0
18:	4	x	2	4	3	0
19:	4	x	0	4	3	0
20:	4	x	0	4	0	0
21:	x	11	x	9	9	10
22:	x	11	x	9	12	10
23:	4	x	2	1	3	x
24:	4	x	2	4	3	x
25:	4	x	6	7	5	x

			1	
2				
4				

E9

E9

1:	0	2	4	1	0	0
2:	X	7	9	9	7	7
3:	X	7	9	11	9	7
4:	12	X	9	11	9	X
5:	12	14	16	13	12	12
6:	X	19	21	21	19	19
7:	X	19	21	23	21	19
8:	24	X	21	23	21	X

Eb

1:	x	x	1	3	4	3
2:	x	6	5	3	4	3
3:	x	6	8	8	8	6
4:	11	13	13	12	11	11
5:	x	x	13	12	11	11
6:	x	6	5	3	4	x
7:	x	6	8	8	8	x
8:	11	10	8	8	8	x
9:	11	13	13	12	11	x
10:	11	10	8	8	x	x
11:	11	13	13	12	x	x
12:	x	6	x	3	4	3
13:	11	x	8	8	8	x
14:	11	x	13	12	11	x

	1	
	2	3
		4

Eb

x43121

Eb (Ukulele)

1:	0	3	3	1
2:	3	3	3	1
3:	0	3	6	6
4:	3	3	3	6
5:	3	x	3	6
6:	0	7	6	6
7:	8	7	6	6
8:	x	7	6	6
9:	8	10	11	10
10:	0	10	11	10
11:	0	10	11	13
12:	12	10	11	10
13:	12	10	11	13
14:	x	10	11	10
15:	12	x	11	13
16:	0	3	6	x
17:	3	3	3	x
18:	8	7	6	x
19:	0	10	11	x
20:	12	10	11	x

		1
3	4	

Eb6/9

1: x x 1 3 1 1
2: x 6 8 8 6 8
3: 11 10 8 10 8 8
4: 11 10 10 10 13 13
5: 11 10 10 12 13 13
6: x 6 5 5 6 x
7: 11 10 10 10 11 x
8: 11 10 10 10 13 x
9: 11 10 10 10 x x
10: 11 13 10 10 x x
11: 11 x 8 10 8 8
12: 11 x 10 10 8 8
13: 11 x 10 12 13 13
14: 11 x 10 10 8 x
15: 11 x 10 10 11 x
16: 11 x 10 10 13 x

		0		0	0
			3		

Ebdim (Ukulele)

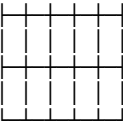
1: 2 3 2 0
2: 11 9 11 9
3: 11 9 11 12
4: 11 x 11 12

1		2	
		3	

Em

1: 0 2 2 0 0 0
2: 0 2 2 0 0 3
3: x x 2 0 0 0
4: 0 2 2 4 0 3
5: x x 2 0 0 3
6: 0 2 2 4 5 3
7: x x 2 4 0 3
8: x x 2 4 5 3
9: 0 7 9 9 8 7
10: x 7 9 9 8 7
11: 0 10 9 9 12 12
12: 0 10 9 12 12 12
13: 0 2 2 0 0 x
14: 0 7 9 9 8 x
15: x 7 9 9 8 x
16: 0 10 9 9 8 x
17: 0 10 9 9 12 x
18: 0 10 9 12 12 x
19: 0 2 2 0 x x
20: 0 2 5 4 x x
21: 0 7 5 4 x x
22: 0 10 9 9 x x
23: 0 10 9 12 x x
24: 12 10 9 9 x x
25: x 7 x 9 8 7
26: 0 x 2 0 0 x

	1	2		



Em

022000

Em

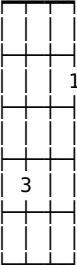
0 2 2 0 0 0

Em

1:	0	2	2	0	0	0
2:	X	X	2	0	0	0
3:	X	X	2	0	0	3
4:	X	X	2	4	5	3
5:	X	7	5	4	5	X
6:	X	7	5	0	0	X
7:	X	7	9	9	8	7
8:	12	10	9	9	X	X
9:	12	14	14	12	12	12
10:	X	X	14	16	17	15
11:	X	19	17	16	17	X
12:	X	19	21	21	20	19
13:	24	22	21	21	X	X
14:	12	10	9	9	P12	12

Em (Ukulele)

1:	0	4	0	2
2:	0	4	3	2
3:	4	4	3	2
4:	0	4	7	7
5:	4	7	7	7
6:	0	7	7	7
7:	9	7	7	7
8:	9	7	7	10
9:	x	7	7	7
10:	9	x	7	10
11:	9	11	12	10
12:	0	11	12	10
13:	12	11	12	10
14:	x	11	12	10
15:	0	11	12	14
16:	4	4	3	x
17:	0	4	7	x
18:	9	7	7	x
19:	0	11	12	x
20:	12	11	12	x



Em/Gb

1:	2	2	2	0	0	0
2:	2	2	2	0	0	3
3:	2	2	2	4	5	3
4:	x	x	4	4	5	3
5:	x	x	4	0	0	0
6:	x	9	9	12	12	12
7:	2	2	2	0	0	x
8:	x	9	9	9	8	x
9:	2	2	2	0	x	x
10:	2	x	2	0	0	0
11:	2	x	2	0	0	3
12:	2	x	2	4	0	3
13:	x	9	x	9	8	7

14: x 9 x 12 12 12
15: 2 x 2 0 0 x

1	2	3			

Em7

1: 0 2 0 0 0 0
2: 0 2 0 0 0 3
3: 0 2 0 0 3 0
4: 0 2 0 0 3 3
5: 0 2 0 4 0 3
6: 0 2 2 0 3 0
7: 0 2 2 0 3 3
8: 0 2 0 4 3 3
9: x x 2 0 3 0
10: 0 2 2 4 3 3
11: x x 2 0 3 3
12: x x 2 4 3 3
13: 0 5 5 4 3 3
14: 0 5 5 7 5 7
15: 0 5 5 7 8 7
16: 0 7 9 7 8 7
17: 0 7 9 7 8 10
18: 0 10 9 7 8 7
19: x 7 9 7 8 7
20: x 7 9 7 8 10
21: 0 10 12 12 12 12
22: 0 10 12 12 12 10
23: 0 2 0 0 0 x
24: 0 2 0 0 3 x
25: 0 2 2 0 3 x
26: 0 2 5 4 3 x
27: 0 5 5 4 3 x
28: 0 5 5 4 5 x
29: 0 5 5 7 5 x
30: 0 5 5 7 8 x
31: 0 7 5 7 5 x
32: 0 7 5 7 8 x
33: x 7 5 7 5 x
34: x 7 5 7 8 x
35: 0 7 9 7 8 x
36: 0 10 9 7 8 x
37: x 7 9 7 8 x
38: 0 10 12 12 12 x
39: 0 2 0 0 x x
40: 0 5 5 4 x x
41: 0 5 5 7 x x
42: 0 7 5 7 x x
43: 0 10 9 7 x x
44: 0 10 12 9 x x
45: 0 10 12 12 x x
46: x 7 x 9 8 10
47: 0 x 2 0 3 x

1					

Em7

0 2 2 0 3 0

Em9

1: 0 2 0 0 0 2
2: 0 2 0 0 3 2
3: 0 2 0 4 0 2
4: 0 2 4 0 3 0
5: 0 2 4 0 3 3
6: 0 2 2 0 3 2
7: 0 2 4 4 3 0
8: 0 2 2 4 3 2
9: 0 2 4 4 3 2
10: x x 2 0 3 2
11: x x 2 4 3 2
12: x 7 5 7 7 7
13: x 7 9 7 7 7
14: x 7 9 7 7 10
15: x 7 9 9 7 10
16: 0 2 4 0 3 x
17: 0 2 4 4 3 x
18: x 7 9 7 7 x
19: 12 10 12 11 x x
20: 0 x 4 0 3 x
21: 0 x 4 4 3 x
22: 12 x 12 11 12 x

1				2

Em9

0 2 2 0 3 2

Esus4

1: 0 0 2 2 0 0
2: 0 0 2 4 0 0
3: 0 2 2 2 0 0
4: x x 2 2 0 0
5: 0 2 2 2 5 5
6: 0 2 2 4 5 5
7: x x 2 4 5 5
8: 0 7 7 9 10 7
9: 0 7 9 9 10 7
10: x 7 7 9 10 7
11: x 7 9 9 10 7
12: 0 0 2 2 0 x
13: 0 0 2 4 0 x
14: 0 2 2 2 0 x
15: 0 2 2 2 5 x
16: 0 7 9 9 10 x
17: x 7 9 9 10 x
18: 0 12 9 9 10 x
19: 0 0 2 4 x x
20: 0 2 2 2 x x
21: 0 12 9 9 x x
22: x 7 x 4 5 5
23: 0 x 2 2 0 x
24: 12 x 9 9 10 x

1	2			

F

1: 1 3 3 2 1 1
2: x x 3 2 1 1

3: x x 3 5 6 5
4: x 8 7 5 6 5
5: x 8 10 10 10 8
6: 1 3 3 2 1 x
7: x 8 7 5 6 x
8: x 8 10 10 10 x
9: 13 12 10 10 10 x
10: 1 3 3 2 x x
11: 13 12 10 10 x x
12: x 8 x 5 6 5
13: 1 x 3 2 1 x
14: 13 x 10 10 10 x

0				0	0
			2		
	3	4			

F

133211

F

1 3 3 2 1 1

F (Ukulele)

1: 2 0 1 0
2: x 0 1 0
3: 2 0 1 3
4: 2 x 1 3
5: 5 5 5 3
6: x 0 5 8
7: 5 5 5 8
8: 5 x 5 8
9: 10 9 8 8
10: x 9 8 8
11: 10 12 13 12
12: 2 0 1 x
13: 5 5 5 x
14: 10 9 8 x

		1
2		

F#

1: 2 4 4 3 2 2
2: x x 4 3 2 2
3: x x 4 6 7 6
4: x 9 8 6 7 6
5: x 9 11 11 11 9
6: 2 4 4 3 2 x
7: x 9 8 6 7 x
8: x 9 11 11 11 x
9: 14 13 11 11 11 x
10: 2 4 4 3 x x
11: 14 13 11 11 x x
12: x 9 x 6 7 6
13: 2 x 4 3 2 x
14: 14 x 11 11 11 x

0				0	0

		2		
3	4			

F#5

1:	2	4	x	x	x	x
2:	2	4	4	x	x	x
3:	x	x	4	6	x	x
4:	x	9	11	x	x	x
5:	x	x	4	6	7	x
6:	x	9	11	11	x	x
7:	x	x	x	x	7	9
8:	x	x	x	11	14	x
9:	x	x	x	11	14	14

1				
3				

F#6/9

1:	2	1	1	1	4	4
2:	2	1	1	3	4	4
3:	x	x	4	6	4	4
4:	x	9	11	11	9	11
5:	14	13	11	13	11	11
6:	2	1	1	1	2	x
7:	2	1	1	1	4	x
8:	x	9	8	8	9	x
9:	2	1	1	1	x	x
10:	2	4	1	1	x	x
11:	2	x	1	3	4	4
12:	14	x	11	13	11	11
13:	14	x	13	13	11	11
14:	2	x	1	1	2	x
15:	2	x	1	1	4	x
16:	14	x	13	13	11	x

	0	0	0	
2				
			0	0

F#7

1:	x	x	4	3	2	0
2:	2	4	2	3	2	2
3:	2	4	2	3	5	2
4:	x	x	4	3	5	2
5:	x	x	4	3	5	6
6:	x	x	4	6	5	6
7:	x	9	11	9	11	9
8:	x	9	11	11	11	12
9:	x	9	11	9	11	12
10:	14	13	11	11	11	12
11:	2	4	2	3	2	x
12:	2	4	2	3	5	x
13:	x	9	8	9	7	x
14:	x	9	11	9	11	x
15:	2	1	2	3	x	x
16:	2	4	2	3	x	x

17: 2 x 2 3 2 0
18: x 9 x 11 11 12
19: 14 x 11 11 11 12
20: 2 x 4 3 5 x

			1	
		2		
3				

F#m

1: 2 4 4 2 2 2
2: 2 4 4 2 2 5
3: x x 4 2 2 2
4: x x 4 2 2 5
5: x x 4 6 7 5
6: x 9 11 11 10 9
7: 2 4 4 2 2 x
8: x 9 11 11 10 x
9: 2 4 4 2 x x
10: 14 12 11 11 x x
11: x 9 x 11 10 9

0		0	0	0
3	4			

F#m

2 4 4 2 2 2

F#m (Ukulele)

1: 2 1 2 0
2: x 1 2 0
3: 2 x 2 4
4: 6 6 5 4
5: 6 9 9 9
6: 11 9 9 9
7: 11 9 9 12
8: x 9 9 9
9: 11 x 9 12
10: 11 13 14 12
11: 2 1 2 x
12: 6 6 5 x
13: 11 9 9 x

	1	
2	3	

F#m6

1: 2 6 4 2 2 2
2: 2 4 4 2 4 2
3: x x 4 2 4 2
4: x x 4 2 4 5
5: x x 4 6 4 5

6: x 9 7 8 7 9
7: 2 4 4 2 4 x
8: x 9 7 8 7 x
9: x 9 7 8 10 x
10: x 9 11 8 10 x
11: 2 0 1 2 x x
12: 14 12 13 11 x x
13: x 9 x 8 10 9
14: x 9 x 8 10 11
15: x 9 x 11 10 11

0			0	0	0
	3				
1					

F#m7

1: 2 0 2 2 2 0
2: x x 4 2 2 0
3: 2 4 2 2 2 2
4: 2 4 2 2 2 5
5: 2 4 2 2 5 2
6: 2 4 2 2 5 5
7: 2 4 4 2 5 2
8: 2 4 4 2 5 5
9: x x 4 2 5 2
10: x x 4 2 5 5
11: x x 4 6 5 5
12: x 9 11 9 10 9
13: x 9 11 9 10 12
14: 2 4 2 2 2 x
15: 2 4 2 2 5 x
16: 2 4 4 2 5 x
17: x 9 7 9 7 x
18: x 9 7 9 10 x
19: x 9 11 9 10 x
20: 2 4 2 2 x x
21: 2 x 2 2 2 0
22: x 9 x 11 10 12

1	2	3	4	

F#m7b5

1: 2 0 2 2 1 0
2: x x 4 2 1 0
3: 2 3 2 2 5 2
4: 2 3 2 2 5 5
5: 2 3 2 5 5 5
6: 2 3 4 2 5 2
7: 2 3 4 2 5 5
8: 2 3 4 5 5 5
9: x x 4 5 5 5
10: x 9 7 9 7 8
11: 2 0 2 2 1 x
12: 2 3 2 2 5 x
13: 2 3 4 2 5 x
14: x 9 10 9 10 x
15: 2 3 2 2 x x
16: 2 x 2 2 1 0
17: 2 x 2 5 5 5
18: 2 x 4 5 5 5
19: x 9 x 9 10 8
20: 2 x 2 2 1 x

				1
2		3	4	

F/A

1:	x	0	3	2	1	1
2:	x	0	3	5	6	5
3:	x	0	7	5	6	5
4:	x	0	7	5	6	8
5:	5	8	7	5	6	5
6:	x	x	7	5	6	5
7:	5	x	x	5	6	5
8:	x	x	7	5	6	8
9:	x	0	10	10	10	8
10:	x	0	10	10	10	13
11:	x	0	10	10	13	13
12:	x	12	10	10	10	13
13:	x	12	10	10	13	13
14:	x	0	3	2	1	x
15:	x	0	3	5	6	x
16:	5	3	3	5	6	x
17:	x	0	7	5	6	x
18:	5	8	7	5	6	x
19:	x	0	10	10	10	x
20:	x	0	10	10	13	x
21:	x	12	10	10	10	x
22:	x	12	10	10	13	x
23:	5	3	3	5	x	x
24:	5	8	7	5	x	x
25:	x	0	x	2	1	1
26:	x	12	x	10	13	13
27:	5	x	3	5	6	x
28:	5	x	7	5	6	x

				0	0
			2		
		3			

F/C

1:	x	3	3	2	1	1
2:	x	3	3	5	6	5
3:	8	8	10	10	10	8
4:	x	x	10	10	10	8
5:	x	x	10	10	10	13
6:	x	3	3	2	1	x
7:	8	8	10	10	10	x
8:	x	3	x	2	1	1
9:	x	3	x	5	6	5
10:	8	x	7	5	6	5
11:	8	x	7	5	6	x
12:	8	x	7	10	10	x
13:	8	x	10	10	10	x

				0	0
			2		
		3	4		

F/E

1:	0	0	3	2	1	1
2:	0	3	3	2	1	1
3:	x	x	2	2	1	1
4:	0	3	3	5	6	5
5:	0	8	7	5	6	5
6:	x	7	7	5	6	5
7:	0	8	10	10	10	8
8:	0	12	10	10	10	13
9:	0	12	10	10	13	13
10:	12	12	10	10	10	13
11:	12	12	10	10	13	13
12:	0	0	3	2	1	x
13:	0	3	3	2	1	x
14:	0	8	7	5	6	x
15:	x	7	7	5	6	x
16:	x	7	10	10	10	x
17:	0	8	10	10	10	x
18:	0	12	10	10	10	x
19:	0	12	10	10	13	x
20:	12	12	10	10	10	x
21:	12	12	10	10	13	x
22:	0	3	3	2	x	x
23:	0	8	7	5	x	x
24:	0	12	10	10	x	x
25:	12	12	10	10	x	x
26:	x	7	x	5	6	5
27:	12	x	10	10	10	13
28:	0	x	3	2	1	x
29:	12	x	10	10	10	x

				0	0
		2			
	3				

F5

1:	1	3	x	x	x	x
2:	1	3	3	x	x	x
3:	x	x	3	5	x	x
4:	x	8	10	x	x	x
5:	x	x	3	5	6	x
6:	x	8	10	10	x	x
7:	x	x	x	x	6	8
8:	x	x	x	10	13	x
9:	x	x	x	10	13	13

1					
	3				

F6

1:	1	5	3	2	1	1
2:	x	x	3	2	3	1
3:	x	x	3	5	3	5
4:	x	8	7	7	10	10
5:	x	8	7	10	10	10
6:	x	8	10	10	10	10
7:	13	12	10	10	10	10
8:	13	12	12	10	10	10
9:	1	0	0	2	1	x
10:	1	0	0	2	3	x
11:	1	0	3	2	3	x
12:	1	3	0	2	3	x

13: x 8 7 7 6 x
14: x 8 7 7 10 x
15: 13 12 12 10 10 x
16: 1 0 0 2 x x
17: 1 3 0 2 x x
18: 13 12 12 10 x x
19: x 8 x 7 6 5
20: x 8 x 7 10 10
21: x 8 x 10 10 10
22: 13 x 10 10 10 10
23: 13 x 12 10 10 10
24: 1 x 0 2 1 x
25: 1 x 0 2 3 x
26: 1 x 3 2 3 x
27: 13 x 12 10 10 x

0				0	0
		2			
	3				
0					

F6/9

1: 1 0 0 0 1 3
2: 1 0 0 0 3 1
3: x x 3 5 3 3
4: x 8 10 10 8 10
5: 13 12 10 12 10 10
6: 1 0 0 0 1 x
7: 1 0 0 0 3 x
8: 1 0 3 0 3 x
9: 1 3 0 0 1 x
10: 1 3 0 0 3 x
11: x 8 7 7 8 x
12: 1 0 0 0 x x
13: 1 3 0 0 x x
14: 1 x 0 0 1 3
15: 13 x 10 12 10 10
16: 13 x 12 12 10 10
17: 1 x 0 0 1 x
18: 1 x 0 0 3 x
19: 1 x 3 0 3 x
20: 13 x 12 12 10 x

1				2	
				4	

F7

1: 1 3 1 2 1 1
2: 1 3 1 2 4 1
3: x x 3 2 4 1
4: x x 3 2 4 5
5: x x 3 5 4 5
6: x 8 10 8 10 8
7: x 8 10 10 10 11
8: x 8 10 8 10 11
9: 13 12 10 10 10 11
10: 1 0 3 2 4 x
11: 1 3 1 2 1 x
12: 1 3 1 2 4 x
13: x 8 7 8 6 x
14: x 8 10 8 10 x
15: 1 0 1 2 x x
16: 1 3 1 2 x x
17: x 8 x 10 10 11
18: 13 x 10 10 10 11

19: 1 x 3 2 4 x

0	0	0	0
		2	
3			

FM7

1: x x 3 2 1 0
2: 1 3 2 2 1 1
3: x x 3 2 5 5
4: x x 3 5 5 5
5: x 8 7 5 5 5
6: x 8 10 9 10 8
7: 13 12 10 10 10 12
8: 1 3 2 2 1 x
9: x 8 7 5 5 x
10: x 8 7 9 6 x
11: x 8 7 9 10 x
12: x 8 10 9 10 x
13: 1 0 2 2 x x
14: 1 3 2 2 x x
15: x 8 x 5 5 5
16: x 8 x 9 10 8
17: 13 x 10 10 10 12
18: 1 x 2 2 1 x

			1
		2	
	3		

FMaj7

x x 3 2 1 0

Fadd9 (Ukulele)

1: 0 0 1 0
2: 0 x 1 0
3: 0 5 5 3
4: 0 5 5 8
5: 0 7 5 8
6: 5 7 5 8
7: x 7 5 8
8: 0 9 8 8
9: 10 9 8 10
10: 2 5 3 x
11: 0 5 5 x

		1

Fm

1: 1 3 3 1 1 1
2: 1 3 3 1 1 4
3: x x 3 1 1 1

4: x x 3 1 1 4
5: x x 3 5 6 4
6: x 8 10 10 9 8
7: 1 3 3 1 1 x
8: x 8 10 10 9 x
9: 1 3 3 1 x x
10: 13 11 10 10 x x
11: x 8 x 10 9 8

0			0	0	0
	3	4			

Fm

1 3 3 1 1 1

Fmaj7

1: x x 3 2 1 0
2: 1 3 2 2 1 1
3: x x 3 2 5 5
4: x x 3 5 5 5
5: x 8 7 5 5 5
6: x 8 10 9 10 8
7: 13 12 10 10 10 12
8: 1 3 2 2 1 x
9: x 8 7 5 5 x
10: x 8 7 9 6 x
11: x 8 7 9 10 x
12: x 8 10 9 10 x
13: 1 0 2 2 x x
14: 1 3 2 2 x x
15: x 8 x 5 5 5
16: x 8 x 9 10 8
17: 13 x 10 10 10 12
18: 1 x 2 2 1 x

			1
		2	
	3		

Fmaj7 (Ukulele)

1: 2 4 1 0
2: x 4 1 0
3: 2 4 1 3
4: 5 5 5 7
5: 10 9 8 7
6: 9 9 8 8
7: 10 9 12 12
8: 10 12 12 12
9: 10 x 12 12
10: 2 4 1 x
11: 10 9 12 x

	1
2	
4	

--	--	--	--

Fsus2

1:	x	x	3	0	1	1
2:	x	x	3	0	1	3
3:	x	x	3	5	6	3
4:	x	8	10	10	8	8
5:	x	8	5	5	6	x
6:	x	8	10	10	8	x
7:	1	3	3	0	x	x
8:	13	10	10	10	x	x
9:	13	10	10	12	x	x
10:	1	x	3	0	1	x

				0	0
	3				

G

1:	3	2	0	0	0	3
2:	3	2	0	0	3	3
3:	3	2	0	4	0	3
4:	3	5	5	4	3	3
5:	x	x	5	4	3	3
6:	x	x	5	7	8	7
7:	x	10	9	7	8	7
8:	x	10	12	12	12	10
9:	3	2	0	0	0	x
10:	3	2	0	0	3	x
11:	3	2	0	4	0	x
12:	3	2	0	4	3	x
13:	3	5	5	4	3	x
14:	x	10	9	7	8	x
15:	x	10	12	12	12	x
16:	3	2	0	0	x	x
17:	3	2	0	4	x	x
18:	3	5	5	4	x	x
19:	3	x	0	0	0	3
20:	3	x	0	4	0	3
21:	x	10	x	7	8	7
22:	3	x	0	0	0	x
23:	3	x	0	4	0	x
24:	3	x	0	4	3	x
25:	3	x	5	4	3	x

1					
2					3

G

320003

G

3 2 0 0 3 3

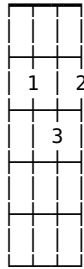
G

1:	3	2	0	0	3	3
2:	3	2	0	0	0	3
3:	3	2	0	0	0	X
4:	3	5	5	4	3	3

5: X X 5 4 3 3
6: X X 5 7 0 7
7: X X 5 7 8 7
8: X 10 9 7 8 7
9: X 10 9 7 8 X
10: X 10 12 12 12 10
11: 15 14 12 12 12 15
12: 15 14 12 12 12 X
13: 15 17 17 16 15 15
14: X X 17 16 15 15
15: X X 17 19 20 19
16: X 22 21 19 20 19
17: X 22 21 19 20 X

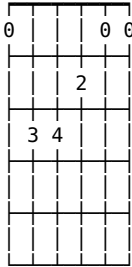
G (Ukulele)

1: 0 2 3 2
2: 4 2 3 2
3: 4 2 3 5
4: x 2 3 2
5: 4 x 3 5
6: 0 7 7 5
7: 7 7 7 5
8: 7 7 7 10
9: 7 x 7 10
10: 0 11 10 10
11: 12 11 10 10
12: x 11 10 10
13: 4 2 3 x
14: 7 7 7 x
15: 0 11 10 x
16: 12 11 10 x



G#

1: 4 6 6 5 4 4
2: x x 6 5 4 4
3: x x 6 8 9 8
4: x 11 10 8 9 8
5: x 11 13 13 13 11
6: 4 3 1 1 1 x
7: 4 6 6 5 4 x
8: x 11 10 8 9 x
9: x 11 13 13 13 x
10: 4 3 1 1 x x
11: 4 6 6 5 x x
12: x 11 x 8 9 8
13: 4 x 1 1 1 x
14: 4 x 6 5 4 x



G/A

1: x 0 0 0 0 3
2: x 0 0 4 0 3
3: x 0 0 4 3 3
4: x 0 5 4 3 3
5: x 0 5 7 8 7
6: 5 5 5 7 8 7

7: x 0 9 7 8 7
8: x 0 9 7 8 10
9: x x 7 7 8 7
10: x 0 12 12 12 10
11: x 0 0 0 0 x
12: x 0 5 4 3 x
13: x 0 9 7 8 x
14: 5 5 5 4 x x
15: x 0 x 4 3 3
16: 5 x 5 4 3 3
17: x 12 x 12 12 10
18: 5 x 5 4 3 x

				1

G/B

1: x 2 0 0 0 3
2: x 2 0 0 3 3
3: x 2 0 4 0 3
4: x 2 0 4 3 3
5: 7 10 9 7 8 7
6: x x 9 7 8 7
7: 7 x x 7 8 7
8: x x 9 7 8 10
9: x 2 0 0 0 x
10: x 2 0 0 3 x
11: x 2 5 4 3 x
12: 7 5 5 7 8 x
13: 7 10 9 7 8 x
14: 7 5 5 7 x x
15: 7 10 9 7 x x
16: x 2 x 0 3 3
17: x 2 x 4 3 3
18: 7 x 5 7 8 x
19: 7 x 9 7 8 x

1				
				2

G/B

143121

G/D

1: x x 0 0 0 3
2: x x 0 4 0 3
3: x x 0 4 3 3
4: x 5 5 4 3 3
5: x 5 5 7 8 7
6: x x 0 7 8 7
7: x x 0 12 12 10
8: 10 10 12 12 12 10
9: x x 12 12 12 10
10: x 5 5 4 3 x
11: 10 10 12 12 12 x
12: x 5 x 4 3 3
13: x 5 x 7 8 7
14: 10 x 9 7 8 7
15: 10 x 9 7 8 x
16: 10 x 9 12 12 x
17: 10 x 12 12 12 x

					1

G/F#

1:	2	2	0	0	0	3
2:	2	2	0	0	3	3
3:	2	2	0	4	0	3
4:	x	x	4	4	3	3
5:	x	9	9	7	8	7
6:	2	2	0	0	0	x
7:	2	2	0	0	3	x
8:	2	2	5	4	3	x
9:	x	9	9	7	8	x
10:	x	9	12	12	12	x
11:	2	2	0	0	x	x
12:	2	x	0	0	0	3
13:	2	x	0	4	0	3
14:	x	9	x	7	8	7
15:	2	x	0	0	0	x
16:	2	x	5	4	3	x

1	2				
					3

G5

1:	3	5	x	x	x	x
2:	3	5	5	x	x	x
3:	x	x	x	0	3	x
4:	x	x	5	7	x	x
5:	x	10	12	x	x	x
6:	x	x	x	0	3	3
7:	x	x	5	7	8	x
8:	x	x	x	0	8	10
9:	x	10	12	12	x	x
10:	x	x	x	x	8	10

1					
3					

G6

1:	3	2	0	0	0	0
2:	3	2	0	0	3	0
3:	3	2	0	4	0	0
4:	3	2	2	0	0	0
5:	3	2	0	4	3	0
6:	3	2	2	0	0	3
7:	3	2	2	0	3	0
8:	3	2	2	4	0	0
9:	x	x	5	4	3	0
10:	3	7	5	4	3	3
11:	x	x	5	4	5	3
12:	x	x	5	7	5	7

13: x 10 9 9 12 12
14: x 10 9 12 12 12
15: x 10 12 12 12 12
16: 3 2 2 0 0 x
17: 3 2 2 0 3 x
18: 3 2 2 4 0 x
19: 3 2 2 4 3 x
20: 3 2 2 4 5 x
21: x 10 9 9 8 x
22: x 10 9 9 12 x
23: 3 2 2 0 x x
24: 3 2 2 4 x x
25: 3 5 2 4 x x
26: 3 x 2 0 0 0
27: 3 x 2 0 0 3
28: 3 x 2 4 0 0
29: 3 x 2 4 0 3
30: 3 x 2 4 3 0
31: 3 x 0 0 0 0
32: 3 x 0 4 0 0
33: 3 x 0 4 3 0
34: x 10 x 9 8 7
35: x 10 x 9 12 12
36: x 10 x 12 12 12
37: 3 x 2 0 0 x
38: 3 x 2 4 0 x
39: 3 x 2 4 3 x
40: 3 x 2 4 5 x
41: 3 x 5 4 5 x

1				
2				

G6/9

1: 3 2 0 2 0 0
2: 3 2 0 2 3 0
3: 3 2 2 2 0 0
4: 3 2 2 2 5 5
5: 3 2 2 4 5 5
6: x x 5 7 5 5
7: x 10 12 12 10 12
8: 3 2 2 2 0 x
9: 3 2 2 2 3 x
10: 3 2 2 2 5 x
11: x 10 9 9 10 x
12: 3 2 2 2 x x
13: 3 5 2 2 x x
14: 3 x 0 2 0 0
15: 3 x 0 2 3 0
16: 3 x 2 2 0 0
17: 3 x 2 2 0 3
18: 3 x 2 2 3 0
19: 3 x 2 4 5 5
20: 3 x 2 2 0 x
21: 3 x 2 2 3 x
22: 3 x 2 2 5 x

1	2			
3				

G7

1: 3 2 0 0 0 1
2: 3 2 0 0 3 1

3: 3 2 0 4 0 1
4: 3 2 3 0 0 1
5: 3 2 3 0 0 3
6: 3 5 3 4 3 3
7: 3 5 3 4 6 3
8: x x 5 4 6 3
9: x x 5 4 6 7
10: x x 5 7 6 7
11: x 10 12 10 12 10
12: x 10 12 12 12 13
13: x 10 12 10 12 13
14: 3 2 3 0 0 x
15: 3 2 3 0 3 x
16: 3 2 3 4 0 x
17: 3 5 3 4 3 x
18: 3 5 3 4 6 x
19: x 10 9 10 8 x
20: x 10 12 10 12 x
21: 3 2 3 0 x x
22: 3 2 3 4 x x
23: 3 5 3 4 x x
24: 3 x 0 0 0 1
25: 3 x 0 4 0 1
26: 3 x 3 0 0 1
27: 3 x 0 4 3 1
28: 3 x 3 4 0 1
29: 3 x 3 0 0 3
30: 3 x 3 4 0 3
31: x 10 x 12 12 13
32: 3 x 3 0 0 x
33: 3 x 3 4 0 x
34: 3 x 5 4 6 x

					1
2					
3					

G7 (Ukulele)

1: 0 2 1 2
2: 0 5 3 2
3: 0 x 1 2
4: 4 5 3 2
5: x 5 3 2
6: 4 5 3 5
7: 0 5 7 5
8: 0 5 7 8
9: 0 7 7 8
10: 7 7 7 8
11: 10 7 7 8
12: 0 11 10 8
13: 0 11 13 10
14: 10 11 10 10
15: 10 11 13 10
16: 12 11 13 10
17: x 11 13 10
18: 0 11 13 14
19: 12 11 13 14
20: 4 5 3 x
21: 0 5 7 x
22: 10 7 7 x
23: 0 11 13 x
24: 12 11 13 x

		1	
2			3

G7/B

1:	x	2	0	0	0	1
2:	x	2	0	0	3	1
3:	x	2	3	0	0	1
4:	x	2	3	0	0	3
5:	x	2	3	0	3	1
6:	x	2	3	4	0	3
7:	7	8	9	7	8	7
8:	x	x	9	10	8	7
9:	x	x	9	10	8	10
10:	x	2	3	0	0	x
11:	x	2	3	0	3	x
12:	7	5	5	7	6	x
13:	7	8	9	7	8	x
14:	7	8	5	7	x	x
15:	x	2	x	0	0	1
16:	x	2	x	0	3	1
17:	7	x	5	4	6	x
18:	7	x	5	7	6	x
19:	7	x	9	10	8	x

				1
2				

G9

3 5 3 4 3 5

Gm

1:	3	5	5	3	3	3
2:	3	5	5	3	3	6
3:	x	x	5	3	3	3
4:	x	x	5	3	3	6
5:	x	x	5	7	8	6
6:	x	10	12	12	11	10
7:	3	1	0	0	3	x
8:	3	5	5	3	3	x
9:	x	10	12	12	11	x
10:	3	1	0	0	x	x
11:	3	1	0	3	x	x
12:	3	5	5	3	x	x
13:	x	10	x	12	11	10
14:	3	x	0	3	3	x

0			0	0	0
3	4				

Gmaj7

1:	3	2	0	0	0	2
2:	3	2	4	0	0	3
3:	x	x	5	4	3	2
4:	3	5	4	4	3	3
5:	x	x	5	4	7	7
6:	x	x	5	7	7	7
7:	x	10	9	7	7	7
8:	x	10	12	11	12	10
9:	3	2	4	0	0	x
10:	3	2	4	0	3	x
11:	3	2	4	4	0	x
12:	3	5	4	4	3	x
13:	x	10	9	7	7	x

14: x 10 9 11 8 x
15: x 10 9 11 12 x
16: x 10 12 11 12 x
17: 3 2 4 0 x x
18: 3 2 4 4 x x
19: 3 5 4 4 x x
20: 3 x 0 0 0 2
21: 3 x 0 4 0 2
22: 3 x 4 0 0 2
23: 3 x 0 4 3 2
24: 3 x 4 4 0 2
25: 3 x 4 0 0 3
26: x 10 x 7 7 7
27: x 10 x 11 12 10
28: 3 x 4 0 0 x
29: 3 x 4 4 0 x
30: 3 x 4 4 3 x

	1				2
3					

H

1: x 2 4 4 4 2
2: 7 9 9 8 7 7
3: x x 9 8 7 7
4: x x 9 11 12 11
5: x 14 13 11 12 11
6: x 2 4 4 4 x
7: 7 6 4 4 4 x
8: 7 9 9 8 7 x
9: x 14 13 11 12 x
10: 7 6 4 4 x x
11: 7 9 9 8 x x
12: x 14 x 11 12 11
13: 7 x 4 4 4 x
14: 7 x 9 8 7 x

	0				0
	2	3	4		

a

x02220

am

x02210

f

133211

g

320003

Tab index

By artist

Adele

[Someone Like You \(Chords from ultimate-guitar.com\)](#)
[Someone Like You \(Chords from guitartabs.cc\)](#)
[Someone Like You \(Tab from guitartabs.cc\)](#)

America

[A Horse With No Name \(Chords from ultimate-guitar.com\)](#)

Beatles

[Blackbird \(Tab from guitartabs.cc\)](#)

Ben E. King

[Stand By Me \(Tab from tabs4acoustic.com\)](#)

Bob Marley

[Redemption Song \(Tab from tabs4acoustic.com\)](#)

Coldplay

[The Scientist \(Chords from ultimate-guitar.com\)](#)

David Bowie

[Space Oddity \(Chords from ultimate-guitar.com\)](#)
[Space Oddity \(Tab from songsterr.com\)](#)
[Space Oddity \(Tab from tabs4acoustic.com\)](#)

Depeche Mode

[Enjoy The Silence \(Chords from ultimate-guitar.com\)](#)

Eagles

[Hotel California \(Chords from ultimate-guitar.com\)](#)
[Hotel California \(Official from ultimate-guitar.com\)](#)
[Hotel California \(Guitar Chords from e-chords.com\)](#)
[Hotel California \(Guitar Tabs from e-chords.com\)](#)
[Hotel California \(Ukulele from e-chords.com\)](#)
[Hotel California \(Tab from guitartabs.cc\)](#)

Elton John

[Rocket Man \(Chords from ultimate-guitar.com\)](#)
[Your Song \(Chords from ultimate-guitar.com\)](#)

Francis Cabrel

[La Corrida \(Chords from ultimate-guitar.com\)](#)

Frank Sinatra

[Fly Me To The Moon \(Ukulele from ultimate-guitar.com\)](#)

Gotye

[Somebody That I Used To Know \(Chords from guitartabs.cc\)](#)

Greta Van Fleet

[When The Curtain Falls \(Tab from guitaretab.com\)](#)

Guns N' Roses

[Sweet Child O Mine \(Power from ultimate-guitar.com\)](#)

Israel Kamakawi'ole

[Over The Rainbow \(Chords from ultimate-guitar.com\)](#)
[Over The Rainbow \(Ukulele from ultimate-guitar.com\)](#)

Izrael Kamakawiwo'ole

[Over The Rainbow \(Tab from tabs4acoustic.com\)](#)

Jean-Jacques Goldman

[Comme Toi \(Chords from ultimate-guitar.com\)](#)

Jeff Buckley

[Grace \(Chords from ultimate-guitar.com\)](#)
[Grace \(Tab from ultimate-guitar.com\)](#)
[Hallelujah \(Chords from ultimate-guitar.com\)](#)
[Hallelujah \(Tab from tabs4acoustic.com\)](#)

Joan Baez

[Diamonds And Rust \(Chords from ultimate-guitar.com\)](#)

John Lennon

[Imagine \(Chords from ultimate-guitar.com\)](#)

Led Zeppelin

[Kashmir \(Tab from songsterr.com\)](#)
[Stairway To Heaven \(Guitar Pro from ultimate-guitar.com\)](#)
[Stairway To Heaven \(Tab from ultimate-guitar.com\)](#)

Metallica

[Nothing Else Matters \(Tab from ultimate-guitar.com\)](#)
[Nothing Else Matters Intro \(Video from ultimate-guitar.com\)](#)

Misc Cartoons

[Frozen - Let It Go \(Chords from ultimate-guitar.com\)](#)

Moriarty

[Jimmy \(Chords from ultimate-guitar.com\)](#)

Muse

[Feeling Good \(Chords from ultimate-guitar.com\)](#)
[Hysteria \(Bass from ultimate-guitar.com\)](#)

Neil Young

[Harvest Moon Album \(Chords from ultimate-guitar.com\)](#)
[Heart Of Gold \(Chords from ultimate-guitar.com\)](#)

Nirvana

[Mtv Unplugged In New York Album \(Acoustic Chords from ultimate-guitar.com\)](#)
[Smells Like Teen Spirit \(Drums from ultimate-guitar.com\)](#)
[The Man Who Sold The World \(Chords from ultimate-guitar.com\)](#)
[The Man Who Sold The World \(Chords from ultimate-guitar.com\)](#)

Oasis

[Dont Look Back In Anger \(Chords from ultimate-guitar.com\)](#)
[Wonderwall \(Chords from ultimate-guitar.com\)](#)

Pink Floyd

[Wish You Were Here \(Chords from ultimate-guitar.com\)](#)
[Wish You Were Here \(Tab from ultimate-guitar.com\)](#)

Queen

[Love Of My Life \(Chords from ultimate-guitar.com\)](#)

R.E.M.

[Everybody Hurts \(Chords from ultimate-guitar.com\)](#)

[Everybody Hurts \(Tab from ultimate-guitar.com\)](#)

[Imitation Of Life \(Chords from ultimate-guitar.com\)](#)

[Losing My Religion \(Chords from ultimate-guitar.com\)](#)

[Losing My Religion \(Tab from ultimate-guitar.com\)](#)

Radiohead

[Karma Police \(Chords from ultimate-guitar.com\)](#)

Rem

[Losing My Religion \(Tab from guitaretab.com\)](#)

[Losing My Religion \(Tab from guitaretab.com\)](#)

[Losing My Religion Acoustic \(Tab from guitaretab.com\)](#)

Riff

[Led Zeppelin - Black Dog \(Tab from tabs4acoustic.com\)](#)

Simon & Garfunkel

[The Sound Of Silence \(Chords from ultimate-guitar.com\)](#)

[The Sound Of Silence Intro \(Tab from ultimate-guitar.com\)](#)

[The Sound Of Silence Intro \(Tab from ultimate-guitar.com\)](#)

The Beatles

[Across The Universe \(Chords from ultimate-guitar.com\)](#)

[Blackbird \(Tab from ultimate-guitar.com\)](#)

[Here Comes The Sun \(Chords from ultimate-guitar.com\)](#)

[Here Comes The Sun \(Tab from ultimate-guitar.com\)](#)

[Here There And Everywhere \(Chords from ultimate-guitar.com\)](#)

[Hey Jude \(Chords from ultimate-guitar.com\)](#)

[I Want To Hold Your Hand \(Chords from ultimate-guitar.com\)](#)

[Let It Be \(Chords from ultimate-guitar.com\)](#)

[Let It Be \(Chords from ultimate-guitar.com\)](#)

[Something \(Acoustic Chords from ultimate-guitar.com\)](#)

[Something \(Chords from ultimate-guitar.com\)](#)

[Something \(Ukulele from ultimate-guitar.com\)](#)

[While My Guitar Gently Weeps \(Chords from ultimate-guitar.com\)](#)

[Yesterday \(Chords from ultimate-guitar.com\)](#)

[Yesterday \(Chords from ultimate-guitar.com\)](#)

[Yesterday \(Ukulele from ultimate-guitar.com\)](#)

The Eagles

[Hotel California \(Tab from songsterr.com\)](#)

[Hotel California \(Tab from tabs4acoustic.com\)](#)

The Handsome Family

[Far From Any Road \(Chords from ultimate-guitar.com\)](#)

[Far From Any Road \(Tab from ultimate-guitar.com\)](#)

[Far From Any Road True Detective Theme \(Chords from ultimate-guitar.com\)](#)

Tones And I

[Dance Monkey \(Chords from ultimate-guitar.com\)](#)

Travis

[Sing \(Chords from ultimate-guitar.com\)](#)

[Sing \(Tab from ultimate-guitar.com\)](#)

By difficulty

Beginner

[Hotel California - Eagles \(Guitar Chords from e-chords.com\)](#)
[Hotel California - Eagles \(Guitar Tabs from e-chords.com\)](#)
[Hotel California - Eagles \(Ukulele from e-chords.com\)](#)

EASY

[Hotel California - The Eagles \(Tab from songsterr.com\)](#)

Unknown

[A Horse With No Name - America \(Chords from ultimate-guitar.com\)](#)
[Blackbird - The Beatles \(Tab from ultimate-guitar.com\)](#)
[Blackbird - Beatles \(Tab from guitartabs.cc\)](#)
[Comme Toi - Jean-Jacques Goldman \(Chords from ultimate-guitar.com\)](#)
[Dance Monkey - Tones And I \(Chords from ultimate-guitar.com\)](#)
[Everybody Hurts - R.E.M. \(Chords from ultimate-guitar.com\)](#)
[Everybody Hurts - R.E.M. \(Tab from ultimate-guitar.com\)](#)
[Far From Any Road - The Handsome Family \(Chords from ultimate-guitar.com\)](#)
[Grace - Jeff Buckley \(Tab from ultimate-guitar.com\)](#)
[Hallelujah - Jeff Buckley \(Tab from tabs4acoustic.com\)](#)
[Harvest Moon Album - Neil Young \(Chords from ultimate-guitar.com\)](#)
[Here There And Everywhere - The Beatles \(Chords from ultimate-guitar.com\)](#)
[Hotel California - Eagles \(Official from ultimate-guitar.com\)](#)
[Hotel California - Eagles \(Tab from guitartabs.cc\)](#)
[Hotel California - The Eagles \(Tab from tabs4acoustic.com\)](#)
[Imagine - John Lennon \(Chords from ultimate-guitar.com\)](#)
[Imitation Of Life - R.E.M. \(Chords from ultimate-guitar.com\)](#)
[Jimmy - Moriarty \(Chords from ultimate-guitar.com\)](#)
[Led Zeppelin - Black Dog - Riff \(Tab from tabs4acoustic.com\)](#)
[Let It Be - The Beatles \(Chords from ultimate-guitar.com\)](#)
[Losing My Religion - R.E.M. \(Chords from ultimate-guitar.com\)](#)
[Losing My Religion - R.E.M. \(Tab from ultimate-guitar.com\)](#)
[Losing My Religion - Rem \(Tab from guitaretab.com\)](#)
[Losing My Religion - Rem \(Tab from guitaretab.com\)](#)
[Losing My Religion Acoustic - Rem \(Tab from guitaretab.com\)](#)
[Mtv Unplugged In New York Album - Nirvana \(Acoustic Chords from ultimate-guitar.com\)](#)
[Nothing Else Matters Intro - Metallica \(Video from ultimate-guitar.com\)](#)
[Over The Rainbow - Izrael Kamakawiwo'ole \(Tab from tabs4acoustic.com\)](#)
[Redemption Song - Bob Marley \(Tab from tabs4acoustic.com\)](#)
[Sing - Travis \(Chords from ultimate-guitar.com\)](#)
[Smells Like Teen Spirit - Nirvana \(Drums from ultimate-guitar.com\)](#)
[Somebody That I Used To Know - Gotye \(Chords from guitartabs.cc\)](#)
[Someone Like You - Adele \(Chords from guitartabs.cc\)](#)
[Someone Like You - Adele \(Tab from guitartabs.cc\)](#)
[Space Oddity - David Bowie \(Tab from tabs4acoustic.com\)](#)
[Stairway To Heaven - Led Zeppelin \(Guitar Pro from ultimate-guitar.com\)](#)
[Stairway To Heaven - Led Zeppelin \(Tab from ultimate-guitar.com\)](#)
[Stand By Me - Ben E. King \(Tab from tabs4acoustic.com\)](#)
[Sweet Child O Mine - Guns N' Roses \(Power from ultimate-guitar.com\)](#)
[The Man Who Sold The World - Nirvana \(Chords from ultimate-guitar.com\)](#)
[The Sound Of Silence Intro - Simon & Garfunkel \(Tab from ultimate-guitar.com\)](#)
[When The Curtain Falls - Greta Van Fleet \(Tab from guitaretab.com\)](#)
[While My Guitar Gently Weeps - The Beatles \(Chords from ultimate-guitar.com\)](#)
[Yesterday - The Beatles \(Chords from ultimate-guitar.com\)](#)
[Your Song - Elton John \(Chords from ultimate-guitar.com\)](#)

VERY_EASY

[Kashmir - Led Zeppelin \(Tab from songsterr.com\)](#)
[Space Oddity - David Bowie \(Tab from songsterr.com\)](#)

advanced

[Hysteria - Muse \(Bass from ultimate-guitar.com\)](#)

intermediate

[Diamonds And Rust - Joan Baez \(Chords from ultimate-guitar.com\)](#)
[Fly Me To The Moon - Frank Sinatra \(Ukulele from ultimate-guitar.com\)](#)
[Frozen - Let It Go - Misc Cartoons \(Chords from ultimate-guitar.com\)](#)
[Grace - Jeff Buckley \(Chords from ultimate-guitar.com\)](#)

[Here Comes The Sun - The Beatles \(Chords from ultimate-guitar.com\)](#)
[Here Comes The Sun - The Beatles \(Tab from ultimate-guitar.com\)](#)
[Hey Jude - The Beatles \(Chords from ultimate-guitar.com\)](#)
[Love Of My Life - Queen \(Chords from ultimate-guitar.com\)](#)
[Nothing Else Matters - Metallica \(Tab from ultimate-guitar.com\)](#)
[Rocket Man - Elton John \(Chords from ultimate-guitar.com\)](#)
[Something - The Beatles \(Acoustic Chords from ultimate-guitar.com\)](#)
[Something - The Beatles \(Chords from ultimate-guitar.com\)](#)
[Space Oddity - David Bowie \(Chords from ultimate-guitar.com\)](#)
[The Man Who Sold The World - Nirvana \(Chords from ultimate-guitar.com\)](#)
[The Sound Of Silence Intro - Simon & Garfunkel \(Tab from ultimate-guitar.com\)](#)
[Yesterday - The Beatles \(Ukulele from ultimate-guitar.com\)](#)

novice

[Across The Universe - The Beatles \(Chords from ultimate-guitar.com\)](#)
[Dont Look Back In Anger - Oasis \(Chords from ultimate-guitar.com\)](#)
[Enjoy The Silence - Depeche Mode \(Chords from ultimate-guitar.com\)](#)
[Far From Any Road - The Handsome Family \(Tab from ultimate-guitar.com\)](#)
[Far From Any Road True Detective Theme - The Handsome Family \(Chords from ultimate-guitar.com\)](#)
[Feeling Good - Muse \(Chords from ultimate-guitar.com\)](#)
[Hallelujah - Jeff Buckley \(Chords from ultimate-guitar.com\)](#)
[Heart Of Gold - Neil Young \(Chords from ultimate-guitar.com\)](#)
[Hotel California - Eagles \(Chords from ultimate-guitar.com\)](#)
[I Want To Hold Your Hand - The Beatles \(Chords from ultimate-guitar.com\)](#)
[Karma Police - Radiohead \(Chords from ultimate-guitar.com\)](#)
[La Corrida - Francis Cabrel \(Chords from ultimate-guitar.com\)](#)
[Let It Be - The Beatles \(Chords from ultimate-guitar.com\)](#)
[Over The Rainbow - Israel Kamakawiwo'ole \(Chords from ultimate-guitar.com\)](#)
[Over The Rainbow - Israel Kamakawiwo'ole \(Ukulele from ultimate-guitar.com\)](#)
[Sing - Travis \(Tab from ultimate-guitar.com\)](#)
[Someone Like You - Adele \(Chords from ultimate-guitar.com\)](#)
[Something - The Beatles \(Ukulele from ultimate-guitar.com\)](#)
[The Scientist - Coldplay \(Chords from ultimate-guitar.com\)](#)
[The Sound Of Silence - Simon & Garfunkel \(Chords from ultimate-guitar.com\)](#)
[Wish You Were Here - Pink Floyd \(Chords from ultimate-guitar.com\)](#)
[Wish You Were Here - Pink Floyd \(Tab from ultimate-guitar.com\)](#)
[Wonderwall - Oasis \(Chords from ultimate-guitar.com\)](#)
[Yesterday - The Beatles \(Chords from ultimate-guitar.com\)](#)

By type

Bass

[Hysteria - Muse \(from ultimate-guitar.com\)](#)

Chords

[A Horse With No Name - America \(from ultimate-guitar.com\)](#)
[Across The Universe - The Beatles \(from ultimate-guitar.com\)](#)
[Comme Toi - Jean-Jacques Goldman \(from ultimate-guitar.com\)](#)
[Dance Monkey - Tones And I \(from ultimate-guitar.com\)](#)
[Diamonds And Rust - Joan Baez \(from ultimate-guitar.com\)](#)
[Dont Look Back In Anger - Oasis \(from ultimate-guitar.com\)](#)
[Enjoy The Silence - Depeche Mode \(from ultimate-guitar.com\)](#)
[Everybody Hurts - R.E.M. \(from ultimate-guitar.com\)](#)
[Far From Any Road - The Handsome Family \(from ultimate-guitar.com\)](#)
[Far From Any Road True Detective Theme - The Handsome Family \(from ultimate-guitar.com\)](#)
[Feeling Good - Muse \(from ultimate-guitar.com\)](#)
[Frozen - Let It Go - Misc Cartoons \(from ultimate-guitar.com\)](#)
[Grace - Jeff Buckley \(from ultimate-guitar.com\)](#)
[Hallelujah - Jeff Buckley \(from ultimate-guitar.com\)](#)
[Harvest Moon Album - Neil Young \(from ultimate-guitar.com\)](#)
[Heart Of Gold - Neil Young \(from ultimate-guitar.com\)](#)
[Here Comes The Sun - The Beatles \(from ultimate-guitar.com\)](#)
[Here There And Everywhere - The Beatles \(from ultimate-guitar.com\)](#)
[Hey Jude - The Beatles \(from ultimate-guitar.com\)](#)
[Hotel California - Eagles \(from ultimate-guitar.com\)](#)
[I Want To Hold Your Hand - The Beatles \(from ultimate-guitar.com\)](#)
[Imagine - John Lennon \(from ultimate-guitar.com\)](#)
[Imitation Of Life - R.E.M. \(from ultimate-guitar.com\)](#)
[Jimmy - Moriarty \(from ultimate-guitar.com\)](#)
[Karma Police - Radiohead \(from ultimate-guitar.com\)](#)
[La Corrida - Francis Cabrel \(from ultimate-guitar.com\)](#)

[Let It Be - The Beatles \(from ultimate-guitar.com\)](#)
[Let It Be - The Beatles \(from ultimate-guitar.com\)](#)
[Losing My Religion - R.E.M. \(from ultimate-guitar.com\)](#)
[Love Of My Life - Queen \(from ultimate-guitar.com\)](#)
[Mtv Unplugged In New York Album - Nirvana \(from ultimate-guitar.com\)](#)
[Over The Rainbow - Israel Kamakawiwo'ole \(from ultimate-guitar.com\)](#)
[Rocket Man - Elton John \(from ultimate-guitar.com\)](#)
[Sing - Travis \(from ultimate-guitar.com\)](#)
[Somebody That I Used To Know - Gotye \(from guitartabs.cc\)](#)
[Someone Like You - Adele \(from ultimate-guitar.com\)](#)
[Someone Like You - Adele \(from guitartabs.cc\)](#)
[Something - The Beatles \(from ultimate-guitar.com\)](#)
[Something - The Beatles \(from ultimate-guitar.com\)](#)
[Space Oddity - David Bowie \(from ultimate-guitar.com\)](#)
[The Man Who Sold The World - Nirvana \(from ultimate-guitar.com\)](#)
[The Man Who Sold The World - Nirvana \(from ultimate-guitar.com\)](#)
[The Scientist - Coldplay \(from ultimate-guitar.com\)](#)
[The Sound Of Silence - Simon & Garfunkel \(from ultimate-guitar.com\)](#)
[While My Guitar Gently Weeps - The Beatles \(from ultimate-guitar.com\)](#)
[Wish You Were Here - Pink Floyd \(from ultimate-guitar.com\)](#)
[Wonderwall - Oasis \(from ultimate-guitar.com\)](#)
[Yesterday - The Beatles \(from ultimate-guitar.com\)](#)
[Yesterday - The Beatles \(from ultimate-guitar.com\)](#)
[Your Song - Elton John \(from ultimate-guitar.com\)](#)

Drums

[Smells Like Teen Spirit - Nirvana \(from ultimate-guitar.com\)](#)

Guitar Chords

[Hotel California - Eagles \(from e-chords.com\)](#)

Guitar Pro

[Stairway To Heaven - Led Zeppelin \(from ultimate-guitar.com\)](#)

Guitar Tabs

[Hotel California - Eagles \(from e-chords.com\)](#)

Official

[Hotel California - Eagles \(from ultimate-guitar.com\)](#)

Power

[Sweet Child O Mine - Guns N' Roses \(from ultimate-guitar.com\)](#)

Tab

[Blackbird - The Beatles \(from ultimate-guitar.com\)](#)
[Blackbird - Beatles \(from guitartabs.cc\)](#)
[Everybody Hurts - R.E.M. \(from ultimate-guitar.com\)](#)
[Far From Any Road - The Handsome Family \(from ultimate-guitar.com\)](#)
[Grace - Jeff Buckley \(from ultimate-guitar.com\)](#)
[Hallelujah - Jeff Buckley \(from tabs4acoustic.com\)](#)
[Here Comes The Sun - The Beatles \(from ultimate-guitar.com\)](#)
[Hotel California - Eagles \(from guitartabs.cc\)](#)
[Hotel California - The Eagles \(from songsterr.com\)](#)
[Hotel California - The Eagles \(from tabs4acoustic.com\)](#)
[Kashmir - Led Zeppelin \(from songsterr.com\)](#)
[Led Zeppelin - Black Dog - Riff \(from tabs4acoustic.com\)](#)
[Losing My Religion - R.E.M. \(from ultimate-guitar.com\)](#)
[Losing My Religion - Rem \(from guitaretab.com\)](#)
[Losing My Religion - Rem \(from guitaretab.com\)](#)
[Losing My Religion Acoustic - Rem \(from guitaretab.com\)](#)
[Nothing Else Matters - Metallica \(from ultimate-guitar.com\)](#)
[Over The Rainbow - Izrael Kamakawiwo'ole \(from tabs4acoustic.com\)](#)
[Redemption Song - Bob Marley \(from tabs4acoustic.com\)](#)
[Sing - Travis \(from ultimate-guitar.com\)](#)
[Someone Like You - Adele \(from guitartabs.cc\)](#)
[Space Oddity - David Bowie \(from songsterr.com\)](#)

[Space Oddity - David Bowie \(from tabs4acoustic.com\)](#)
[Stairway To Heaven - Led Zeppelin \(from ultimate-guitar.com\)](#)
[Stand By Me - Ben E. King \(from tabs4acoustic.com\)](#)
[The Sound Of Silence Intro - Simon & Garfunkel \(from ultimate-guitar.com\)](#)
[The Sound Of Silence Intro - Simon & Garfunkel \(from ultimate-guitar.com\)](#)
[When The Curtain Falls - Greta Van Fleet \(from guitaretab.com\)](#)
[Wish You Were Here - Pink Floyd \(from ultimate-guitar.com\)](#)

Ukulele

[Fly Me To The Moon - Frank Sinatra \(from ultimate-guitar.com\)](#)
[Hotel California - Eagles \(from e-chords.com\)](#)
[Over The Rainbow - Israel Kamakawiwo'ole \(from ultimate-guitar.com\)](#)
[Something - The Beatles \(from ultimate-guitar.com\)](#)
[Yesterday - The Beatles \(from ultimate-guitar.com\)](#)

Video

[Nothing Else Matters Intro - Metallica \(from ultimate-guitar.com\)](#)

By website

e-chords.com

[Hotel California - Eagles \(Guitar Chords\)](#)
[Hotel California - Eagles \(Guitar Tabs\)](#)
[Hotel California - Eagles \(Ukulele\)](#)

guitaretab.com

[Losing My Religion - Rem \(Tab\)](#)
[Losing My Religion - Rem \(Tab\)](#)
[Losing My Religion Acoustic - Rem \(Tab\)](#)
[When The Curtain Falls - Greta Van Fleet \(Tab\)](#)

guitartabs.cc

[Blackbird - Beatles \(Tab\)](#)
[Hotel California - Eagles \(Tab\)](#)
[Somebody That I Used To Know - Gotye \(Chords\)](#)
[Someone Like You - Adele \(Chords\)](#)
[Someone Like You - Adele \(Tab\)](#)

songsterr.com

[Hotel California - The Eagles \(Tab\)](#)
[Kashmir - Led Zeppelin \(Tab\)](#)
[Space Oddity - David Bowie \(Tab\)](#)

tabs4acoustic.com

[Hallelujah - Jeff Buckley \(Tab\)](#)
[Hotel California - The Eagles \(Tab\)](#)
[Led Zeppelin - Black Dog - Riff \(Tab\)](#)
[Over The Rainbow - Izrael Kamakawiwo'ole \(Tab\)](#)
[Redemption Song - Bob Marley \(Tab\)](#)
[Space Oddity - David Bowie \(Tab\)](#)
[Stand By Me - Ben E. King \(Tab\)](#)

ultimate-guitar.com

[A Horse With No Name - America \(Chords\)](#)
[Across The Universe - The Beatles \(Chords\)](#)
[Blackbird - The Beatles \(Tab\)](#)
[Comme Toi - Jean-Jacques Goldman \(Chords\)](#)
[Dance Monkey - Tones And I \(Chords\)](#)
[Diamonds And Rust - Joan Baez \(Chords\)](#)
[Dont Look Back In Anger - Oasis \(Chords\)](#)
[Enjoy The Silence - Depeche Mode \(Chords\)](#)
[Everybody Hurts - R.E.M. \(Chords\)](#)
[Everybody Hurts - R.E.M. \(Tab\)](#)
[Far From Any Road - The Handsome Family \(Chords\)](#)

[Far From Any Road - The Handsome Family \(Tab\)](#)
[Far From Any Road True Detective Theme - The Handsome Family \(Chords\)](#)
[Feeling Good - Muse \(Chords\)](#)
[Fly Me To The Moon - Frank Sinatra \(Ukulele\)](#)
[Frozen - Let It Go - Misc Cartoons \(Chords\)](#)
[Grace - Jeff Buckley \(Chords\)](#)
[Grace - Jeff Buckley \(Tab\)](#)
[Hallelujah - Jeff Buckley \(Chords\)](#)
[Harvest Moon Album - Neil Young \(Chords\)](#)
[Heart Of Gold - Neil Young \(Chords\)](#)
[Here Comes The Sun - The Beatles \(Chords\)](#)
[Here Comes The Sun - The Beatles \(Tab\)](#)
[Here There And Everywhere - The Beatles \(Chords\)](#)
[Hey Jude - The Beatles \(Chords\)](#)
[Hotel California - Eagles \(Chords\)](#)
[Hotel California - Eagles \(Official\)](#)
[Hysteria - Muse \(Bass\)](#)
[I Want To Hold Your Hand - The Beatles \(Chords\)](#)
[Imagine - John Lennon \(Chords\)](#)
[Imitation Of Life - R.E.M. \(Chords\)](#)
[Jimmy - Moriarty \(Chords\)](#)
[Karma Police - Radiohead \(Chords\)](#)
[La Corrida - Francis Cabrel \(Chords\)](#)
[Let It Be - The Beatles \(Chords\)](#)
[Let It Be - The Beatles \(Chords\)](#)
[Losing My Religion - R.E.M. \(Chords\)](#)
[Losing My Religion - R.E.M. \(Tab\)](#)
[Love Of My Life - Queen \(Chords\)](#)
[Mtv Unplugged In New York Album - Nirvana \(Acoustic Chords\)](#)
[Nothing Else Matters - Metallica \(Tab\)](#)
[Nothing Else Matters Intro - Metallica \(Video\)](#)
[Over The Rainbow - Israel Kamakawiwo'ole \(Chords\)](#)
[Over The Rainbow - Israel Kamakawiwo'ole \(Ukulele\)](#)
[Rocket Man - Elton John \(Chords\)](#)
[Sing - Travis \(Chords\)](#)
[Sing - Travis \(Tab\)](#)
[Smells Like Teen Spirit - Nirvana \(Drums\)](#)
[Someone Like You - Adele \(Chords\)](#)
[Something - The Beatles \(Acoustic Chords\)](#)
[Something - The Beatles \(Chords\)](#)
[Something - The Beatles \(Ukulele\)](#)
[Space Oddity - David Bowie \(Chords\)](#)
[Stairway To Heaven - Led Zeppelin \(Guitar Pro\)](#)
[Stairway To Heaven - Led Zeppelin \(Tab\)](#)
[Sweet Child O Mine - Guns N' Roses \(Power\)](#)
[The Man Who Sold The World - Nirvana \(Chords\)](#)
[The Man Who Sold The World - Nirvana \(Chords\)](#)
[The Scientist - Coldplay \(Chords\)](#)
[The Sound Of Silence - Simon & Garfunkel \(Chords\)](#)
[The Sound Of Silence Intro - Simon & Garfunkel \(Tab\)](#)
[The Sound Of Silence Intro - Simon & Garfunkel \(Tab\)](#)
[While My Guitar Gently Weeps - The Beatles \(Chords\)](#)
[Wish You Were Here - Pink Floyd \(Chords\)](#)
[Wish You Were Here - Pink Floyd \(Tab\)](#)
[Wonderwall - Oasis \(Chords\)](#)
[Yesterday - The Beatles \(Chords\)](#)
[Yesterday - The Beatles \(Chords\)](#)
[Yesterday - The Beatles \(Ukulele\)](#)
[Your Song - Elton John \(Chords\)](#)

Chord index

By name

[A](#)
[A](#)
[A](#)
[A \(Ukulele\)](#)
[A#](#)
[A#](#)
[A#5](#)
[A\(maj7\)](#)
[A/C#](#)
[A/E](#)

[A5](#)
[A6](#)
[A7](#)
[A7](#)
[A7 \(Ukulele\)](#)
[A7/C#](#)
[A7sus4](#)
[A9](#)
[A9/C#](#)
[Am](#)
[Am](#)
[Am](#)
[Am](#)
[Am \(Ukulele\)](#)
[Am\(maj7\)](#)
[Am/B](#)
[Am/C](#)
[Am/D](#)
[Am/E](#)
[Am/G](#)
[Am6](#)
[Am7](#)
[Am7](#)
[Am7](#)
[Am7 \(Ukulele\)](#)
[AmM7 \(Ukulele\)](#)
[AmMaj7](#)
[Amaj7 \(Ukulele\)](#)
[Asus2](#)
[Asus4](#)
[B](#)
[B5](#)
[B7](#)
[B7](#)
[B7](#)
[B7](#)
[B7/D#](#)
[Bb](#)
[Bb](#)
[Bb/D](#)
[Bb/F](#)
[Bb5](#)
[Bbsus2](#)
[Bbsus2/F](#)
[Bm](#)
[Bm](#)
[Bm/A](#)
[Bm/G#](#)
[Bm7](#)
[Bm7 \(Ukulele\)](#)
[C](#)
[C](#)
[C](#)
[C](#)
[C \(Ukulele\)](#)
[C#](#)
[C#m](#)
[C#m/G#](#)
[C\(add9\)](#)
[C/B](#)
[C/D](#)
[C/D](#)
[C/E](#)
[C/F](#)
[C/G](#)
[C5](#)
[C5/G](#)
[C6 \(Ukulele\)](#)
[C7](#)
[C7 \(Ukulele\)](#)
[C7 \(Ukulele\)](#)
[Cadd9](#)
[Cadd9](#)
[Cdim](#)
[Cm](#)

[Cm](#)
[Cmaj7](#)
[Cmaj7 \(Ukulele\)](#)
[Cmaj9](#)
[Csus2](#)
[Csus2](#)
[D](#)
[D](#)
[D](#)
[D](#)
[D \(Ukulele\)](#)
[D#](#)
[D#](#)
[D/A](#)
[D/C](#)
[D/F#](#)
[D5](#)
[D5/A](#)
[D6/9](#)
[D7](#)
[D7](#)
[D7 \(Ukulele\)](#)
[D7sus \(Ukulele\)](#)
[D9](#)
[DM7](#)
[Db](#)
[Dm](#)
[Dm](#)
[Dm](#)
[Dm \(Ukulele\)](#)
[Dm/C](#)
[Dm/F](#)
[Dm6](#)
[Dm7](#)
[Dm7 \(Ukulele\)](#)
[Dm7/G](#)
[Dmaj7](#)
[Dmaj9](#)
[Dsus2](#)
[Dsus2](#)
[Dsus2](#)
[Dsus4](#)
[Dsus4/F#](#)
[E](#)
[E](#)
[E/G#](#)
[E4](#)
[E5](#)
[E6/9](#)
[E7](#)
[E7 \(Ukulele\)](#)
[E7/G#](#)
[E9](#)
[E9](#)
[Eb](#)
[Eb](#)
[Eb \(Ukulele\)](#)
[Eb6/9](#)
[Ebdim \(Ukulele\)](#)
[Em](#)
[Em](#)
[Em](#)
[Em](#)
[Em \(Ukulele\)](#)
[Em/Gb](#)
[Em7](#)
[Em7](#)
[Em9](#)
[Em9](#)
[Esus4](#)
[F](#)
[F](#)
[F](#)
[F \(Ukulele\)](#)
[F#](#)

[F#5](#)
[F#6/9](#)
[F#7](#)
[F#m](#)
[F#m](#)
[F#m \(Ukulele\)](#)
[F#m6](#)
[F#m7](#)
[F#m7b5](#)
[F/A](#)
[F/C](#)
[F/E](#)
[F5](#)
[F6](#)
[F6/9](#)
[F7](#)
[FM7](#)
[FMaj7](#)
[Fadd9 \(Ukulele\)](#)
[Fm](#)
[Fm](#)
[Fmaj7](#)
[Fmaj7 \(Ukulele\)](#)
[Fsus2](#)
[G](#)
[G](#)
[G](#)
[G](#)
[G \(Ukulele\)](#)
[G#](#)
[G/A](#)
[G/B](#)
[G/B](#)
[G/D](#)
[G/F#](#)
[G5](#)
[G6](#)
[G6/9](#)
[G7](#)
[G7 \(Ukulele\)](#)
[G7/B](#)
[G9](#)
[Gm](#)
[Gmaj7](#)
[H](#)
[a](#)
[am](#)
[f](#)
[g](#)

By type

Guitar

[A](#)
[A](#)
[A](#)
[A#](#)
[A#](#)
[A#5](#)
[A\(maj7\)](#)
[A/C#](#)
[A/E](#)
[A5](#)
[A6](#)
[A7](#)
[A7](#)
[A7/C#](#)
[A7sus4](#)
[A9](#)
[A9/C#](#)
[Am](#)
[Am](#)
[Am](#)

[Am](#)
[Am\(maj7\)](#)
[Am/B](#)
[Am/C](#)
[Am/D](#)
[Am/E](#)
[Am/G](#)
[Am6](#)
[Am7](#)
[Am7](#)
[Am7](#)
[AmMaj7](#)
[Asus2](#)
[Asus4](#)
[B](#)
[B5](#)
[B7](#)
[B7](#)
[B7](#)
[B7](#)
[B7/D#](#)
[Bb](#)
[Bb](#)
[Bb/D](#)
[Bb/F](#)
[Bb5](#)
[Bbsus2](#)
[Bbsus2/F](#)
[Bm](#)
[Bm](#)
[Bm/A](#)
[Bm/G#](#)
[Bm7](#)
[C](#)
[C](#)
[C](#)
[C](#)
[C#](#)
[C#m](#)
[C#m/G#](#)
[C\(add9\)](#)
[C/B](#)
[C/D](#)
[C/D](#)
[C/E](#)
[C/F](#)
[C/G](#)
[C5](#)
[C5/G](#)
[C7](#)
[Cadd9](#)
[Cadd9](#)
[Cdim](#)
[Cm](#)
[Cm](#)
[Cmaj7](#)
[Cmaj9](#)
[Csus2](#)
[Csus2](#)
[D](#)
[D](#)
[D](#)
[D](#)
[D#](#)
[D#](#)
[D/A](#)
[D/C](#)
[D/F#](#)
[D5](#)
[D5/A](#)
[D6/9](#)
[D7](#)
[D7](#)
[D9](#)
[DM7](#)

[Db](#)
[Dm](#)
[Dm](#)
[Dm](#)
[Dm/C](#)
[Dm/F](#)
[Dm6](#)
[Dm7](#)
[Dm7/G](#)
[Dmaj7](#)
[Dmaj9](#)
[Dsus2](#)
[Dsus2](#)
[Dsus2](#)
[Dsus4](#)
[Dsus4/F#](#)
[E](#)
[E](#)
[E/G#](#)
[E4](#)
[E5](#)
[E6/9](#)
[E7](#)
[E7/G#](#)
[E9](#)
[E9](#)
[Eb](#)
[Eb](#)
[Eb6/9](#)
[Em](#)
[Em](#)
[Em](#)
[Em](#)
[Em/Gb](#)
[Em7](#)
[Em7](#)
[Em9](#)
[Em9](#)
[Esus4](#)
[F](#)
[F](#)
[F](#)
[F#](#)
[F#5](#)
[F#6/9](#)
[F#7](#)
[F#m](#)
[F#m](#)
[F#m6](#)
[F#m7](#)
[F#m7b5](#)
[F/A](#)
[F/C](#)
[F/E](#)
[F5](#)
[F6](#)
[F6/9](#)
[F7](#)
[FM7](#)
[FMaj7](#)
[Fm](#)
[Fm](#)
[Fmaj7](#)
[Fsus2](#)
[G](#)
[G](#)
[G](#)
[G](#)
[G#](#)
[G/A](#)
[G/B](#)
[G/B](#)
[G/D](#)
[G/F#](#)
[G5](#)

[G6](#)
[G6/9](#)
[G7](#)
[G7/B](#)
[G9](#)
[Gm](#)
[Gmaj7](#)
[H](#)
[a](#)
[am](#)
[f](#)
[g](#)

Ukulele

[A](#)
[A7](#)
[Am](#)
[Am7](#)
[AmM7](#)
[Amaj7](#)
[Bm7](#)
[C](#)
[C6](#)
[C7](#)
[C7](#)
[Cmaj7](#)
[D](#)
[D7](#)
[D7sus](#)
[Dm](#)
[Dm7](#)
[E7](#)
[Eb](#)
[Ebdim](#)
[Em](#)
[F](#)
[F#m](#)
[Fadd9](#)
[Fmaj7](#)
[G](#)
[G7](#)