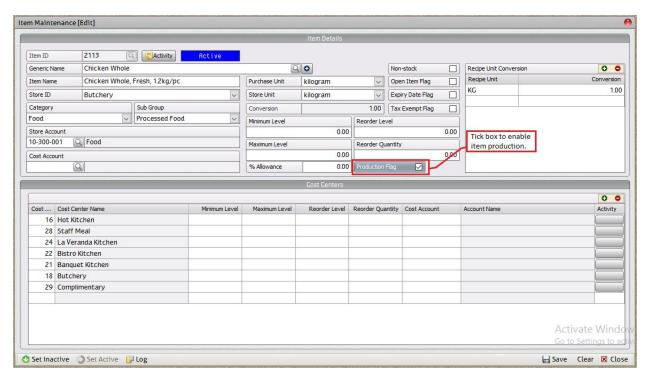
How to set an item available for Production?

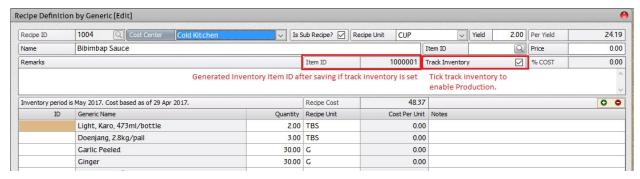
Production can be an inventory or a recipe item. Inventory items subject for production are those that can be broken down into another item(portioning). Recipe on the other hand are composed of materials(inventory items) which can be assembled to a new inventoriable item(Menu).

- 1. How to set inventory item?
 - 1.1 Go to Inventory Module.
 - 1.2 Select Setup menu and open Item Maintenance.
- 1.3 On Item Maintenance, select an item and tick Production Flag to enable production. Refer to figure below.



1.4 Click Save or press F10.

- 2. How to set recipe item?
 - 2.1 Go to Recipe Module.
 - 2.2 Select File menu and open Recipe Definition by Generic.
- 2.3 On Recipe Definition, select a recipe and tick Track Inventory to enable production. Refer to figure below.



2.4 Click Save or press F10.

How to Create Production?

- 1. Go to Inventory Module.
- 2. Select Cost Center menu and open Production Entry.
- 3. Press Enter or alternately click New button.
- 4. Fill all the fields below:

Reference - Required field. May be an external control number for production documentation. Input period or hyphen if no reference number,

Trx Date - Required field. Date of production.

Source Cost Center - Location of where production took place.

Item ID - Required field. Item list that is available for production. List of inventory and recipe item. Click Search button or press F4 to lookup for item.

Note : Seven numeric ID above 1 million are recipe items other are inventory items.

Quantity- Required field. Production batch quantity.

Particulars - Optional field. Remarks for additional information for the Production

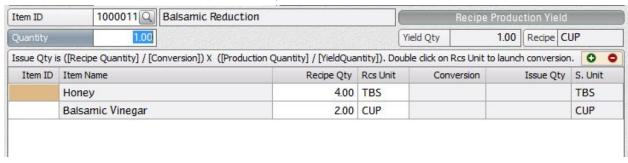
Production Item Details column changes according to production type (inventory or recipe).

4.1 Inventory - Columns for Inventory Production type(portioning).

2113	Chicken Whole, Fi	resh, 1.2kg/pc		
10.00	kilogram			
			9.60	0 0
D Item Name		Particulars	Issue Qty	S. Unit
Chicken Feet			3.00	kilogram
11 Chicken Gizzard			2.80	kilogram
2 Chicken Liver			1.00	kilogram
Chicken Wings			2.80	kilogram
	Item Name Chicken Feet Chicken Gizzard Chicken Liver	10.00 kilogram Item Name Chicken Feet Chicken Gizzard Chicken Liver	10.00 kilogram Item Name Particulars Chicken Feet Chicken Gizzard Chicken Liver	10.00 kilogram 9.60

- 4.1.1 Item ID Required field. Press F4 to search for result item.
- 4.1.2 Item Name Display only field. Item Name

- 4.1.3 Particulars Optional only field. Additional information.
- 4.1.4 Issue Qty. Required field. Result quantity.
- 4.2 Recipe Columns for Recipe Type production.



- 4..2.1 Item ID Required field. Press F4 to search for result item. Recipe is based from generic item making this field blank. upon production, actual item used must be entered.
 - 4.2.2 Item Name Display only field. Item Name
 - 4.2.3 Recipe Qty Required field only field. Additional information.
 - 4.2.4 Rcs Unit. Required field. Recipe Unit
 - 4.2.4 Conversion Display only field. Conversion from Recipe to issuance.
- 4.2.4 Issue Qty. Display only field. Issuance qty result based from Recipe quantity and conversion
 - 4.2.4 S Unit. Display only field. Store Unit
 - 5. Click Save button or press F10 to save.