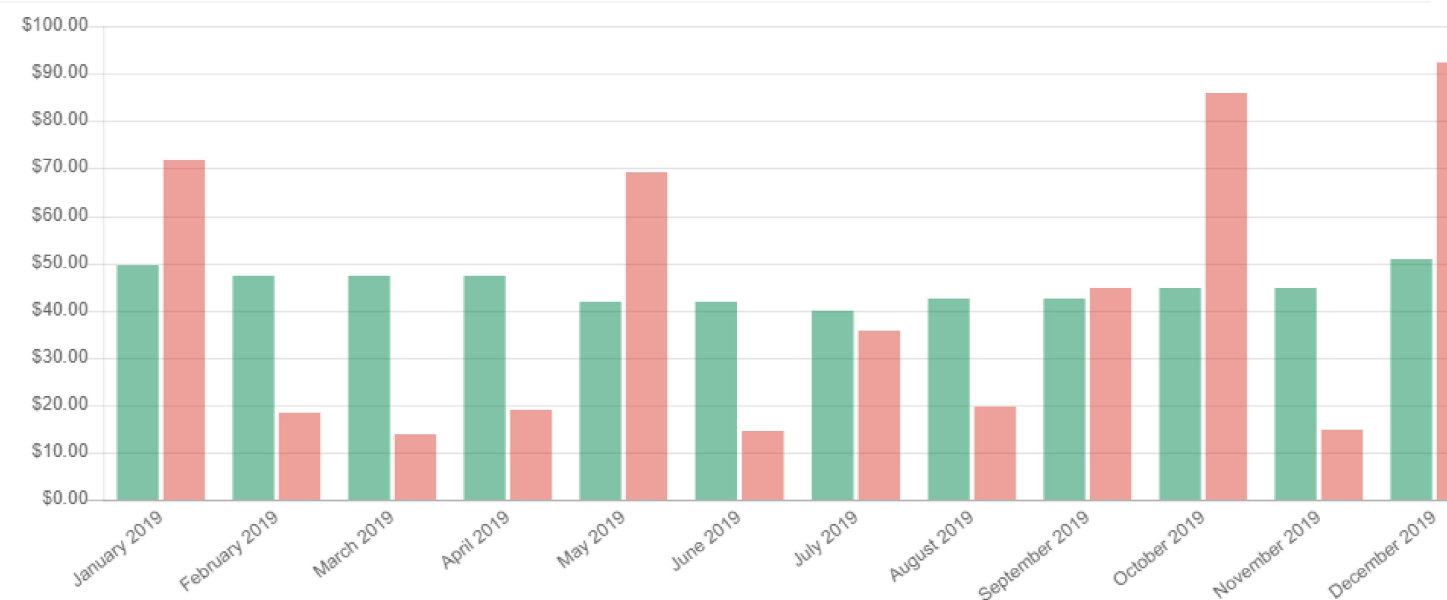


Income vs. expenses



Account balances

Name	Difference
PayPal	\$39.88
Sum of sums	
	\$18.07
	\$57.95
	\$39.88

Income vs. expenses

Currency	In	Out	Difference
US Dollar (\$)	\$540.03	\$-500.15	\$39.88

Revenue / income

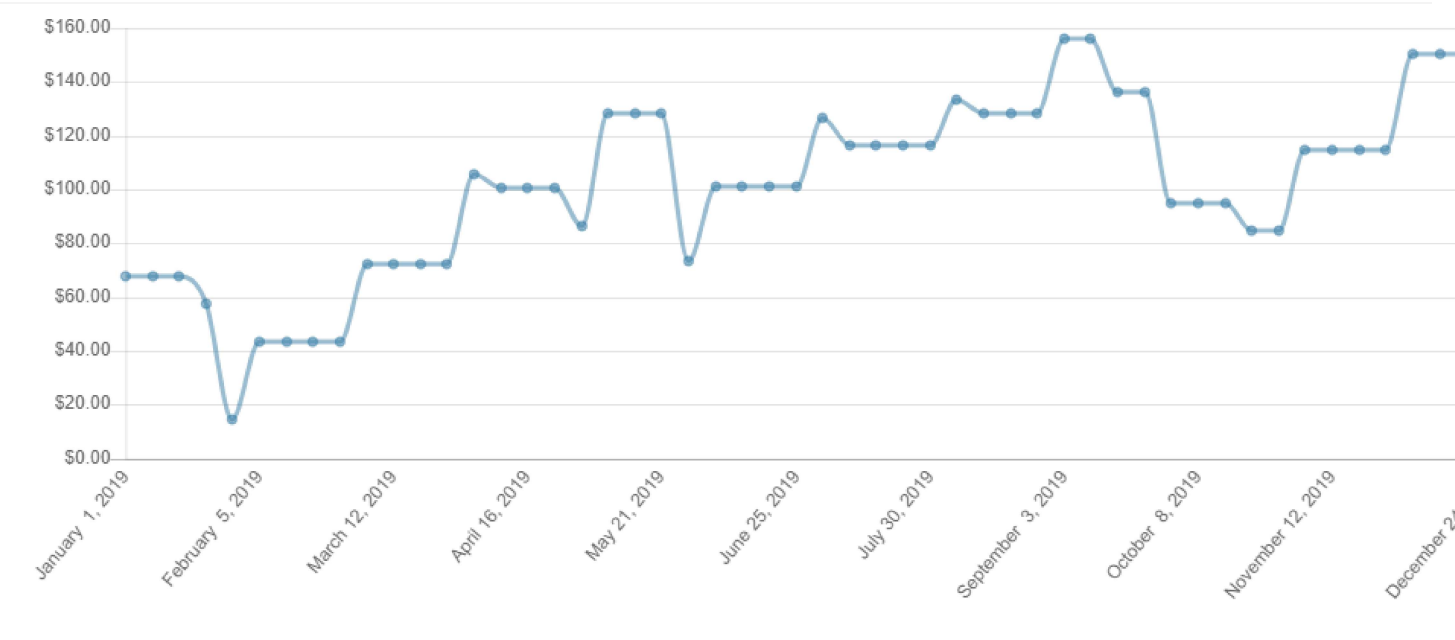
Name	Total
Patreon 12 transactions	\$540.03 ⓘ
Sum (US Dollar)	\$540.03

Expenses

Name	Total
DigitalOcean 10 transactions	\$-102.00 ⓘ
SaskTel 11 transactions	\$-83.83 ⓘ
Sum (US Dollar)	\$-500.15

Name	Total
SaskPower	\$-79.23 ⓘ
11 transactions	
Amazon	\$-77.31 ⓘ
TeamSpeak, Inc	\$-55.00 ⓘ
Discord	\$-49.99 ⓘ
Steam	\$-42.91 ⓘ
NameCheap	\$-9.88 ⓘ
Sum (US Dollar)	\$-500.15

Net worth



This chart will never include accounts that have the "Include in net worth"-option unchecked.

Budgets

	January 2019	February 2019	March 2019	April 2019	May 2019	June 2019	July 2019	August 2019	September 2019	October 2019	November 2019	December 2019	Average	Sum
Budget														


Chart

Please click on a budget name in the table above to see a chart.

Categories (Expenses)

Category	January 2019	February 2019	March 2019	April 2019	May 2019	June 2019	July 2019	August 2019	September 2019	October 2019	November 2019	December 2019	Sum
 Hardware (US Dollar)	\$0.00	\$0.00	\$0.00	\$0.00	\$0.00	\$0.00	\$0.00	\$0.00	\$0.00	\$0.00	\$0.00	\$-77.31	\$-77.31
 Hosting (US Dollar)	\$-10.00	\$-5.00	\$0.00	\$-5.00	\$0.00	\$0.00	\$-21.00	\$-5.00	\$-29.88	\$-21.00	\$0.00	\$-15.00	\$-111.88
 Utilities (US Dollar)	\$-18.76	\$-13.32	\$-13.98	\$-14.00	\$-14.09	\$-14.60	\$-14.73	\$-14.75	\$-14.89	\$-14.97	\$-14.97	\$0.00	\$-163.06
 Licensing (US Dollar)	\$0.00	\$0.00	\$0.00	\$0.00	\$-55.00	\$0.00	\$0.00	\$0.00	\$0.00	\$-49.99	\$0.00	\$0.00	\$-104.99
 Rewards (US Dollar)	\$-42.91	\$0.00	\$0.00	\$0.00	\$0.00	\$0.00	\$0.00	\$0.00	\$0.00	\$0.00	\$0.00	\$0.00	\$-42.91

Categories (Revenue / income)

Category	January 2019	February 2019	March 2019	April 2019	May 2019	June 2019	July 2019	August 2019	September 2019	October 2019	November 2019	December 2019	Sum
 Donation (US Dollar)	\$49.52	\$47.26	\$47.26	\$47.31	\$41.97	\$41.97	\$39.80	\$42.49	\$42.49	\$44.61	\$44.61	\$50.74	\$540.03

Chart

Please click on a category name in the table above to see a chart.

Firefly III Developed by James Cole, the source code is licensed under the AGPL-3.0-or-later.