



TO Do

✓ "Data Collection, Cleaning, and Transformation for Organizational Communication Analysis"
Aug 27 AS

✓ Interactive Visualization of Communication Networks for Organizational Insight"
Aug 27 NS

✓ Network Construction & Metrics – Building Networks and Computing SNA Measures
Aug 27 T


✓ Uncovering Risks and Trends: Predictive Modelling and Anomaly Detection for Communication Networks
Aug 27 WS

Design concept diagrams

✓ Concept 1
Sep 1 - Sep 3 2/2 KP WS


✓ Concept 2
AS

✓ Concept 3

 1

NS



✓ Concept 4



TWS

Innovation concept

✓ Concept 1

 Sep 4 - Sep 7  7/7

KPT

✓ Concept 2

AS


✓ Concept 3

NS

✓ Concept 4


WS

✓ Justification

 Sep 8 - Sep 12

T




✓ Review

 Sep 4 - Sep 12

TWS

Project coding + Visual

Project management

 Sep 22 - Oct 5   1/8

T

Data Processing

WS

Sentimental Analysis

KP

Network Construction

KP

Network Analysis

NS

Network Graph Analysis

AS

✓

Organizational Insights

Sep 22 - Sep 27

☰

6/6

T

Interactive Visualization

AS

Power BI final visualizations

👁

🕒

Sep 28 - Oct 3

T

Project Improvement

Presentation