





Madhya Pradesh Public Service Commission, 1-Residency Area, Indore (M.P.)		MADHYA PRADESH PUBLIC SERVICE COMMISSION, 1-RESIDENCY AREA, INDORE (MP)
E-Admit Card		
State Service Preliminary Examination 2021 / State Forest Service Preliminary Examination 2021		
STATE SERVICE PRELIMINARY EXAMINATION- 2021 / STATE FOREST SERVICE PRELIMINARY EXAMINATION-2021		
APPLICATION NUMBER	PFS210305649044	
ROLL NUMBER	236274	
ELIGIBILITY CATEGORY	UR	
CANDIDATE'S FULL NAME	PRAGYA TIWARI	
CANDIDATE'S FATHER'S FULL NAME	RAGVENDRA TIWARI	
Date of birth / DATE OF BIRTH	15/05/1999	
Gender / GENDER	FEMALE	
PHYSICAL HANDICAPPED	NO	
EX-SERVICEMAN	NO	(Candidate's Signature)
Candidate's Address with PIN Code / CANDIDATE'S ADDRESS WITH PIN CODE	510 BAJARANG NAGAR KARMETA KATANGI ROAD JABALPUR MADHYA PRADESH 482002	

Examination Time-Table					
Date & Time of Examination	Reporting Time	Subject _	Subject Code	Exam Center Code	Name & Address of Exam Center / Exam Center's Name & Address
19/06/2022, 10:00 AM To 12:00 NOON	09:30 AM	General Studies	01	11/40	St. Aloysius College (Auto.), 1, Ahilya Bai Marg, Sadar, Cantt, Jabalpur (MP) 482001
19/06/2022, 02:15 PM To 04:15 PM	01:45 PM	General Aptitude Test	02		

- :: - Very Important Instructions - :: -

- Candidates must bring with them an identity card with one of the following valid original photo in addition to the admission card. Admission will not be given in the examination room without valid identity card. (Recognized Identity Card : i- Voter Identity Card, ii- Aadhaar Card, iii- PEN Card, iv- Central Government / State Government / Public Sector Undertakings / Local Body / Photocopied Service Identity Card issued by other employers, v- Passport, vi- Photocopied bank passbook, vii- Photo identity card issued by the head of the educational institution in case of candidates studying in educational institutions, viii- Driving license, ix- Latest photo identity card certified by Gazetted Officer)
- Candidates will sign the attendance sheet in the examination room and mark the thumb of their left hand or the thumb of their right hand if there is no thumb of the left hand at the designated place.

Please see the important instructions on the next page.


 (Controller of Examinations)