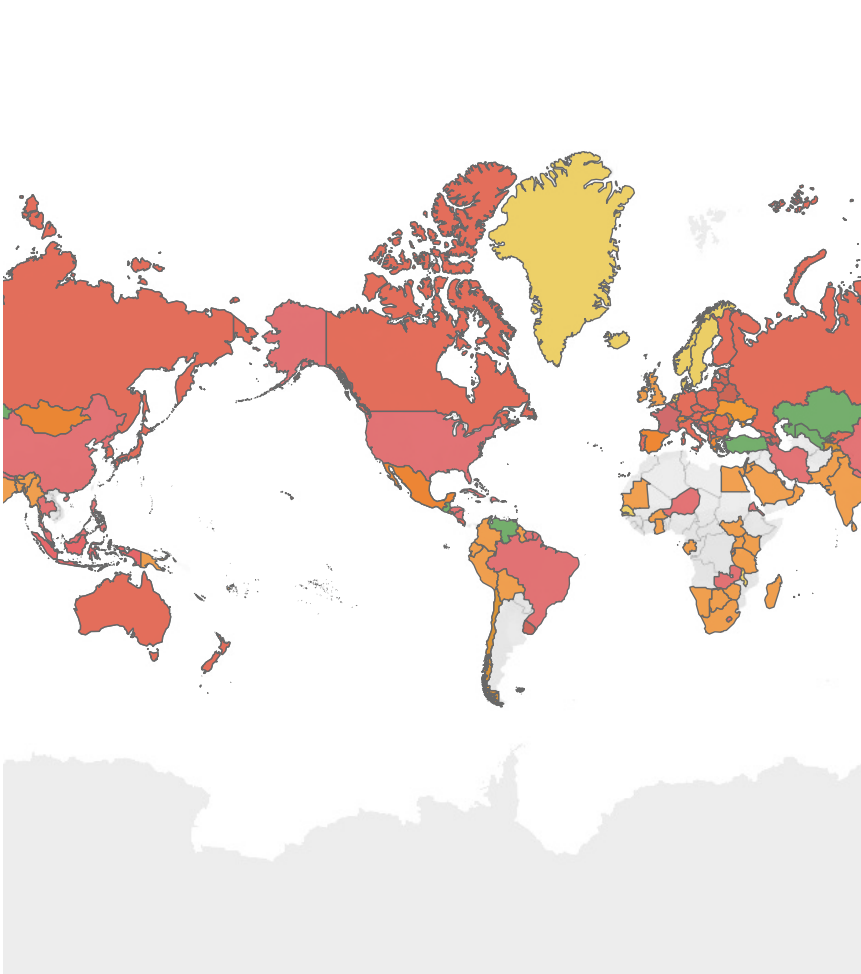


# Story 1

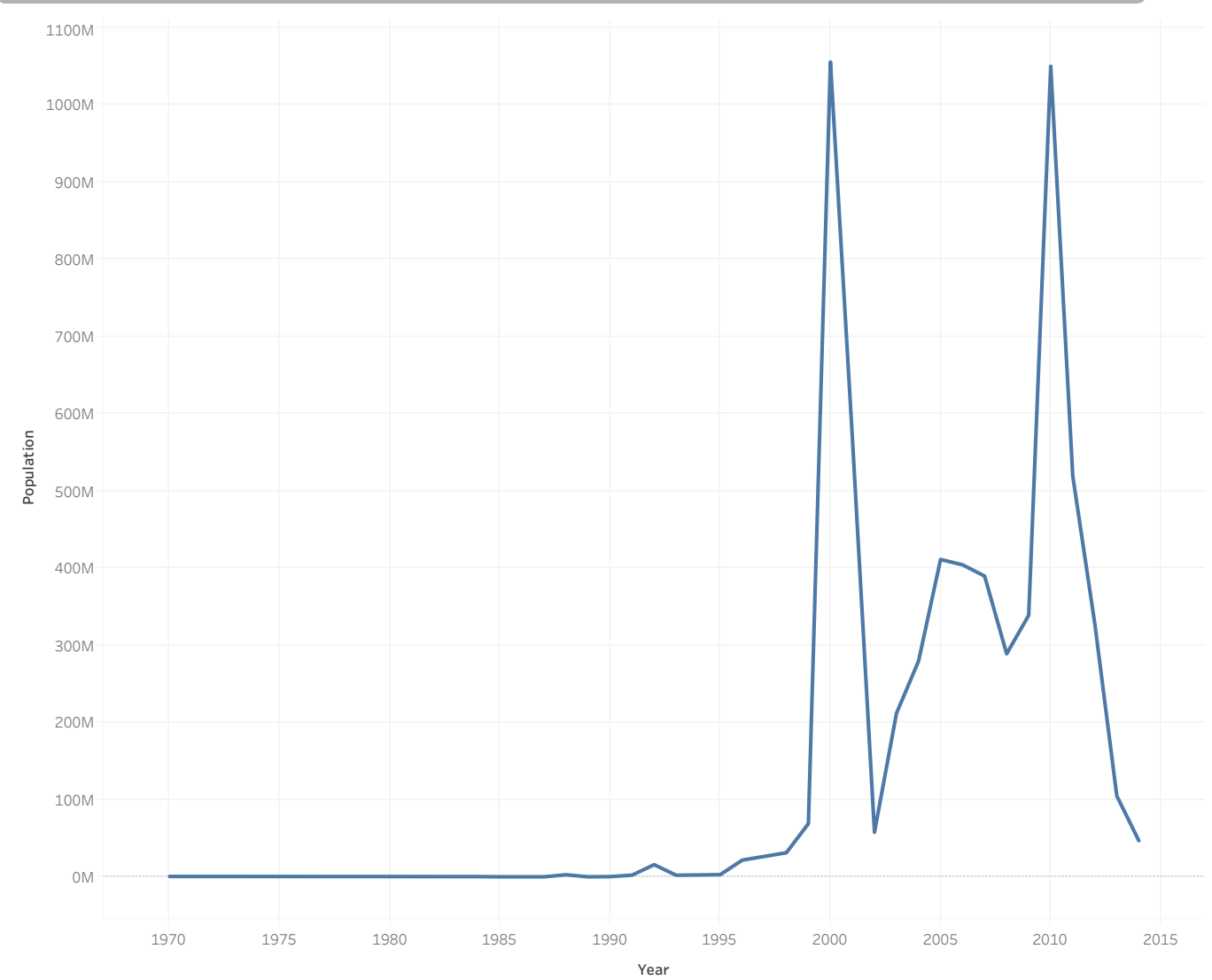
this map represents all the countries accordi..	This represents the population trends ov..	This represents the population trends ov..	This represents cities with highest populati..	This represents countries with highes..	This piechart represents the popul..	This represents p..
-------------------------------------------------	--------------------------------------------	--------------------------------------------	------------------------------------------------	-----------------------------------------	--------------------------------------	---------------------



- Record Type
- Null
  - Census - de facto - co..
  - Census - de jure - com..
  - Census - de jure - sam..
  - Estimate - de facto
  - Estimate - de jure
  - Record type not defin..
  - Sample survey - de fa..
  - Sample survey - de ju..

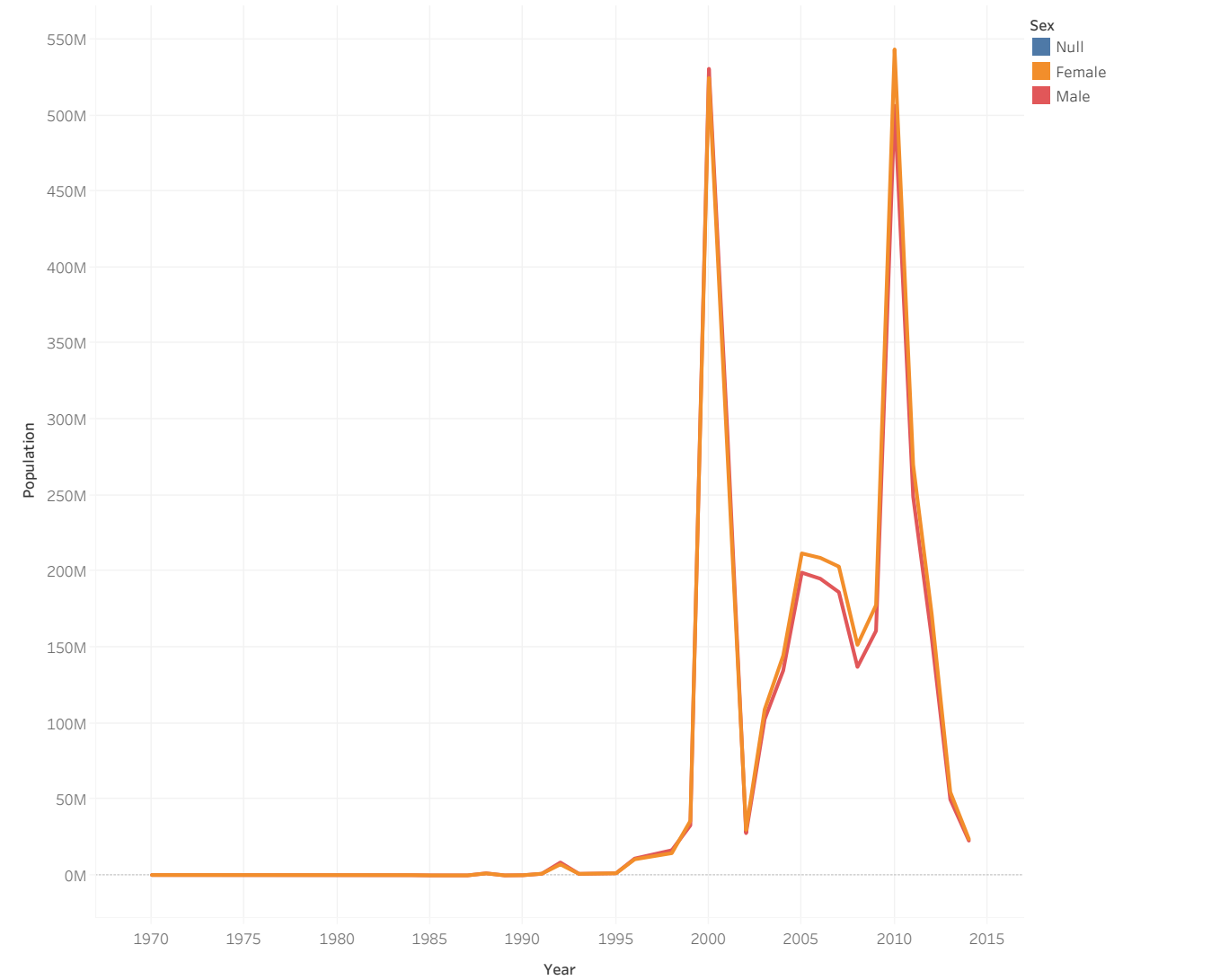
Story 1

this map represents all the countries accordi..	<b>This represents the population trends ov..</b>	This represents the population trends ov..	This represents cities with highest populati..	This represents countries with highes..	This piechart represents the popul..	This represents p..
-------------------------------------------------	---------------------------------------------------	--------------------------------------------	------------------------------------------------	-----------------------------------------	--------------------------------------	---------------------



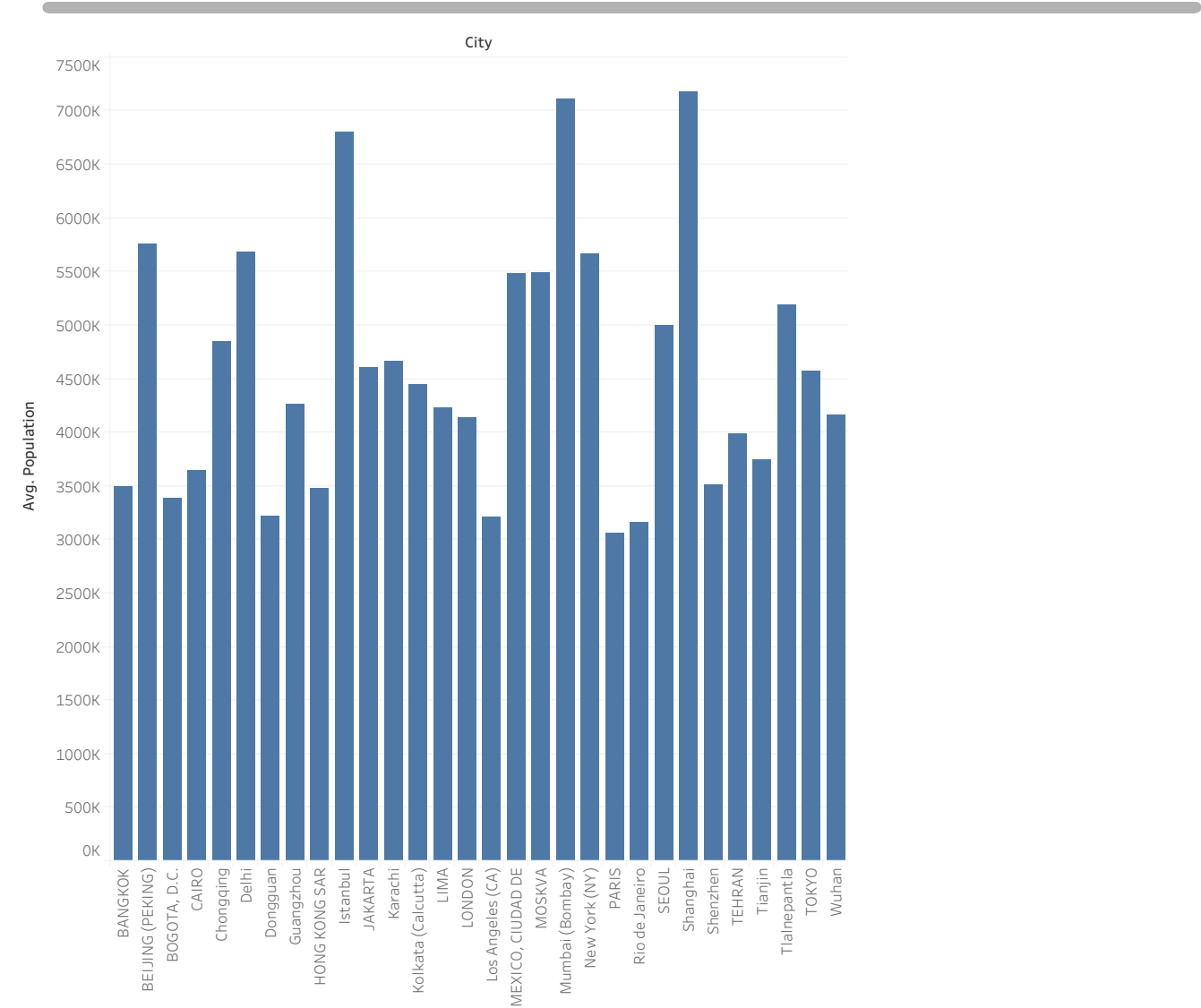
Story 1

- this map represents all the countries accordi..
- This represents the population trends ov..
- This represents the population trends ov..**
- This represents cities with highest populati..
- This represents countries with highes..
- This piechart represents the popul..
- This represents p..




Story 1

this map represents all th..	This represents the population trends ov..	This represents the population trends ov..	This represents cities with highest populati..	This represents countries with highes..	This piechart represents the popul..	This represents population of city b..
------------------------------	--------------------------------------------	--------------------------------------------	------------------------------------------------	-----------------------------------------	--------------------------------------	----------------------------------------



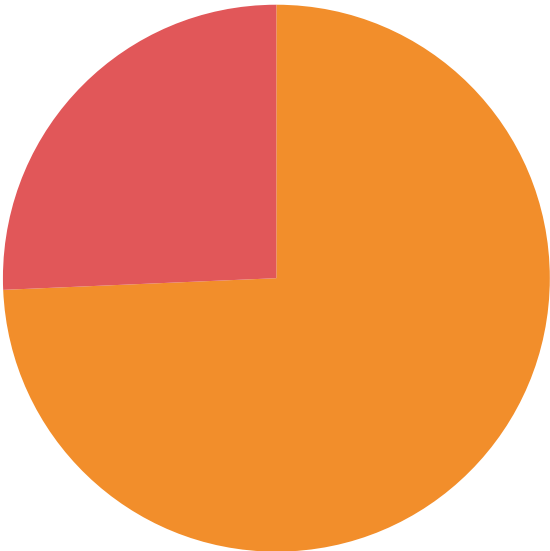
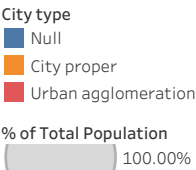
Story 1

this map represents a..	This represents the population trends ov..	This represents the population trends ov..	This represents cities with highest populati..	<b>This represents countries with highes..</b>	This piechart represents the popul..	This represents population of city by ..
----------------------------	-----------------------------------------------	-----------------------------------------------	---------------------------------------------------	----------------------------------------------------	-----------------------------------------	---------------------------------------------



# Story 1

this map represents a..	This represents the population trends ov..	This represents the population trends ov..	This represents cities with highest populati..	This represents countries with highes..	<b>This piechart represents the popul..</b>	This represents population of city by ..
----------------------------	-----------------------------------------------	-----------------------------------------------	---------------------------------------------------	--------------------------------------------	-------------------------------------------------	---------------------------------------------



## Story 1

this map  
represents a..

This represents the population trends ov..

This represents the population trends ov..

This represents cities  
with highest populati..

This represents  
countries with highes..

This piechart represents the popul..

This represents  
population of city by ..

[illegible]