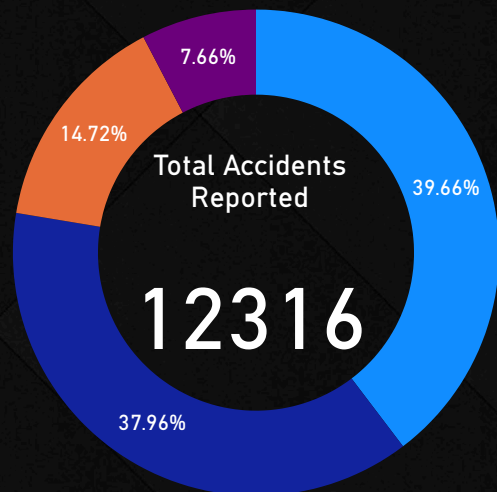


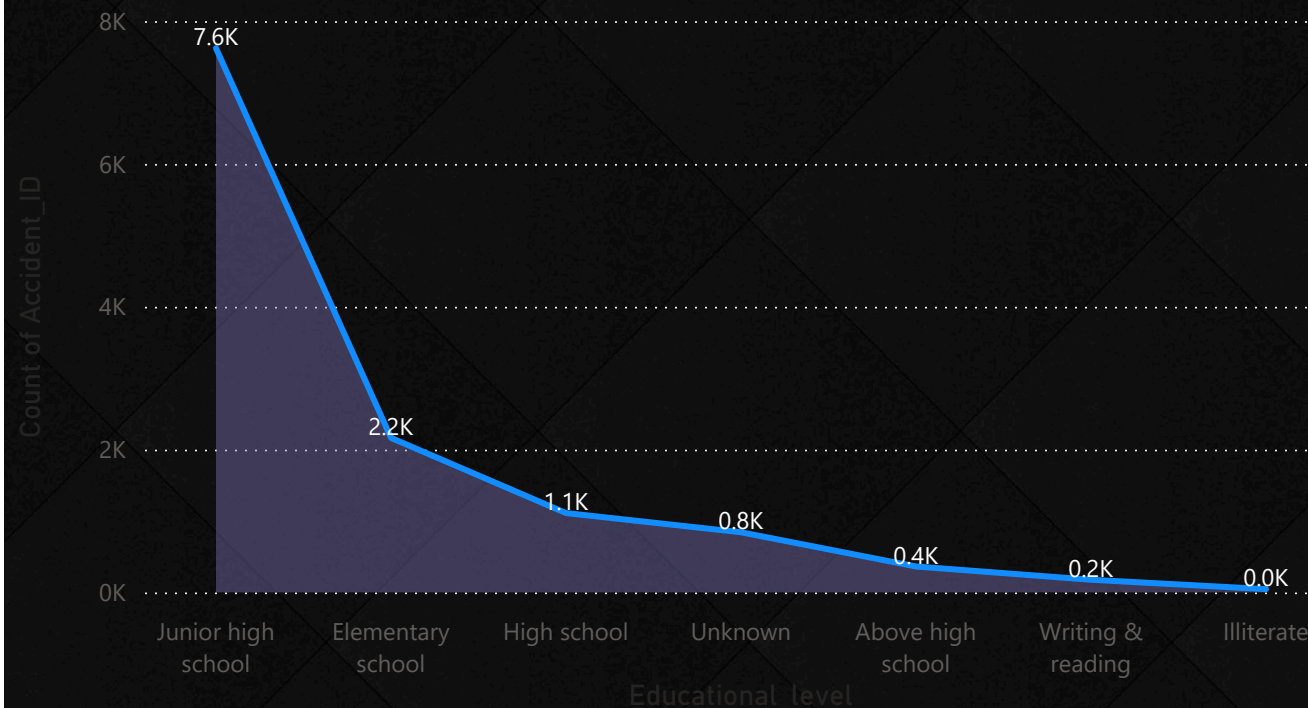
Accident Based on Age Group

Age_band_of_driver

- 18-30
- 31-50
- Over 51
- Under 18



Accident Based on Educational Level



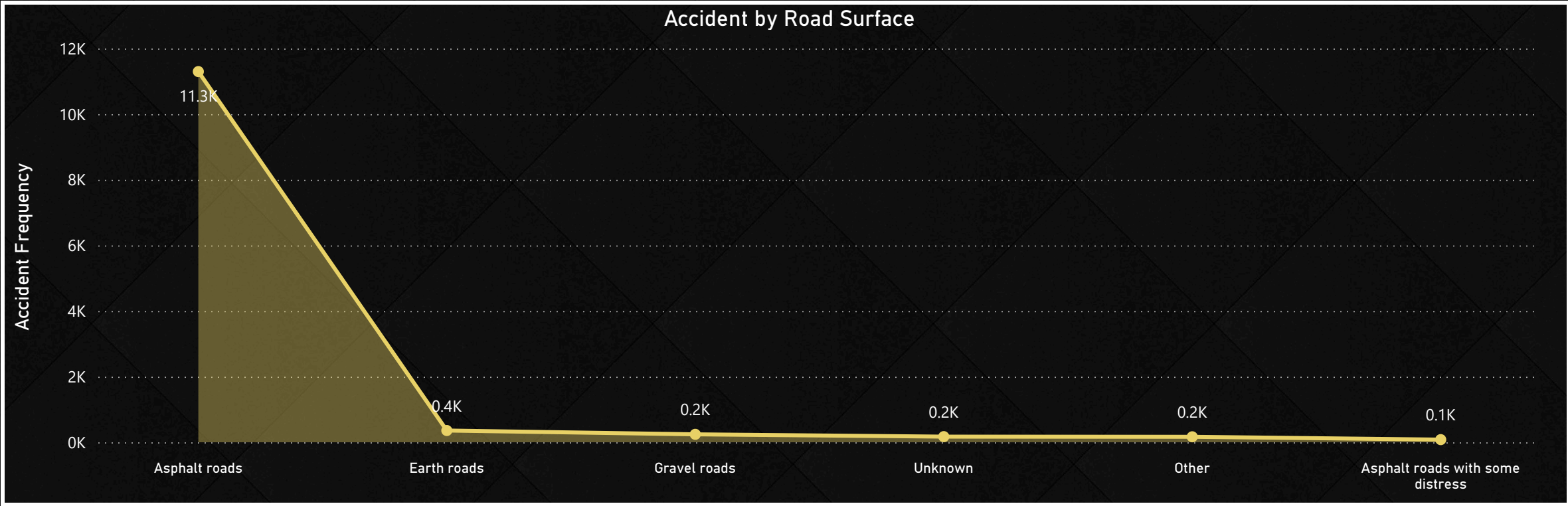
Accidents Based on Age



Lighting and Weather conditions affecting Traffic Rate

Light_conditions	Cloudy	Fog or mist	Normal	Other	Raining	Raining and Windy	Snow	Unknown	Windy	Total
Darkness - lights lit	52	2	2454	126	506	26	8	68	44	3286
Darkness - lights unlit			30		9				1	40
Darkness - no lighting	12		115	2	39		6	12	6	192
Daylight	61	8	7464	168	777	14	47	212	47	8798
Total	125	10	10063	296	1331	40	61	292	98	12316

Accident by Road Surface



Accident Count by Junction Type and Collision Type

Type_of_collision ▼	Crossing	No junction	O Shape	Other	T Shape	Unknown	X Shape	Y Shape	Total
With Train	1	2		1		1		4	9
Vehicle with vehicle collision	1528	2752	107	312	47	768	11	3249	8774
Unknown	22	60	1	7		15		64	169
Rollover	75	122	6	17		33		144	397
Other	1	8		3		2		12	26
Fall from vehicles	6	12	2			4		10	34
Collision with roadside-parked vehicles	9	18	1	1	1	7		17	54
Collision with roadside objects	332	541	24	75	7	153	1	653	1786
Collision with pedestrians	173	270	18	27	5	73		330	896
Collision with animals	30	52	5	2		22		60	171
Total	2177	3837	164	445	60	1078	12	4543	12316

CAUSE

Count of Accident by Cause

