



OVERVIEW

EARNINGS

7.59M

TOTAL REVENUE

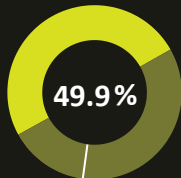
TOTAL RIDES BOOKED 47.98K

RIDES COMPLETED 43.22K

RIDES CANCELLED 4.76K

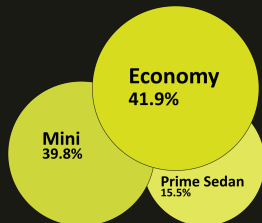
RIDE COMPLETION 90.08%

CANCELLATION RATE 9.92%

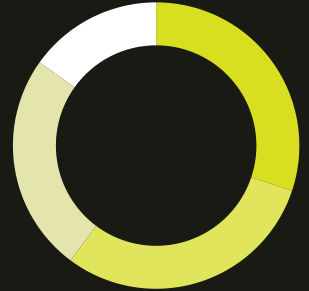
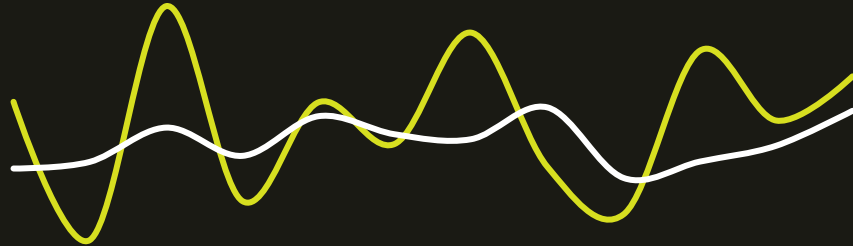


Nearly 50% of the user Preferred Cash Payment

Economy and Mini Rides are the most preferred

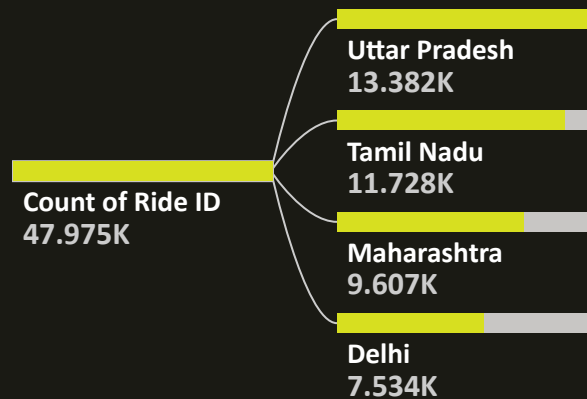


In 2022, revenue reached 3.82 million, while in 2023, it slightly decreased to 3.77 million, showing a small dip year-over-year



Morning (14.4k) and Evening (14.4k) lead in ride bookings, followed by Afternoon (11.8k), with Midnight having the lowest at 7.3k

The visual highlights Ride bookings by state, with Uttar Pradesh leading the chart, showcasing the highest number of rides compared to other states



DAYS

RIDES

Wednesday	6852
Tuesday	6900
Thursday	6797
Sunday	6966
Saturday	6791
Monday	6810
Friday	6859



OVERVIEW

EARNINGS

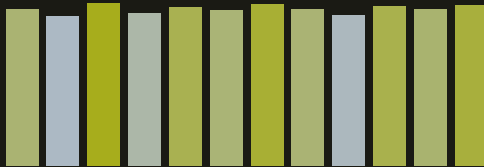
Rides

47.98K

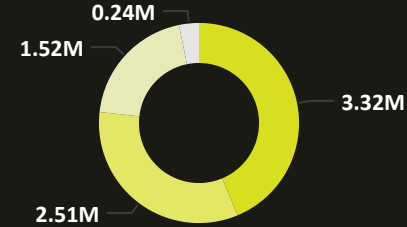


Revenue

7.59M



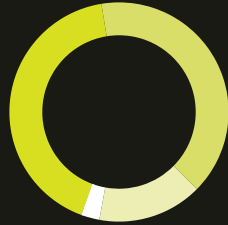
Sales Split by Regions



Sales Split by Regions



Top 3 Ride Types

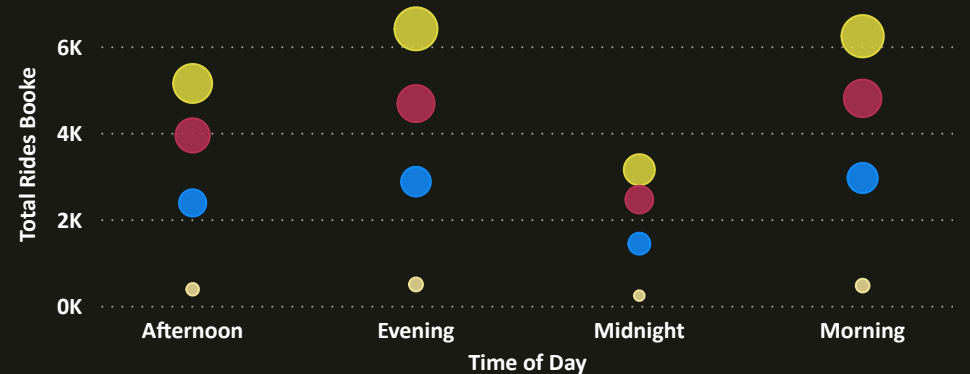


Ride Type	Revenue	Rides
Economy	3.18M	20.10K
Mini	3.03M	19.14K
Prime Sedan	1.17M	7.42K

Revenue by Payment Type



Rides by Time & Region



Year Quarter Month

