

Auto recovery contains some recovered files that haven't been opened.

View recovered files



Cost & Budget by Month

Projects
100

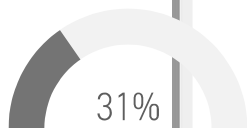
Tasks
300

Cost
\$518K

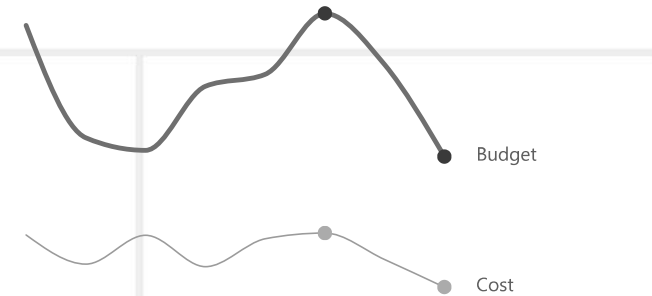
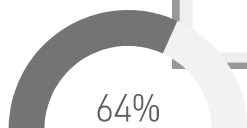
Budget
\$2M

profit
\$18K

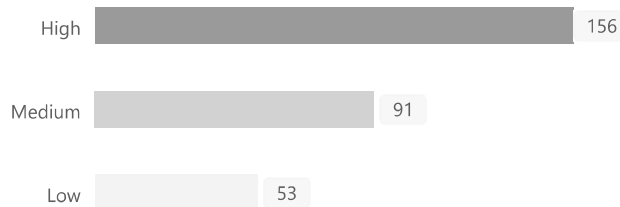
Budget Utilization



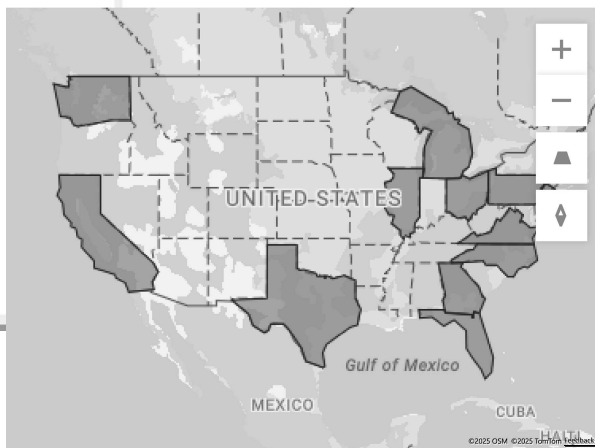
Task Completion



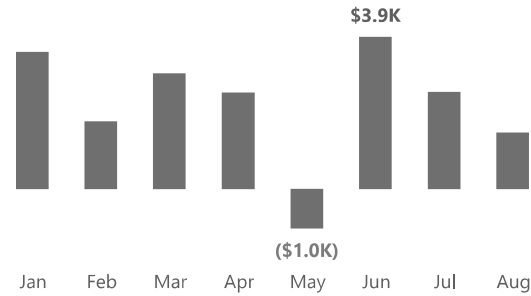
Tasks by Priority



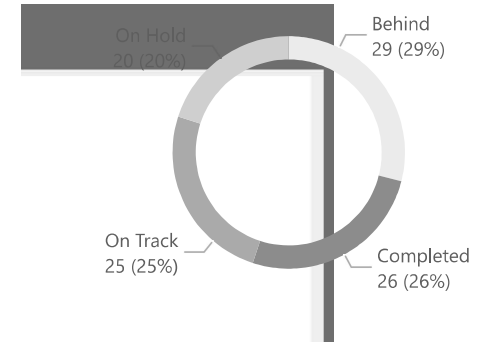
Tasks by Location



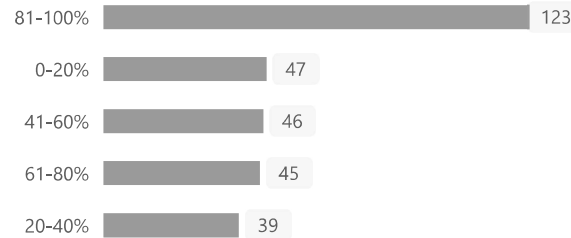
profit by Month



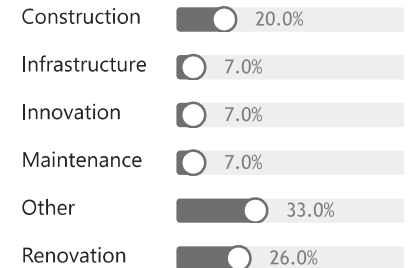
Projects by Project Status



Tasks by Progress Group



Task by Project Type



	PM	Tasks	Overdue	Cost	Budget	profit	Task Completion	Budget Utilization
	David	26	9	\$37,165	\$129,024	\$1,920	60.6%	28.8%
	Eve	42	17	\$65,643	\$240,784	\$3,028	65.9%	27.3%
	Ivy	39	17	\$81,656	\$228,001	(\$1,646)	66.3%	35.8%
	Grace	38	23	\$49,665	\$191,912	\$2,576	64.1%	25.9%
	Charlie	60	29	\$98,240	\$338,275	\$3,357	61.6%	29.0%
	Frank	16	5	\$25,955	\$77,055	\$1,737	63.9%	33.7%
	Bob	25	8	\$59,632	\$145,675	\$2,777	71%	40.9%
	Alice	54	24	\$100,465	\$336,554	\$3,887	59.7%	29.9%

Search



Earliest End Date and Sum of Progress by Task Status, Task Name, Project Name, Start Date and Project Manager

Completed In Progress Pending

