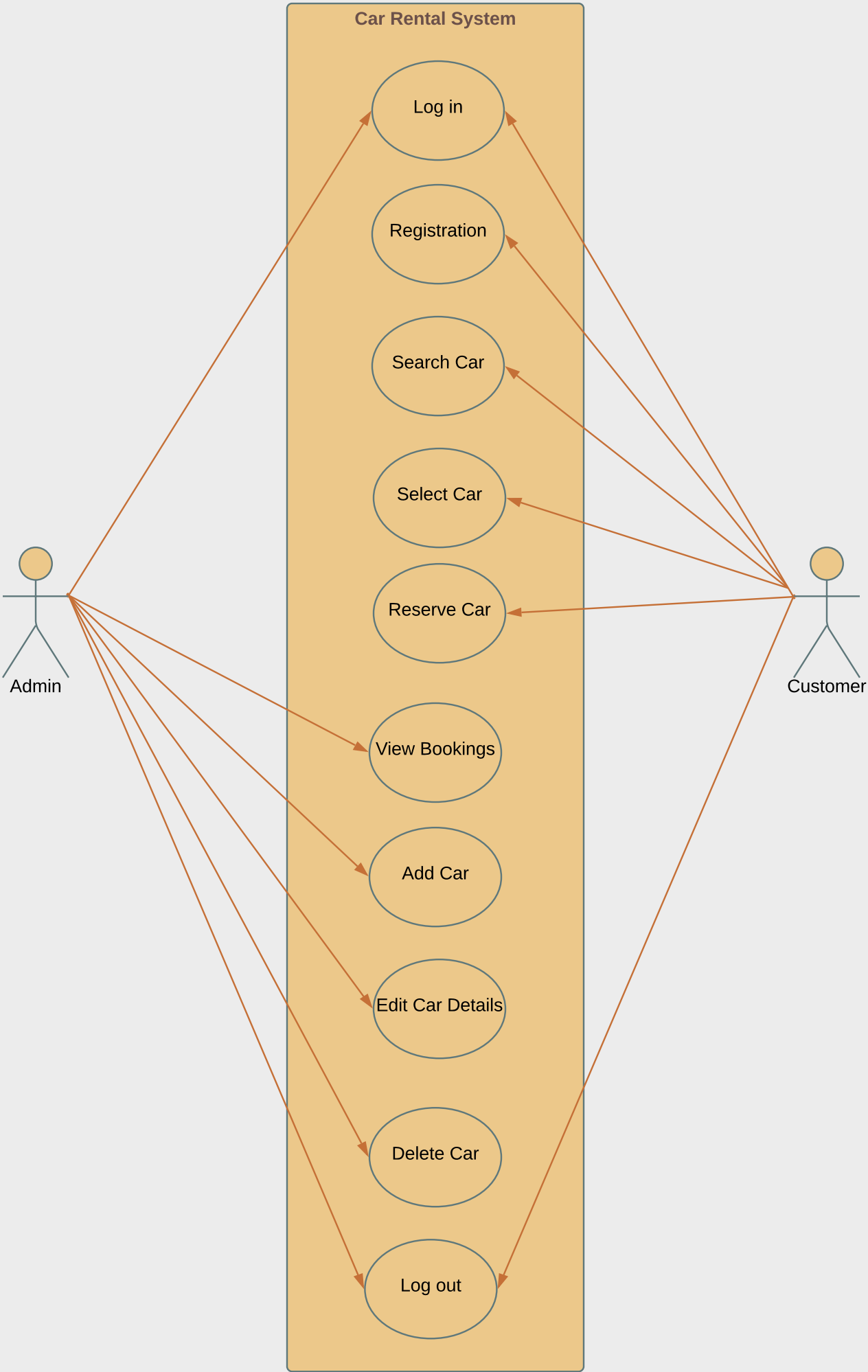
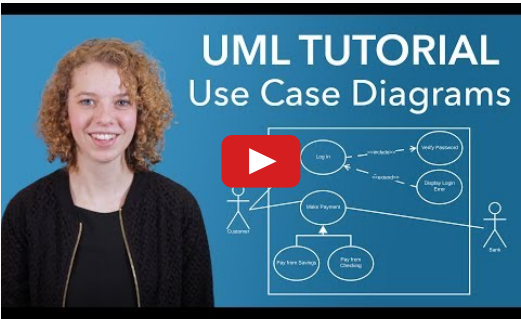


SE Rentals Use Case Diagram

Daniel Gebretsadik | Tensaey Ayalew | Eliilta Wondimu | Dawit Gelete | Benjamin Batte







****To watch the tutorial video, click "Present" in the top right menu bar.****



<https://www.youtube.com/watch?v=zid-MVo7M-E>

Learn how to edit this template

- 1. **Add text to a shape** by selecting it and typing.
- 2. To **format shapes** as you'd like, click on a shape and then click "Shape Options" , "Fill Color" , and "Line Color"  on the properties bar at the top of the canvas.
- 3. Hover over a shape and click on any red circle  to **add lines**.
- 4. **Add text to a line** by double-clicking the text or anywhere on the line and typing.
- 5. To **format lines**, click on a line use the properties bar at the top of the canvas.

Tutorials

(Hold Shift + ⌘ or Ctrl, then click)

Learn more about use case diagrams



Watch Lucidchart basic tutorials

Create your own

(Hold Shift + ⌘ or Ctrl, then click)