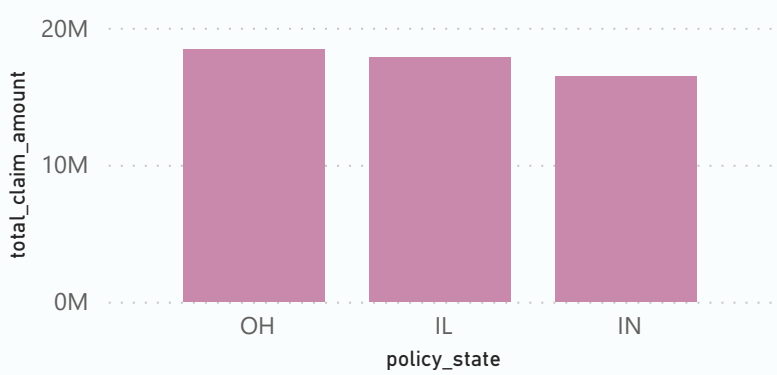
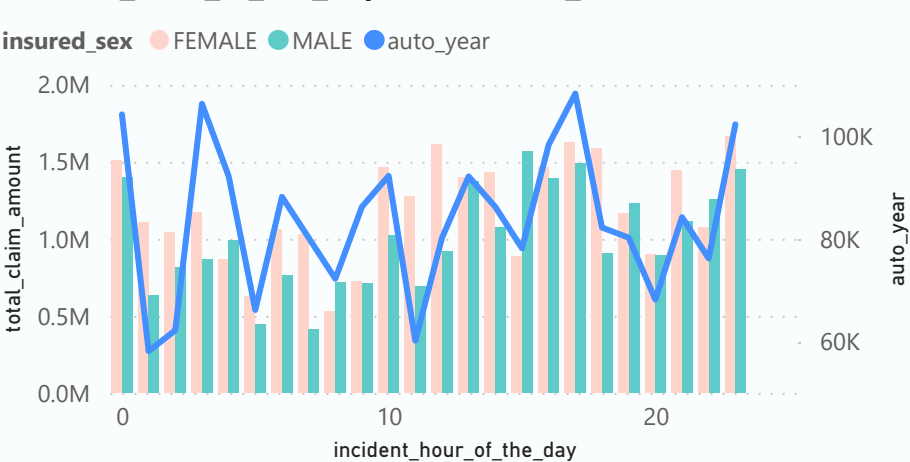


VISUALIZATION OF INSURANCE ANALYSIS

total_claim_amount by policy_state



total_claim_amount and auto_year by incident_hour_of_the_day and insured_sex



206	FEMALE	357
bodily_injuries	insured_sex	number_of_veh...
OH		
policy_state		

176	FEMALE	329
bodily_injuries	insured_sex	number_of_veh...
IL		
policy_state		

165	MALE	316
bodily_injuries	insured_sex	number_of_veh...

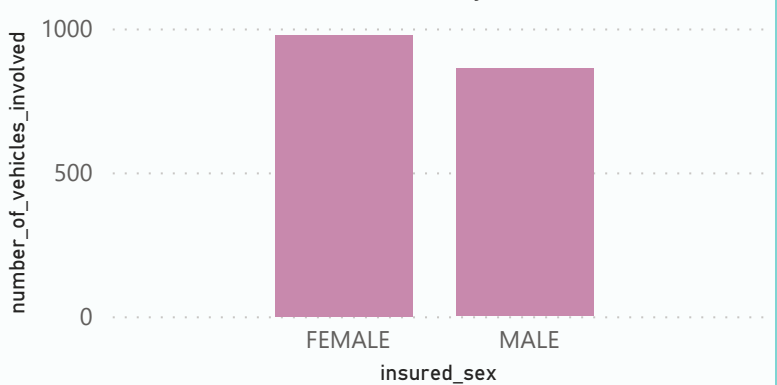
52.76K

Average of total_claim...

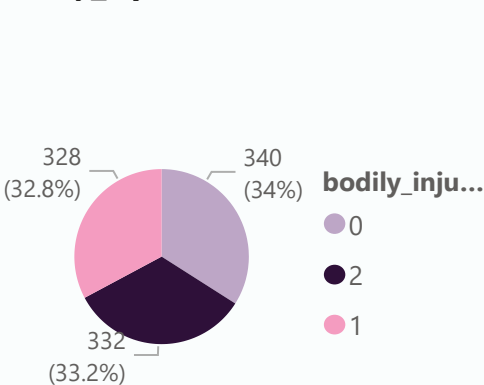
7.40K

Average of property_clai...

number_of_vehicles_involved by insured_sex



Count of policy_state by bodily_injuries



auto_year	incident_date	incident_state	insured_sex	total_claim_amount	policy_state
8028	1/15/2015 0:00	SC	FEMALE	143330	OH
8013	1/20/2015 0:00	SC	MALE	287880	IL
8012	2/17/2015 0:00	NY	MALE	167590	IN
8010	1/24/2015 0:00	SC	FEMALE	173990	OH
8008	02-06-2015 00:00	NY	FEMALE	277050	IN
8005	01-07-2015 00:00	NY	MALE	270590	IL
6035	01-07-2015 00:00	SC	FEMALE	170120	IL
6033	2/14/2015 0:00	SC	MALE	219730	IN
6032	01-12-2015 00:00	SC	FEMALE	180870	IN
6031	02-02-2015 00:00	NY	MALE	122690	IL
6031	02-09-2015 00:00	WV	FEMALE	86310	OH
6030	1/31/2015 0:00	NY	FEMALE	130100	IL

2005103

52761940