

Streaming Content Dashboard

20MIA1097, Tanmay Tiwari, Vellore Institute of Technology, Chennai, India

ABSTRACT

As we all know in today's world data analysis and visualization is becoming important thing because of the way the human brain processes information, using charts or graphs to visualize large amounts of complex data is easier than poring over spreadsheets or reports. Data visualization is a quick, easy way to convey concepts in a universal manner – and you can experiment with different scenarios by making slight adjustments. Now a days people do not want to waste any time on viewing bad shows and they first look at the ratings and later they decide what to see. According to this situation we designed our project to make streaming content dashboard which will enable us to visualize all the famous shows in every aspect we can understand in a clear way. We also clustered the combined data from Netflix, Hulu, Disney Plus and Amazon Prime using K-Means and created a recommendation system to find similar movies to what the viewer has watched.

KEYWORD

Netflix, Hulu, Disney Plus, Amazon Prime, recommendation system, text clustering, data visualization and analytics, OTT Content and k-means algorithms

1. INTRODUCTION

Recommender Systems (RSs) are characterized by the capability of filtering large information spaces and selecting the items that are likely to be more interesting and attractive to a user.

OTT Platforms are the biggest users of recommendation systems. So, in this Project we aim to visualize the content library of top OTT Platforms like Netflix, Disney Plus, Hulu and Amazon Prime. While doing this we will also discover correlations and recurring patterns in the dataset with interesting inferences.

Finally, we will see how the recommendation engine works to deliver similar content as quickly as possible.

2. About The Dataset

For this project we will use 4 datasets containing of listings of all the movies and tv shows

available on Netflix, Hulu, Disney Plus and Amazon Prime, along with details such as - cast, directors, ratings, release year, duration, etc. In total there are approximately 22k observations. It is obtained from Kaggle Open-Source Dataset Library ([Source](#)).

2.1 Feature components for analysis & visualization

For this visualization and analysis, we use feature attributes from the dataset, namely,

- Type
- Title
- Director
- Cast
- Country
- Date Added
- Release Year
- Rating
- Duration
- Listed In
- Description

Each individual dataset contains all the following attributes. During the project we will combine all 4 datasets into one and then we will append a column denoting the OTT platform.

3. Design and flow of models

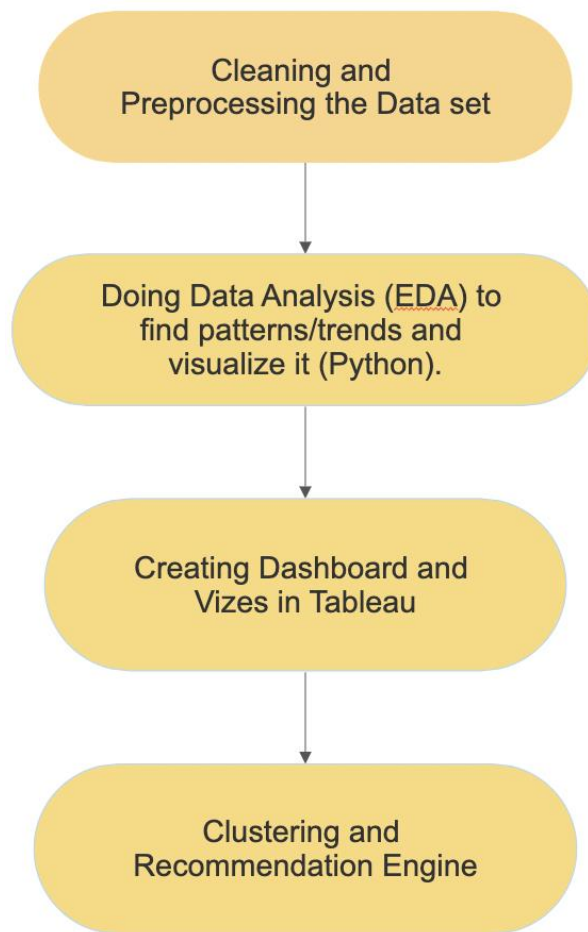


Fig.1 design and flow of model

For the Visualization we have used the following modules and analysis parameters:

3.1 Module 1: data cleaning and dataset analysis

After Importing the data set, we need to clean it and analyze what data we were able to collect. After this we can easily plan which parameters to visualize.

3.2 Module 2: Doing Data Analysis (EDA) to find patterns/trends and visualize it (Python).

The attributes from the obtained data set are compared with each other to find correlations and dependencies and then these are visualized using different types of graphs. We can use these graphs to visualize common trends in the dataset.

3.3 Module 3: Creating Dashboard and Vizes in Tableau

We then use Tableau to further Visualize the Dataset and create interactive Dashboards. We found Tableau to be an incredibly versatile and powerful tool for this purpose.

3.4 Module 4: Clustering and Recommendation Engine

We will use K-Means clustering to cluster similar data. We then append the cluster id generated to the combined dataset to facilitate the recommendation engine

K-means

K-means algorithm is an iterative algorithm that tries to partition the dataset into K pre-defined distinct non-overlapping subgroups (clusters) where each data point belongs to only one group. It tries to make the intra-cluster data points as similar as possible while also keeping the clusters as different (far) as possible.

The way kmeans algorithm works is as follows:

1. Specify number of clusters K .
2. Initialize centroids by first shuffling the dataset and then randomly selecting K data points for the centroids without replacement.
3. Keep iterating until there is no change to the centroids.
4. Compute the sum of the squared distance between data points and all centroids.
5. Assign each data point to the closest cluster (centroid).

Compute the centroids for the clusters by taking the average of the all-data points that belong to each cluster.

The objective function is:

$$J = \sum_{i=1}^m \sum_{k=1}^K w_{ik} \|x^i - \mu_k\|^2$$

Recommendation Engine

The recommendation Engine takes a Movie or Show Title as an input. It then finds the cluster id of that entry. It uses the cluster id to reduce the search space.

Now it runs a text similarity check between the description of entered show or movie to find similar content from that cluster.

Thus, using K-Means and Text Similarity, it achieves fast and accurate results.

4. IMPLEMENTATION

4.1 First we import modules and datasets.

Importing all the libraries and modules

First import the libraries to better analyze the data set. Here matplotlib and plotly are used for visualization and word cloud.

```
[ ] import pandas as pd
import numpy as np
import plotly.express as px
import plotly.graph_objects as go
import matplotlib.pyplot as plt
import seaborn as sns
import plotly.io as pio
from plotly.offline import iplot
from plotly.subplots import make_subplots
from wordcloud import WordCloud, STOPWORDS
import random
import re
```

Add text cell

▼ In the following codes

df1- Amazon Prime Dataset

df2- Hulu Dataset

df3 - Disney Plus Dataset

df4 - Netflix Dataset

+ Code

+ Text

```
[ ] df1 = pd.read_csv("amazon_prime_titles.csv", delimiter=";", encoding="latin-1", parse_dates=["date_added"], index_col=["show_id"])
df2 = pd.read_csv("hulu_titles.csv", delimiter=";", encoding="latin-1", parse_dates=["date_added"], index_col=["show_id"])
df3 = pd.read_csv("disney_plus_titles.csv", delimiter=";", encoding="latin-1", parse_dates=["date_added"], index_col=["show_id"])
df4 = pd.read_csv("netflix_titles.csv", delimiter=";", encoding="latin-1", parse_dates=["date_added"], index_col=["show_id"])
```

4.2 Dataset Analysis

<div>df1.dtypes</div> <table border="1"> <tr><td>type</td><td>object</td></tr> <tr><td>title</td><td>object</td></tr> <tr><td>director</td><td>object</td></tr> <tr><td>cast</td><td>object</td></tr> <tr><td>country</td><td>object</td></tr> <tr><td>date_added</td><td>datetime64[ns]</td></tr> <tr><td>release_year</td><td>int64</td></tr> <tr><td>rating</td><td>object</td></tr> <tr><td>duration</td><td>object</td></tr> <tr><td>listed_in</td><td>object</td></tr> <tr><td>description</td><td>object</td></tr> <tr><td>dtype:</td><td>object</td></tr> </table>	type	object	title	object	director	object	cast	object	country	object	date_added	datetime64[ns]	release_year	int64	rating	object	duration	object	listed_in	object	description	object	dtype:	object	<div>[] print("The size and shape of dataset 1")</div> <pre>print(df1.size) print(df1.shape)</pre> <p>The size and shape of dataset 1 106348 (9668, 11)</p> <div>[] print("The size and shape of dataset 2")</div> <pre>print(df2.size) print(df2.shape)</pre> <p>The size and shape of dataset 2 33803 (3073, 11)</p> <div>[] print("The size and shape of dataset 3")</div> <pre>print(df3.size) print(df3.shape)</pre> <p>The size and shape of dataset 3 15950 (1450, 11)</p> <div>[] print("The size and shape of dataset 4")</div> <pre>print(df4.size) print(df4.shape)</pre> <p>The size and shape of dataset 4 96877 (8807, 11)</p>	<div>df2.dtypes</div> <table border="1"> <tr><td>type</td><td>object</td></tr> <tr><td>title</td><td>object</td></tr> <tr><td>director</td><td>object</td></tr> <tr><td>cast</td><td>float64</td></tr> <tr><td>country</td><td>object</td></tr> <tr><td>date_added</td><td>datetime64[ns]</td></tr> <tr><td>release_year</td><td>int64</td></tr> <tr><td>rating</td><td>object</td></tr> <tr><td>duration</td><td>object</td></tr> <tr><td>listed_in</td><td>object</td></tr> <tr><td>description</td><td>object</td></tr> <tr><td>dtype:</td><td>object</td></tr> </table>	type	object	title	object	director	object	cast	float64	country	object	date_added	datetime64[ns]	release_year	int64	rating	object	duration	object	listed_in	object	description	object	dtype:	object	<div>df3.dtypes</div> <table border="1"> <tr><td>type</td><td>object</td></tr> <tr><td>title</td><td>object</td></tr> <tr><td>director</td><td>object</td></tr> <tr><td>cast</td><td>object</td></tr> <tr><td>country</td><td>object</td></tr> <tr><td>date_added</td><td>datetime64[ns]</td></tr> <tr><td>release_year</td><td>int64</td></tr> <tr><td>rating</td><td>object</td></tr> <tr><td>duration</td><td>object</td></tr> <tr><td>listed_in</td><td>object</td></tr> <tr><td>description</td><td>object</td></tr> <tr><td>dtype:</td><td>object</td></tr> </table>	type	object	title	object	director	object	cast	object	country	object	date_added	datetime64[ns]	release_year	int64	rating	object	duration	object	listed_in	object	description	object	dtype:	object	<div>df4.dtypes</div> <table border="1"> <tr><td>type</td><td>object</td></tr> <tr><td>title</td><td>object</td></tr> <tr><td>director</td><td>object</td></tr> <tr><td>cast</td><td>object</td></tr> <tr><td>country</td><td>object</td></tr> <tr><td>date_added</td><td>datetime64[ns]</td></tr> <tr><td>release_year</td><td>int64</td></tr> <tr><td>rating</td><td>object</td></tr> <tr><td>duration</td><td>object</td></tr> <tr><td>listed_in</td><td>object</td></tr> <tr><td>description</td><td>object</td></tr> <tr><td>dtype:</td><td>object</td></tr> </table>	type	object	title	object	director	object	cast	object	country	object	date_added	datetime64[ns]	release_year	int64	rating	object	duration	object	listed_in	object	description	object	dtype:	object
type	object																																																																																																			
title	object																																																																																																			
director	object																																																																																																			
cast	object																																																																																																			
country	object																																																																																																			
date_added	datetime64[ns]																																																																																																			
release_year	int64																																																																																																			
rating	object																																																																																																			
duration	object																																																																																																			
listed_in	object																																																																																																			
description	object																																																																																																			
dtype:	object																																																																																																			
type	object																																																																																																			
title	object																																																																																																			
director	object																																																																																																			
cast	float64																																																																																																			
country	object																																																																																																			
date_added	datetime64[ns]																																																																																																			
release_year	int64																																																																																																			
rating	object																																																																																																			
duration	object																																																																																																			
listed_in	object																																																																																																			
description	object																																																																																																			
dtype:	object																																																																																																			
type	object																																																																																																			
title	object																																																																																																			
director	object																																																																																																			
cast	object																																																																																																			
country	object																																																																																																			
date_added	datetime64[ns]																																																																																																			
release_year	int64																																																																																																			
rating	object																																																																																																			
duration	object																																																																																																			
listed_in	object																																																																																																			
description	object																																																																																																			
dtype:	object																																																																																																			
type	object																																																																																																			
title	object																																																																																																			
director	object																																																																																																			
cast	object																																																																																																			
country	object																																																																																																			
date_added	datetime64[ns]																																																																																																			
release_year	int64																																																																																																			
rating	object																																																																																																			
duration	object																																																																																																			
listed_in	object																																																																																																			
description	object																																																																																																			
dtype:	object																																																																																																			

Here we can see the size and attributes of the dataset. All data is in correct form except cast in df2 (Hulu) which is in float64 format. We will resolve that in pre processing

4.3 Data Cleaning and Preprocessing

DATA CLEANING

We will go through all 4 datasets to clean them.

```
[ ] df1["date_added"] = df1["date_added"].dt.year
df1["date_added"].unique()

array([2021., nan])
```

```
[ ] df1["date_added"].fillna(0, inplace=True)
df1["date_added"] = df1["date_added"].astype(int)
df1.head()
```

	type	title	director	cast	country	date_added	release_year	rating	duration	listed_in	description
show_id											
s1	Movie	The Grand Seduction	Don McKellar	Brendan Gleeson, Taylor Kitsch, Gordon Pinsent	Canada	2021	2014	NaN	113 min	Comedy, Drama	A small fishing village must procure a local d...
s2	Movie	Take Care Good Night	Girish Joshi	Mahesh Manjrekar, Abhay Mahajan, Sachin Khedekar	India	2021	2018	13+	110 min	Drama, International	A Metro Family decides to fight a Cyber Crimin...
s3	Movie	Secrets of Deception	Josh Webber	Tom Sizemore, Lorenzo Lamas, Robert LaSardo, R...	United States	2021	2017	NaN	74 min	Action, Drama, Suspense	After a man discovers his wife is cheating on ...
s4	Movie	Pink: Staying True	Sonia Anderson	Interviews with: Pink, Adele, Beyonc�, Britne...	United States	2021	2014	NaN	69 min	Documentary	Pink breaks the mold once again, bringing her ...
s5	Movie	Monster Maker	Giles Foster	Harry Dean Stanton, Kieran O'Brien, George Cos...	United Kingdom	2021	1989	NaN	45 min	Drama, Fantasy	Teenage Matt Banting wants to work with a famo...

```
[ ] df1.loc[df1["date_added"]==0, ]
```

	type	title	director	cast	country	date_added	release_year	rating	duration	listed_in	description
show_id											
s17	Movie	Zombies	Glenn Miller	Marcus Anderson, Kaiwi Lyman, Andrew Asper	NaN	0	2016	13+	87 min	Horror, Science Fiction	When a strange virus quickly spreads through a...
s18	TV Show	Zoo Babies	NaN	Narrator - Gillian Barlett	NaN	0	2008	ALL	1 Season	Kids, Special Interest	A heart warming and inspiring series that welc...
s19	TV Show	Zo�� Coombs Marr: Bossy Bottom	NaN	Zo�� Coombs Marr	NaN	0	2020	18+	1 Season	Comedy, Talk Show and Varietv	Zo�� Coombs Marr has been on hiatus. Sort of. ...

Here we transform the date_added and date_released fields to extract years from it. We also check for and remove Null values. We do the same for all dataset.

```
[ ] df1.info()

<class 'pandas.core.frame.DataFrame'>
Index: 9668 entries, s1 to s9668
Data columns (total 11 columns):
#   Column          Non-Null Count  Dtype
---  -
0    type             9668 non-null   object
1    title            9668 non-null   object
2    director         7586 non-null   object
3    cast             8435 non-null   object
4    country          672 non-null    object
5    date_added       9668 non-null   int64
6    release_year     9668 non-null   int64
7    rating           9331 non-null   object
8    duration         9668 non-null   object
9    listed_in        9668 non-null   object
10   description       9668 non-null   object
dtypes: int64(2), object(9)
memory usage: 906.4+ KB
```

```
[ ] df1.duplicated().sum()
```

```
0
```

```
[ ] df1.fillna("No Data", inplace=True)
df1.isnull().sum()
```

```
type          0
title         0
director      0
cast          0
country       0
date_added    0
release_year  0
rating        0
duration      0
listed_in     0
description    0
dtype: int64
```

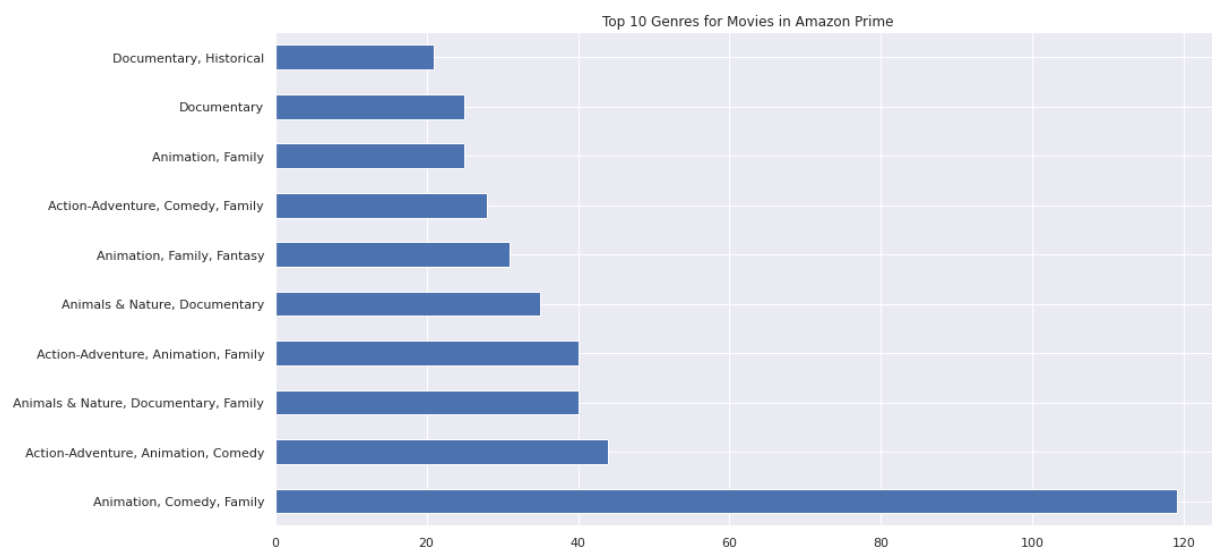
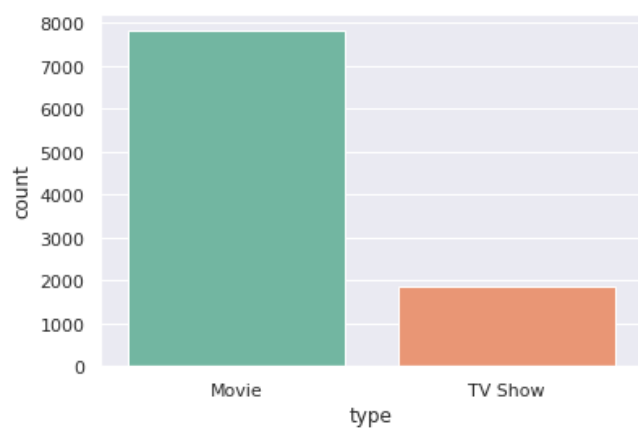
FOR DATASET 2(HULU), we will also convert float64 to string

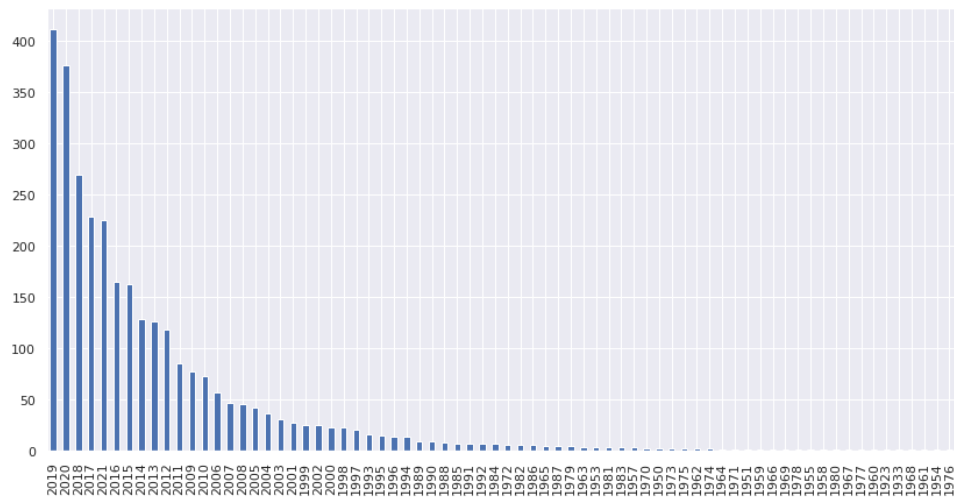
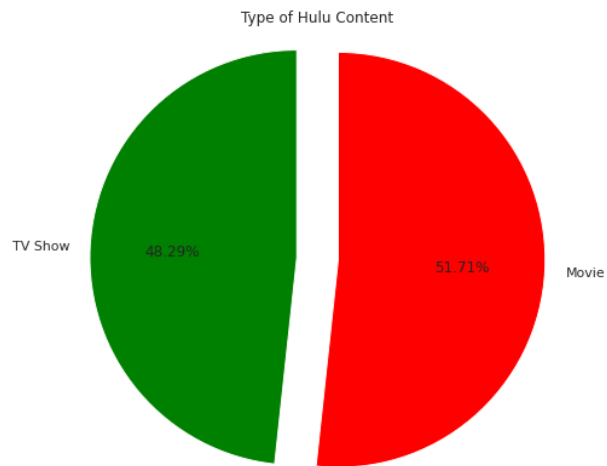
```
[ ] df2['cast'] = df2['cast'].astype(str)
```

Here, we check the datasets for null and duplicated values as well as missing data. We also convert the float64 column from Hulu dataset to String format.

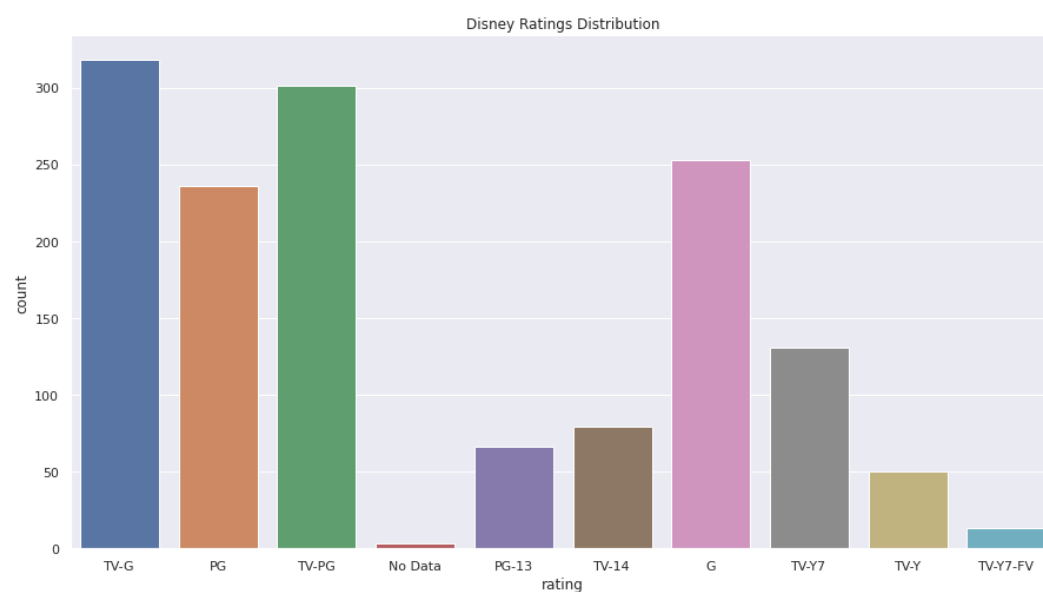
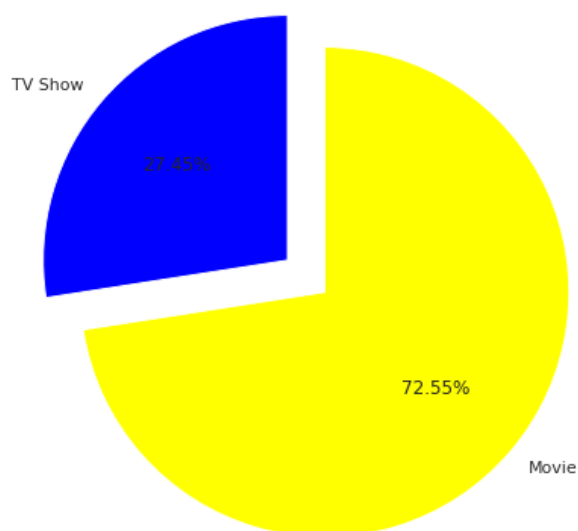
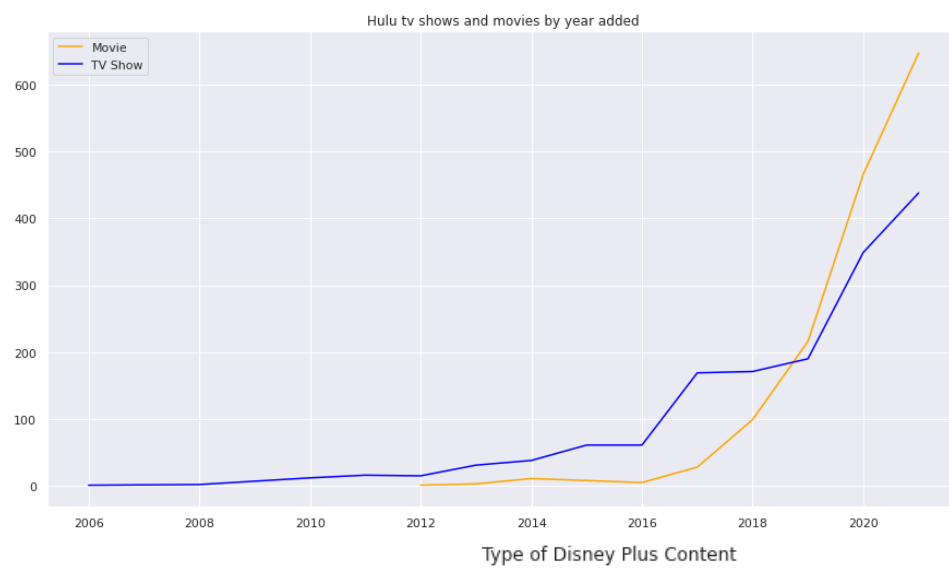
4.4 Visualization of Datasets

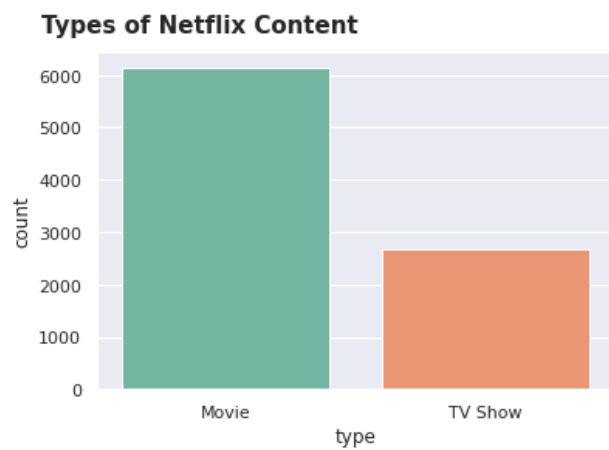
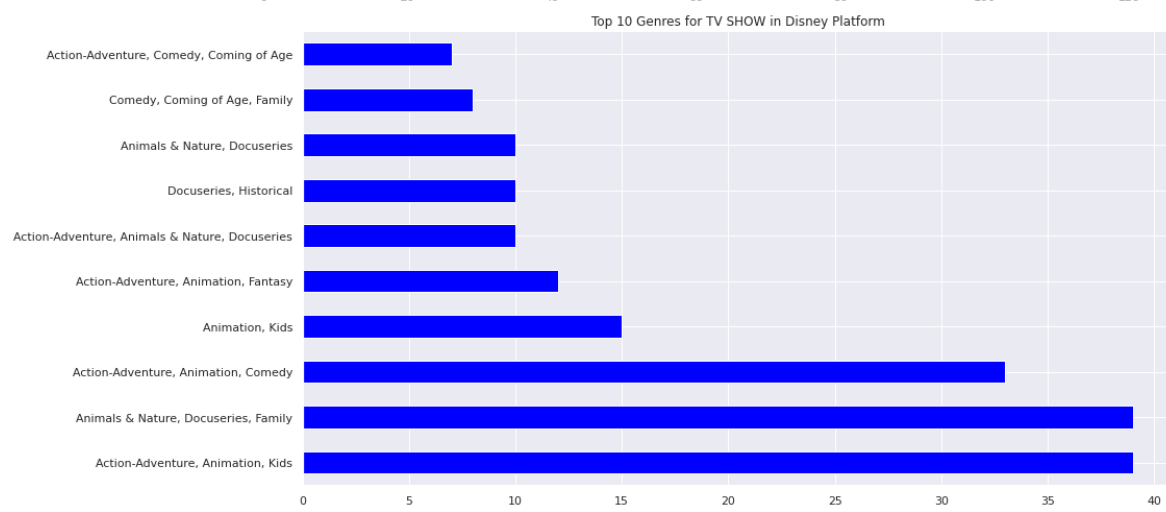
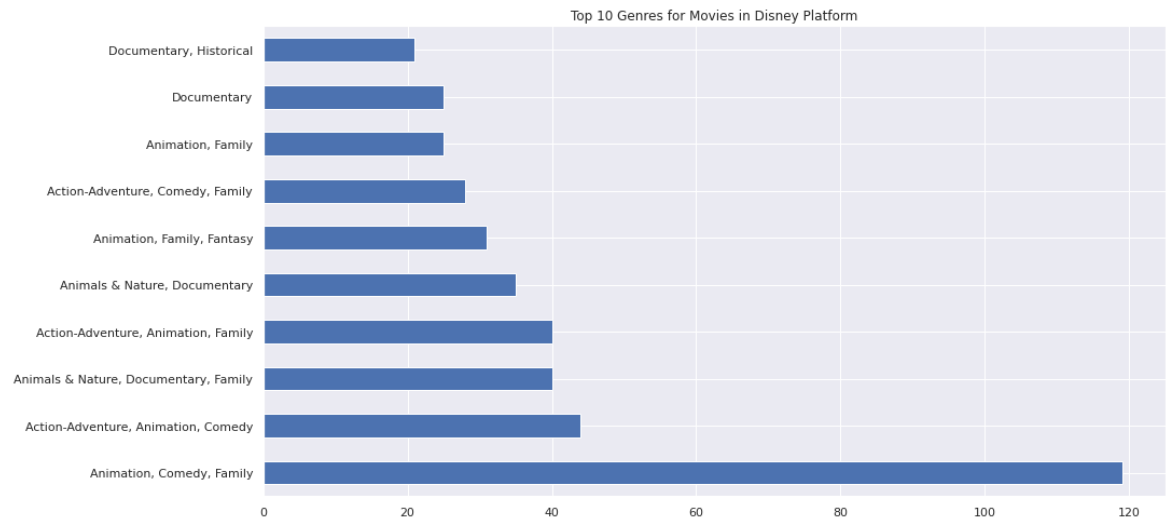
Types of Amazon Prime Content

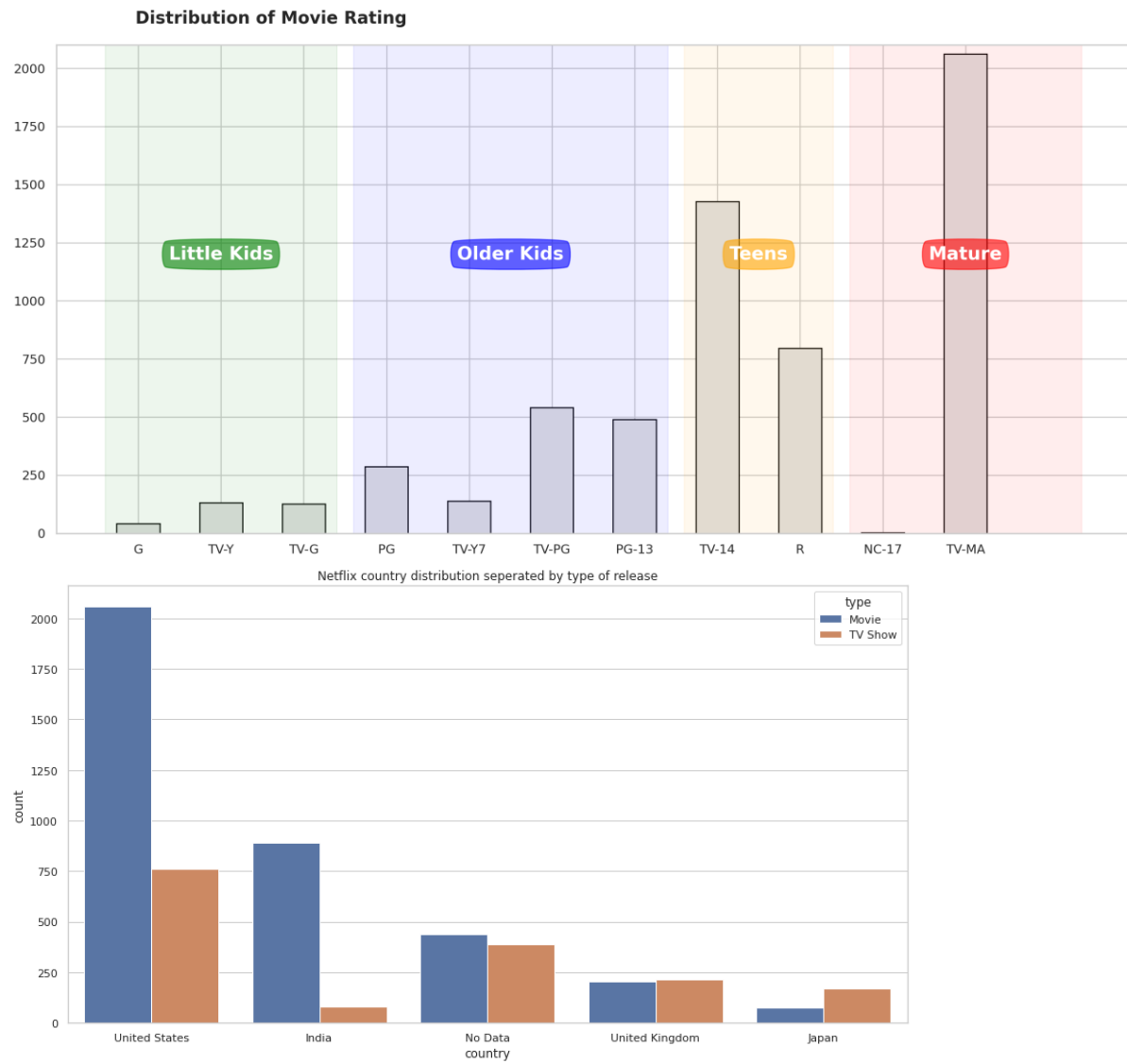




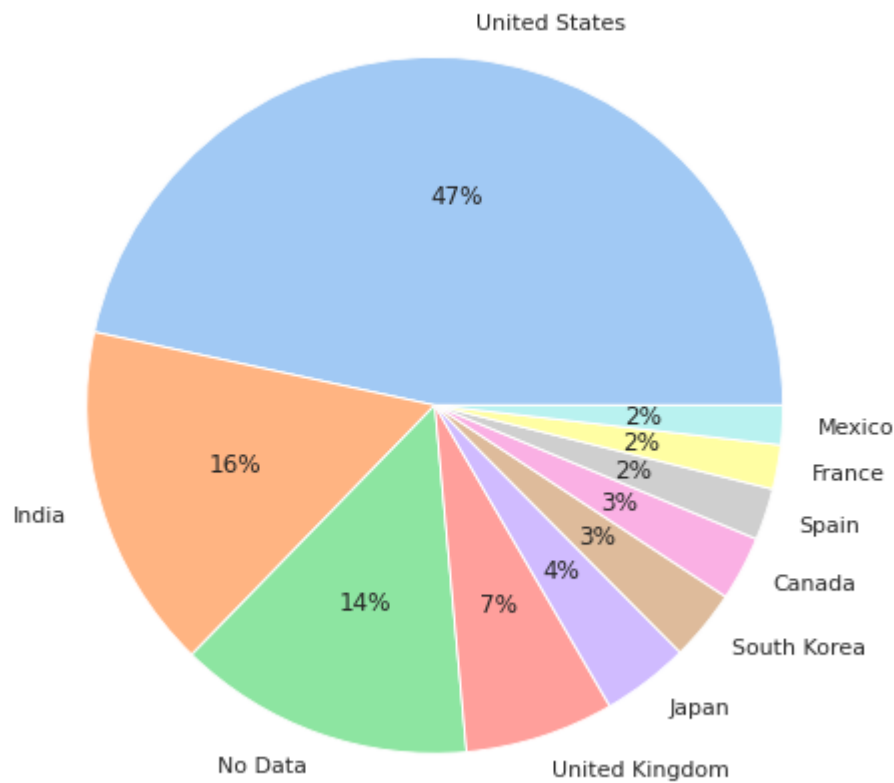
Content by their Release year on Hulu



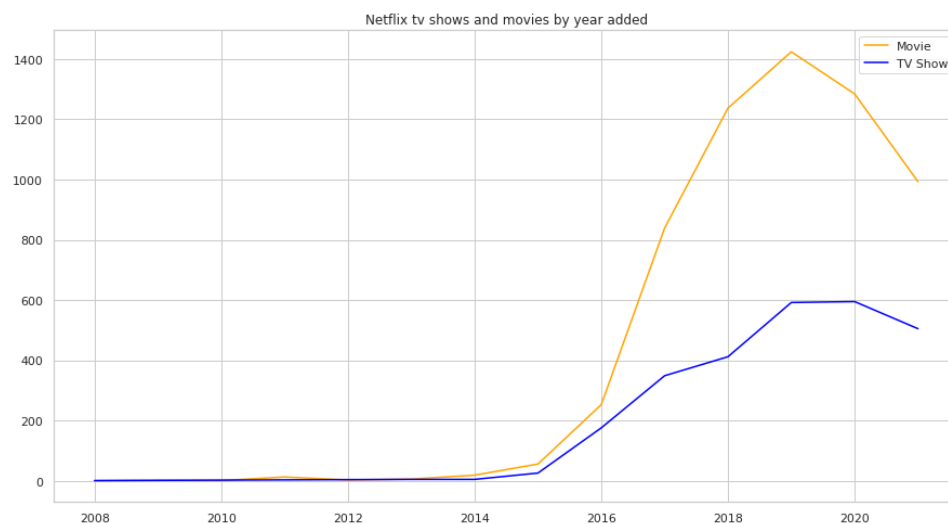




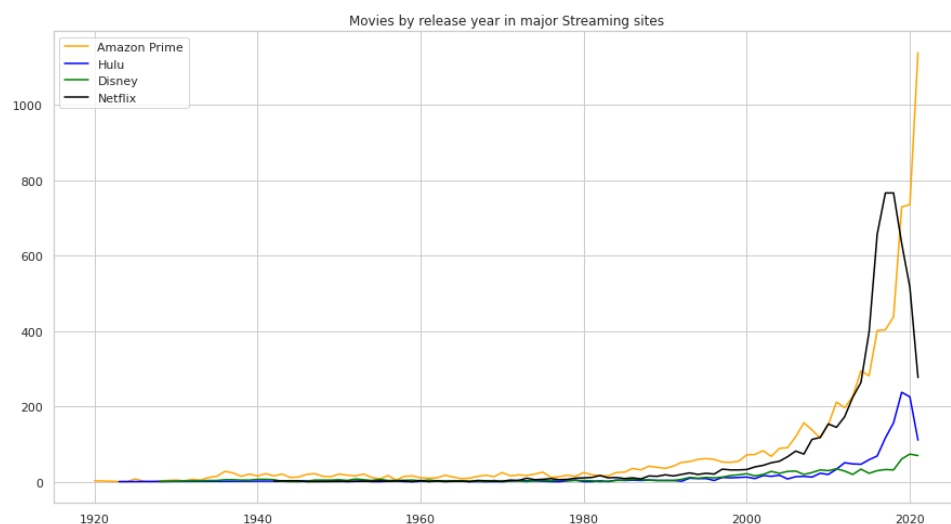
Distribution of release by country (top 10)



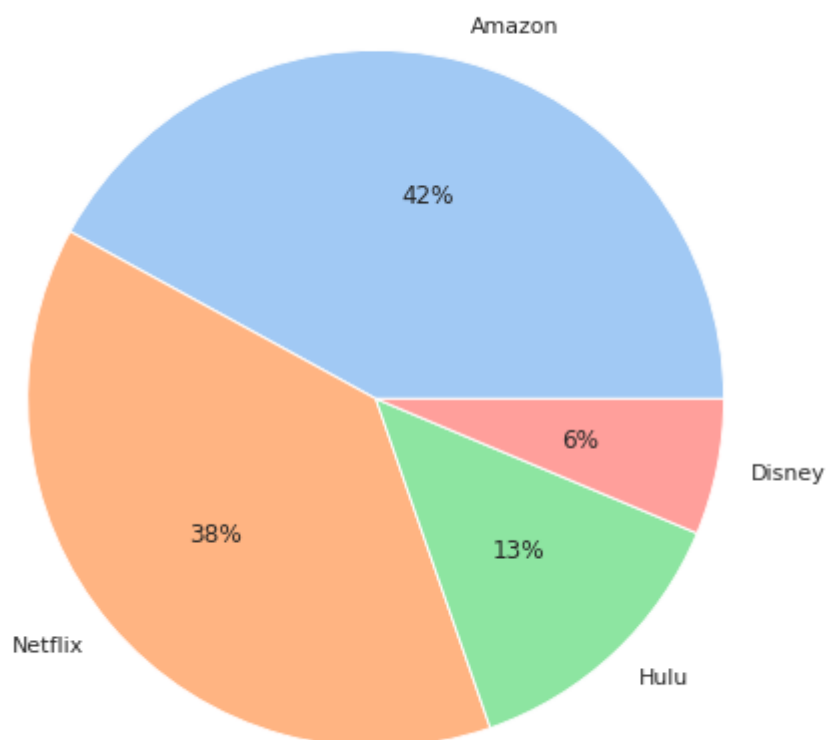
Top 10 Country by content type in country

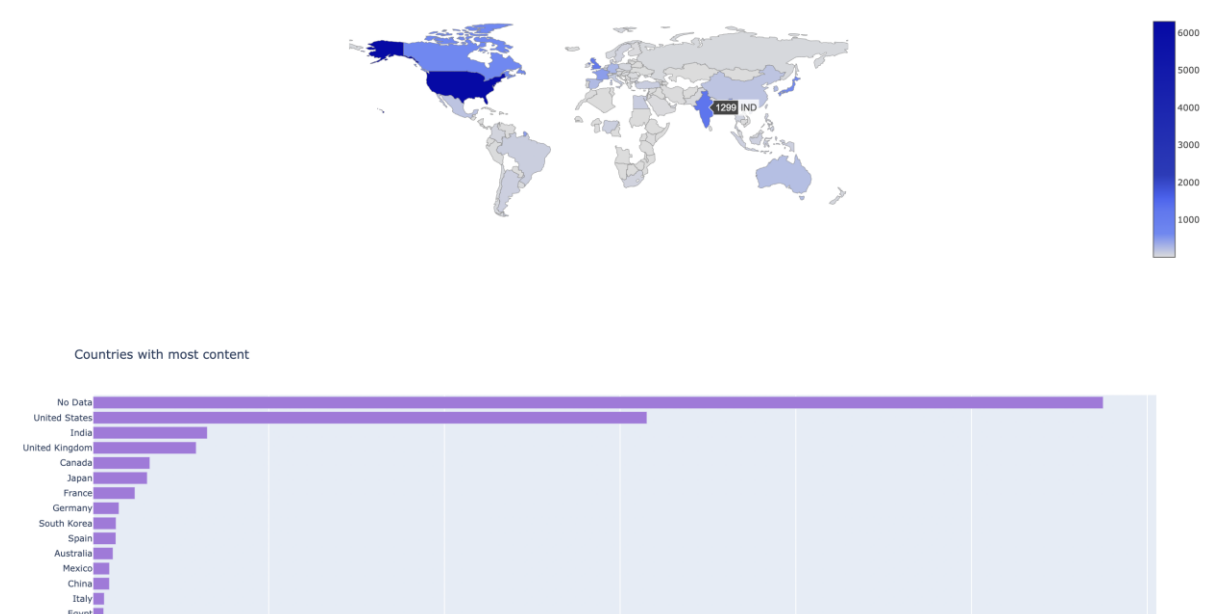


4.5 Creating One unified Dataset and Visualizing it



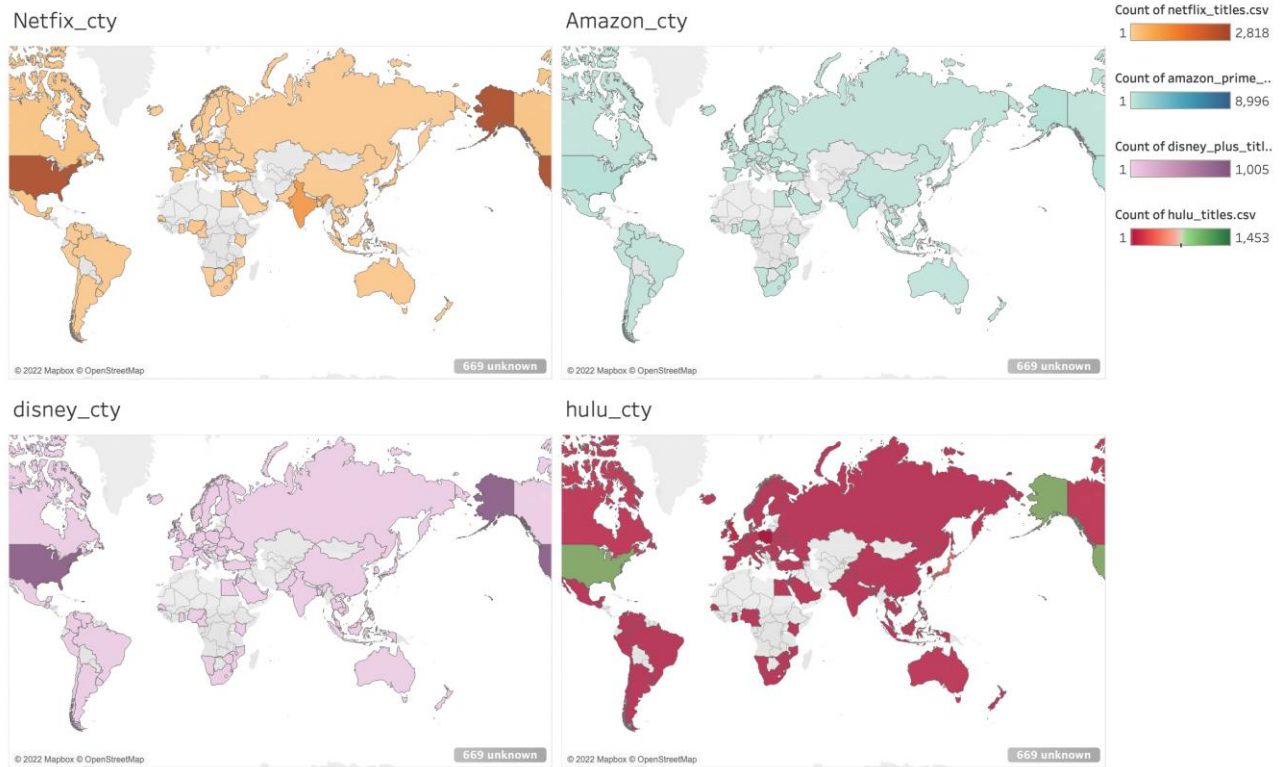
Distribution of release by platforms





Interactive Plotly Graph in Python

4.6 Creating Tableau Dashboard



Dashboard displaying content by country in all OTT Platforms

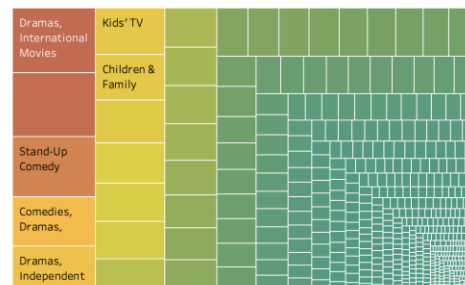
Ama
zon
Prim

Disn
ey
Plus



Hulu

Netflix



Using Calculated Field to create dynamic Dashboard with a drop-down menu selector

4.7 Creating Clustering and Regression Model

```
[ ] def preprocessing(desc):
    desc = desc.lower()
    desc = re.sub('[\-=+,\#/?:\$.%&\'*-~@`!~\'\(\)\[\]\{\}\<>`\~\~\~]', ' ', desc)
    desc = " ".join(desc.split())

    return desc
```

```
> result["new_description"] = result["description"].apply(lambda x: preprocessing(x))
print(result.shape)
result.head()
```

(22998, 13)

		type	title	director	cast	country	date_added	release_year	rating	duration	listed_in	description	platform	new_description
Amazon	s1	Movie	The Grand Seduction	Don McKellar	Brendan Gleeson, Taylor Kitsch, Gordon Pinsent	Canada	2021	2014	No Data	113 min	Comedy, Drama	A small fishing village must procure a local d...	Amazon	a small fishing village must procure a local d...
	s2	Movie	Take Care Good Night	Girish Joshi	Mahesh Manjrekar, Abhay Mahajan, Sachin Khedekar	India	2021	2018	13+	110 min	Drama, International	A Metro Family decides to fight a Cyber Crimin...	Amazon	a metro family decides to fight a cyber crimin...
	s3	Movie	Secrets of Deception	Josh Webber	Tom Sizemore, Lorenzo Lamas, Robert LaSardo, R...	United States	2021	2017	No Data	74 min	Action, Drama, Suspense	After a man discovers his wife is cheating on ...	Amazon	after a man discovers his wife is cheating on ...
	s4	Movie	Pink Staying True	Sonia Anderson	Interviews with: Pink, Adele, Beyoncé®, Britne...	United States	2021	2014	No Data	69 min	Documentary	Pink breaks the mold once again, bringing her c...	Amazon	pink breaks the mold once again bringing her c...
	s5	Movie	Monster Maker	Giles Foster	Harry Dean Stanton, Kieran O'Brien, George Cos...	United Kingdom	2021	1989	No Data	45 min	Drama, Fantasy	Teenage Matt Bantling wants to work with a famo...	Amazon	teenage matt bantling wants to work with a famo...

```
[ ] from gensim.models.fasttext import FastText as FT_gensim

corpus = result["new_description"].tolist()
sentences = [re.split(' ', str(sentence)) for sentence in corpus]
print(corpus[0])
print(sentences[0])

a small fishing village must procure a local doctor to secure a lucrative business contract when unlikely candidate and big city doctor paul lewis lands in their lap for a trial residence the townsfol
['a', 'small', 'fishing', 'village', 'must', 'procure', 'a', 'local', 'doctor', 'to', 'secure', 'a', 'lucrative', 'business', 'contract', 'when', 'unlikely', 'candidate', 'and', 'big', 'city', 'doctor']
```

We first preprocess the description field to make it compatible with similarity checks

```
[ ] embedding_size = 30

FT_model = FT_gensim(size=embedding_size, min_count=2, min_n=2, max_n=5, sg=1, negative=10,
                      sample=0.001, window=5, alpha=0.025, min_alpha=0.0001)

FT_model.build_vocab(sentences)

print('corpus_count: ', FT_model.corpus_count)
print('corpus_total_words: ', FT_model.corpus_total_words)

FT_model.train(sentences,
               epochs=FT_model.epochs,
               total_examples=FT_model.corpus_count, total_words=FT_model.corpus_total_words)

print(FT_model)

corpus_count: 22998
corpus_total_words: 796584
FastText(vocab=22977, size=30, alpha=0.025)

[ ] FT_vector = []

for item in corpus:
    FT_vector.append(FT_model.wv[str(item)])
FT_vector = np.asarray(FT_vector)

[ ] from sklearn.cluster import KMeans
from scipy.spatial.distance import cdist

kmeanModel = KMeans(n_clusters=50, random_state=42).fit(FT_vector)
cluster_id = kmeanModel.predict(FT_vector)
result["cluster_id"] = cluster_id
```

Then we make clusters using the K-Means algorithm and appending the cluster id with the dataset.

The Data is divided into a total of 49 clusters.

```
[ ] result.head()
```

		type	title	director	cast	country	date_added	release_year	rating	duration	listed_in	description	platform	new_description	cluster_id
show_id															
Amazon	s1	Movie	The Grand Seduction	Don McKellar	Brendan Gleeson, Taylor Kitsch, Gordon Pinsent	Canada	2021	2014	No Data	113 min	Comedy, Drama	A small fishing village must procure a local d...	Amazon	a small fishing village must procure a local d...	17
	s2	Movie	Take Care Good Night	Girish Joshi	Mahesh Manjrekar, Abhay Mahajan, Sachin Khedekar	India	2021	2018	13+	110 min	Drama, International	A Metro Family decides to fight a Cyber Crimin...	Amazon	a metro family decides to fight a cyber crimin...	49
	s3	Movie	Secrets of Deception	Josh Webber	Tom Sizemore, Lorenzo Lamas, Robert LaSardo, R...	United States	2021	2017	No Data	74 min	Action, Drama, Suspense	After a man discovers his wife is cheating on ...	Amazon	after a man discovers his wife is cheating on ...	7
	s4	Movie	Pink: Staying True	Sonia Anderson	Interviews with: Pink, Adele, Beyonc�, Britne...	United States	2021	2014	No Data	69 min	Documentary	Pink breaks the mold once again, bringing her ...	Amazon	pink breaks the mold once again bringing her c...	37
	s5	Movie	Monster Maker	Giles Foster	Harry Dean Stanton, Kieran O'Brien, George Cos...	United Kingdom	2021	1989	No Data	45 min	Drama, Fantasy	Teenage Matt Bantling wants to work with a famo...	Amazon	teenage matt bantling wants to work with a famo...	0

Now, we create the recommendation system

```
[ ] def recommendation_system(title_name):
    top_k = 5
    title_row = result[result["title"] == title_name].copy()
    search_df = result[result["cluster_id"].isin(title_row["cluster_id"])].copy()
    search_df = search_df.drop(search_df[search_df["title"] == title_name].index)

    search_df["Similarity"] = search_df.apply(lambda x: FT_model.wv.similarity(title_row["new_description"], x["new_description"]), axis=1)
    search_df.sort_values(by=["Similarity"], ascending=False, inplace=True)

    return search_df[["title", "Similarity"]].head(top_k)

[ ] recommendation_system("Ernest Saves Christmas")
```

		title	Similarity
show_id			
Netflix	s1557	A Trash Truck Christmas	[0.9858199]
Amazon	s9378	Noddy Saves Christmas	[0.98308843]
	s2658	Dino Dana The Movie	[0.9823687]
Netflix	s7319	Little Singham Bandarpur Mein Hu Ha Hu	[0.9823305]
Amazon	s1765	Magical Playtime with Mila and Morphle	[0.9812304]

```
[ ] recommendation_system("National Parks Adventure")
```

		title	Similarity
show_id			
Netflix	s4052	2,215	[0.99168164]
Hulu	s490	Summer of Soul	[0.9916012]
Netflix	s5112	Myths & Monsters	[0.99127275]
	s682	They've Gotta Have Us	[0.9912634]
	s1917	Rize	[0.9911077]

Our Recommendation System takes a movie or show name as input and then narrows its search space to the cluster that they belong to. Then it runs a similarity check on the description of the entered title with every entry on the cluster.

It then returns a list of similar movies and which OTT platform you can watch that content.

CONCLUSION

From the Visualization we gained a lot of Inferences. Like how each platform values movies more than tv shows. We also found that Amzon and Netflix has the biggest content library with Disney & Hulu slowly building their catalogues. We also saw how US is the biggest producer of OTT Content with India coming at a close Second. We also inferred how the growth of OTT Content libraries has been meteoric in recent years, almost growing exponentially. We also saw the rating distribution between the OTTs and how they favor older teens/Adult markets as their main customer segment.

Finally, we created and tested the recommendation engine. We can see how such engines use clustering to reduce runtime dramatically while producing high quality results. This also highlights the importance of clustering data in large corporate environments like multinational OTT providers.

This proves that clustering isn't just a mere visualization tool but also a very important machine learning implementation that reduces runtimes in such demanding worloads drastically.