

Year

☐ Select all

☒ 2012

☒ 2013

☒ 2014

Quarter

☒ Select all

☒ 1

☒ 2

☒ 3

☒ 4

Product Category

Select all

Accessories

Bikes

Clothing

Components

Internet Sales Fact

84,943.15

Average Quarterly Sales

28,314.38

Average Monthly Sales

534.23

Average Weekly Sales

76.32

Average Daily Sales

Reseller Sales Fact

436,184.61

Average Quarterly Sales

145,394.87

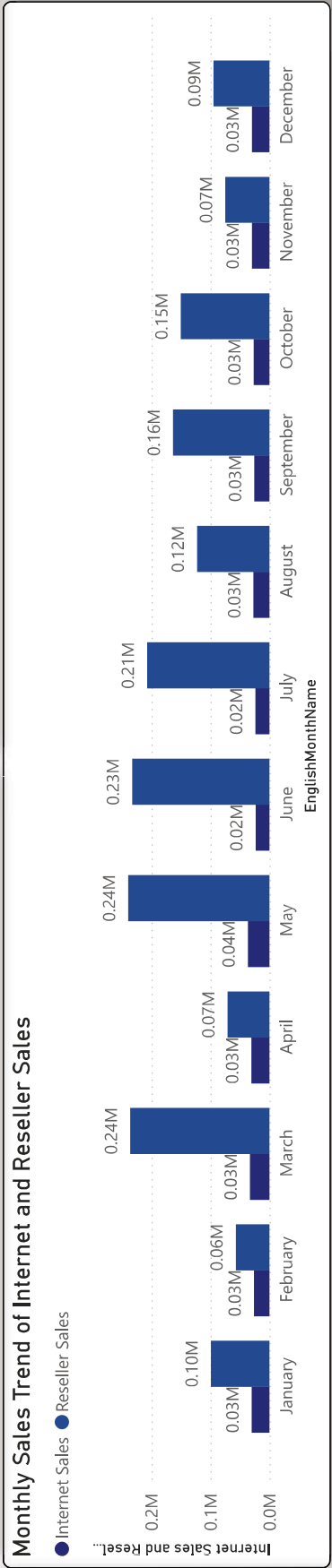
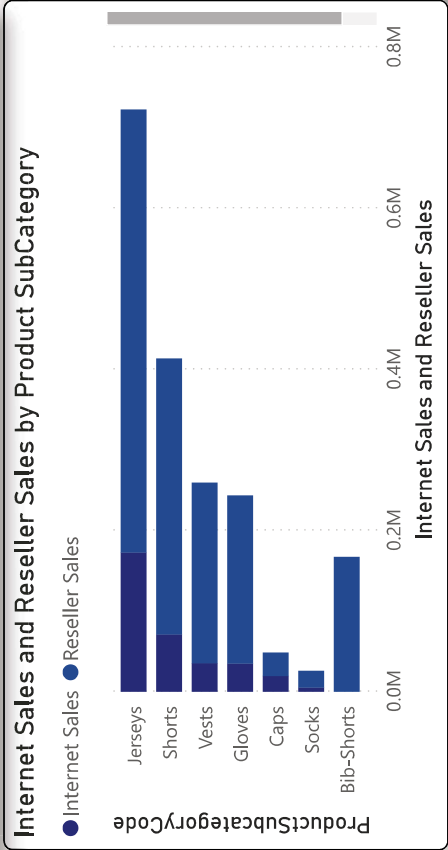
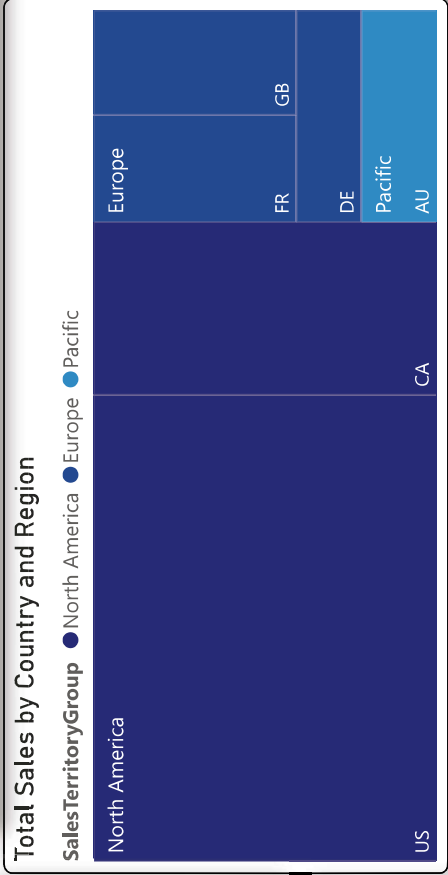
Average Monthly Sales

2,743.30

Average Weekly Sales

391.90

Average Daily Sales



Number of Employee per Department	
Department	Count of Employees
Production	180
Sales	18
Purchasing	13
Finance	11
Information Services	10
Marketing	10
Engineering	7
Facilities and Maintenance	7
Quality Assurance	7
Human Resources	6
Production Control	6
Shipping and Receiving	6
Document Control	5
Research and Development	4
Tool Design	4
Total	296

