



Summary

709K

Latest Month Wait List

640K

PY Latest Month Wait List

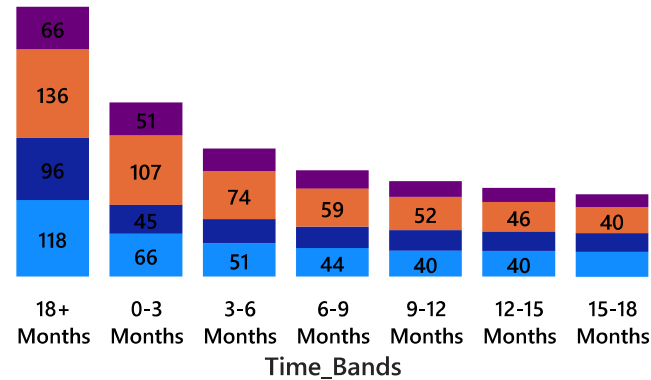
Archive_Date

31-01-2018

31-03-2021

Wait List by Time_Bands and Age_Profile

Age_Profile 0-15 0-15 16-64 65+



Speciality_Name

All

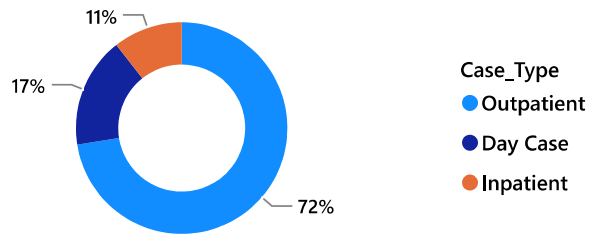
Case_Type

All

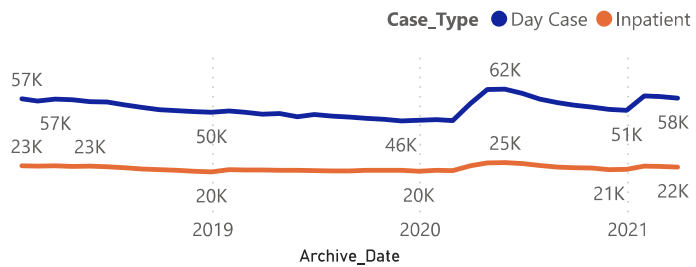
Average

Median

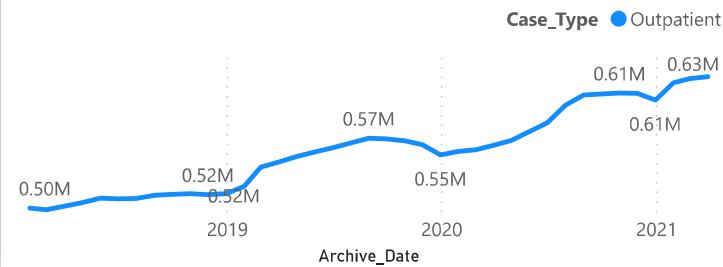
Wait List By Case Type



Monthly Trends - Day Case / Inpatient



Monthly Trends - Outpatients



Top 5 Wait List (By Speciality)

[Accident & Emergency](#)

111
Avg/Med Wait List

[Paed Cardiology](#)

102
Avg/Med Wait List

[Paed Orthopaedic](#)

115
Avg/Med Wait List

[Paediatric Dermatology](#)

168
Avg/Med Wait List

[Paediatric ENT](#)

148
Avg/Med Wait List

Detailed View



31-01-2018

31-03-2021

Case_Type

All

Speciality_Name

All

Age_Profile

All

Time_Bands

All

Archive_Date	Day Case	Inpatient	Outpatient	Total
31 January 2018	57267	22937	502482	582686
Anaesthetics	204		1949	2153
0-15			18	18
0-3 Months			5	5
12-15 Months			1	1
15-18 Months			1	1
3-6 Months			3	3
6-9 Months			3	3
9-12 Months			5	5
16-64	157		1458	1615
0-3 Months	57		442	499
12-15 Months			74	74
15-18 Months			73	73
18+ Months			419	419
3-6 Months	51		195	246
6-9 Months	43		150	193
9-12 Months	6		105	111
65+	47		473	520
0-3 Months	14		144	158
12-15 Months			16	16
15-18 Months			23	23
18+ Months			151	151
3-6 Months	15		64	79
Total	2059882	845348	21735739	24640969