

- 🗑

Dashboard
- 📊

Digital Interactions

You can access these tools:

- Digital Wireframes

- Interaction Flow & Engineering

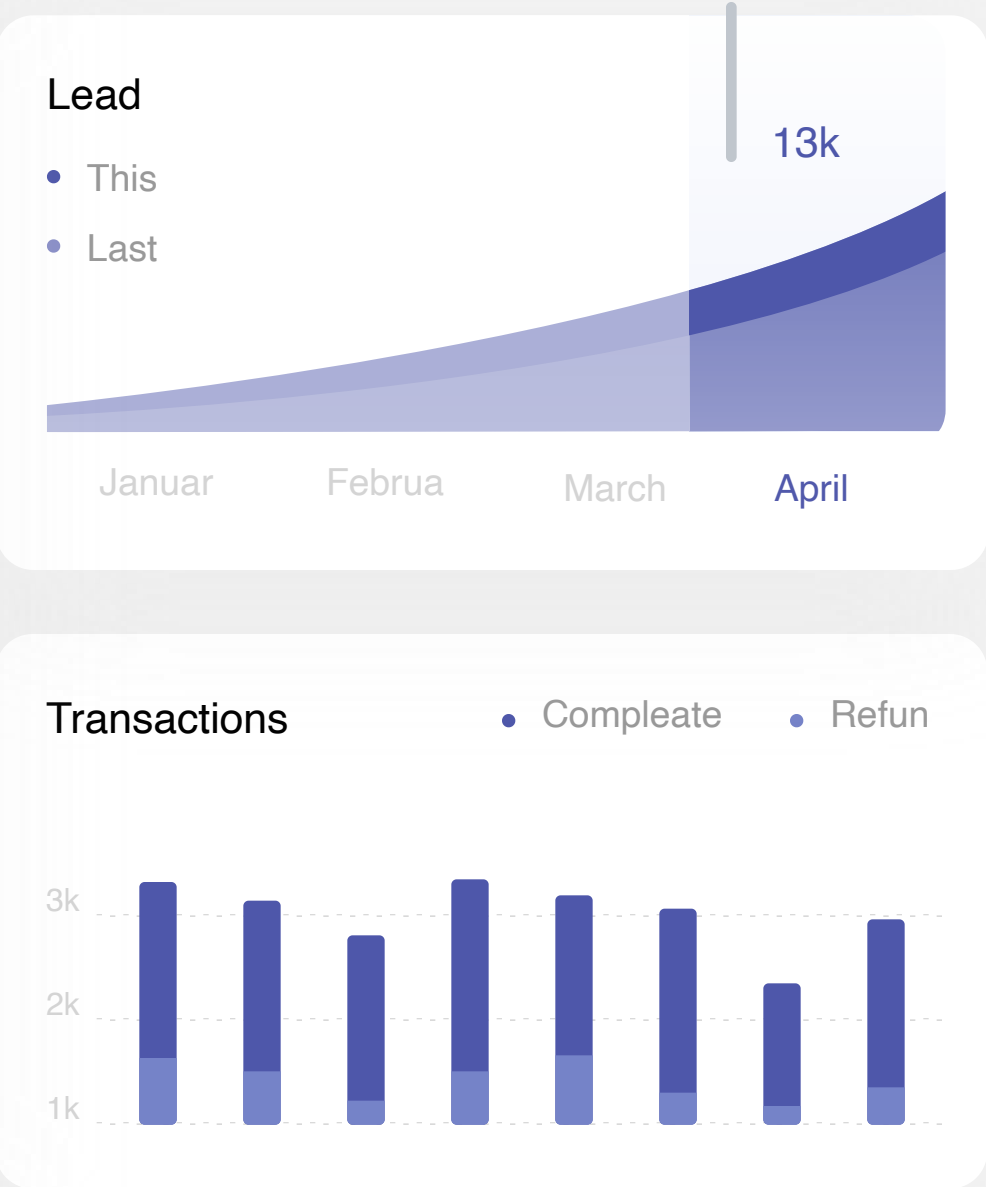
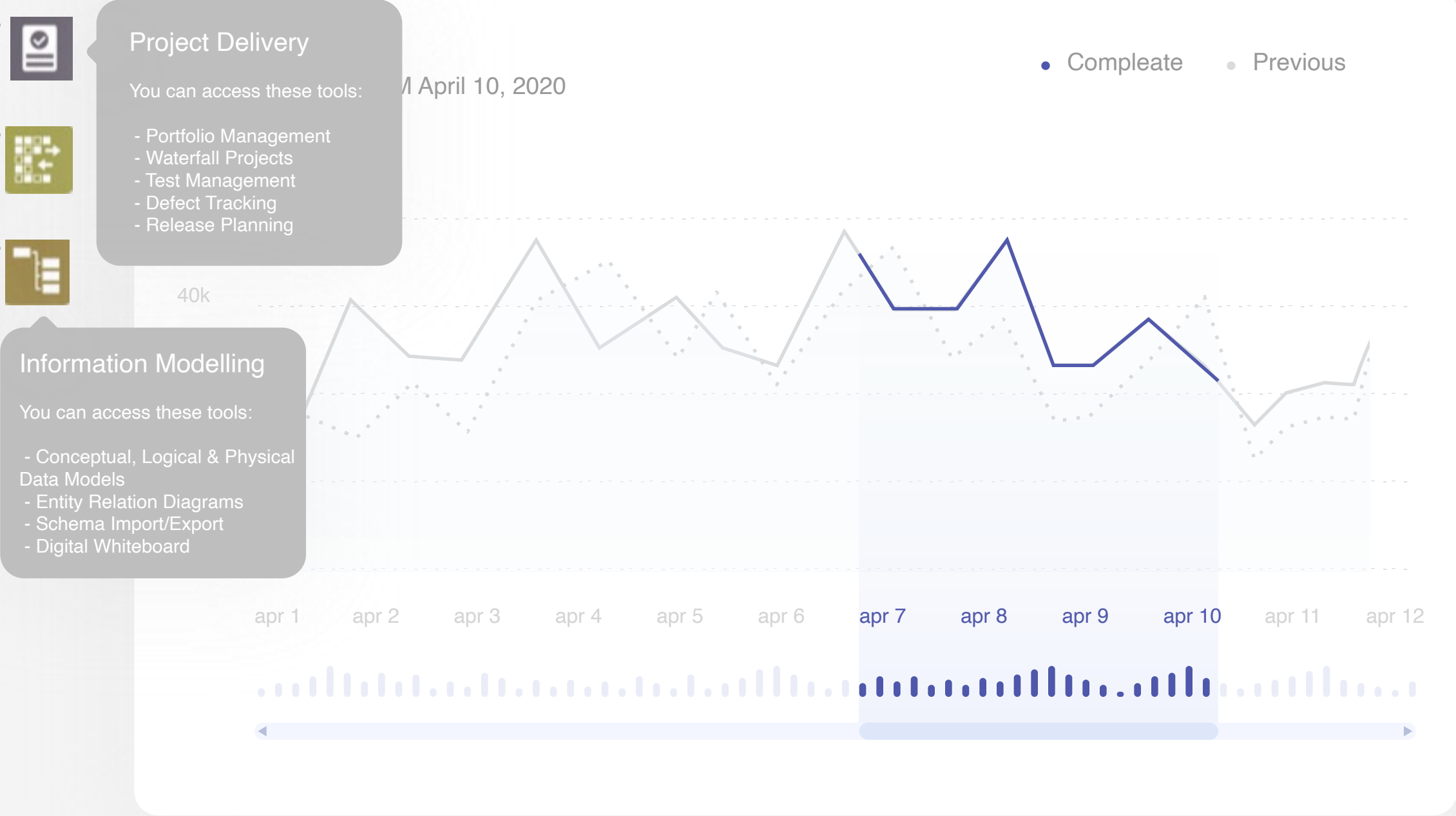
- API Management
- 👥

Team
- ✅

Tasks
- 📅

Calendar
- 📜

History



To do

In process

Done

New Ads banners

We need brand new banners for our next season promotion

Design

7 apr 2020

📎

👤

Call to mr.Hersh

Find out if he will be at our event

Call to client

6 apr 2020

📎

👤

Call to client

Find out what is the reason for the delay in payment.

Call to client

8 apr 2020

📎

👤

Invoice

Send invoice #34893 to Bob Miller for last product (master class)

Send invoice

9 apr 2020

📎

👤

Call to client

Need to call to the [Michell Adkins](#) and ask him about delivery

Call to client

7 apr 2020

📎

👤

Create marketing report

Need to create new design for our marketing report book.

Design

9 apr 2020

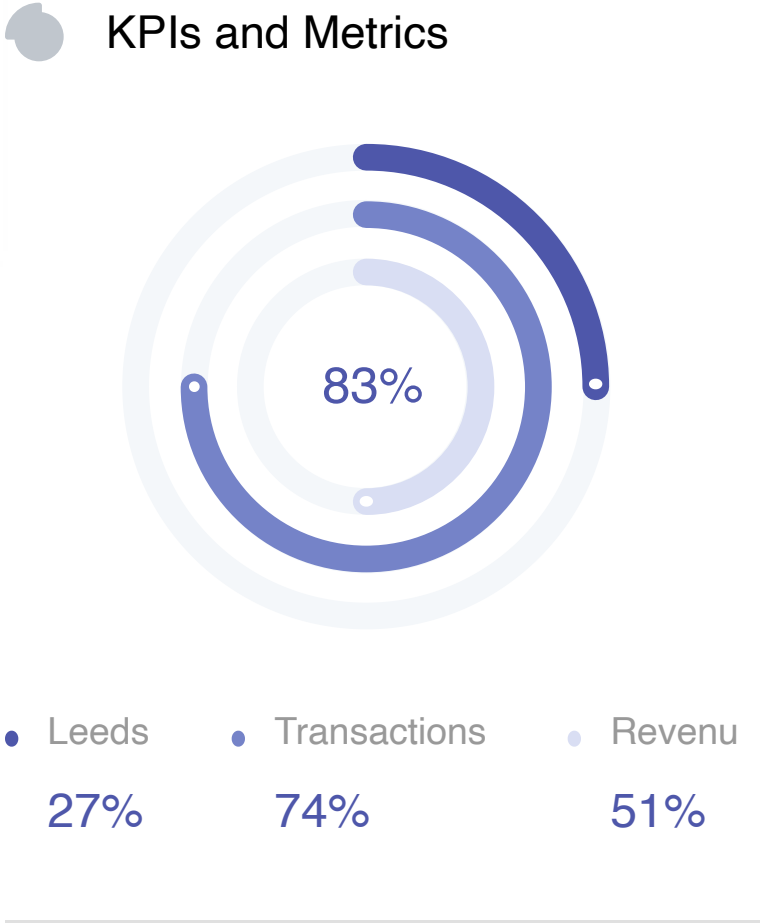
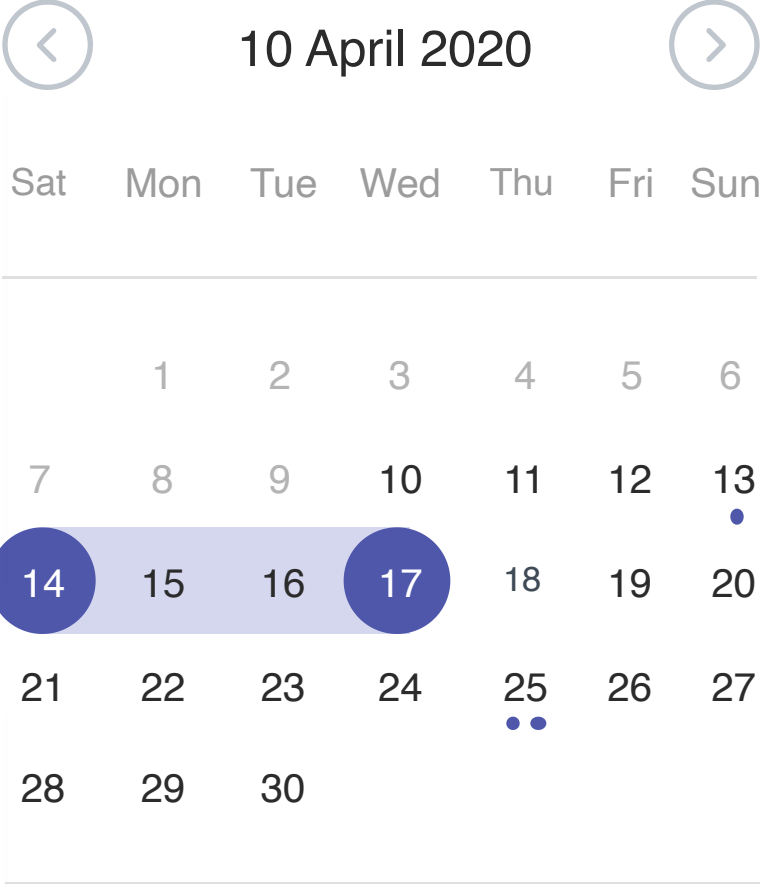
📎

👤

Team

Last updated 3:00 PM April 10, 2020

Name	Order	Date	Sum	
<div>👤</div> <div>Yong Tonghyon</div>	#29424	jun 23. 2019	\$165.32	⋮
<div>👤</div> <div>Alfie Wood</div>	#29425	jun 23. 2019	\$165.32	⋮
<div>👤</div> <div>Qin Shi</div>	#29426	jun 23. 2019	\$165.32	⋮
<div>👤</div> <div>Lucas Simões</div>	#29427	jun 23. 2019	\$165.32	⋮
<div>👤</div> <div>Erika Mateo</div>	#29428	jun 23. 2019	\$165.32	⋮



📊

Finance Summary

Average Transaction

\$140,00

⋮

Next review

November 24, 2020

⋮

Avarage

\$53,20

⋮

Satisfaction

69

⋮

📄

Full

📊

Business Analysis

You can access these tools:

- Business Requirements

- Business Processes

- Business Rules

- Decision Modelling

- Digital Whiteboard

- Dashboard
- Overview
- Change
- Team
- Tasks
- Calendar
- History

Business Architecture

You can access these tools:

- Capability Modes

- Capability Assessment

- Value Streams

- Value Chains

- Organisation Model

Strategic Planning

You can access these tools:

- Business Motivation Model

- KPIs and Metrics

- Strategic Roadmap

Business Analysis

You can access these tools:

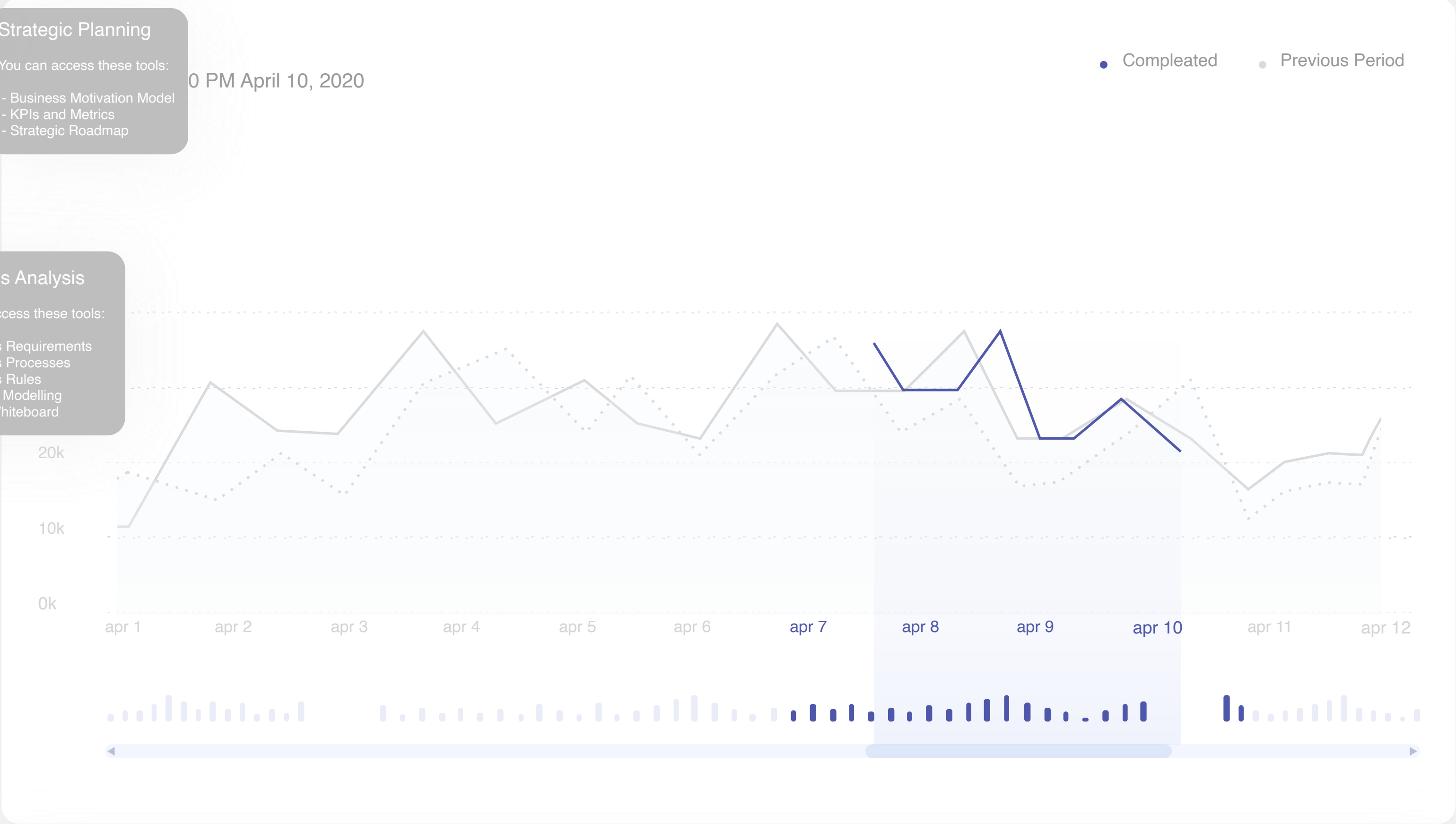
- Business Requirements

- Business Processes

- Business Rules

- Decision Modelling

- Digital Whiteboard



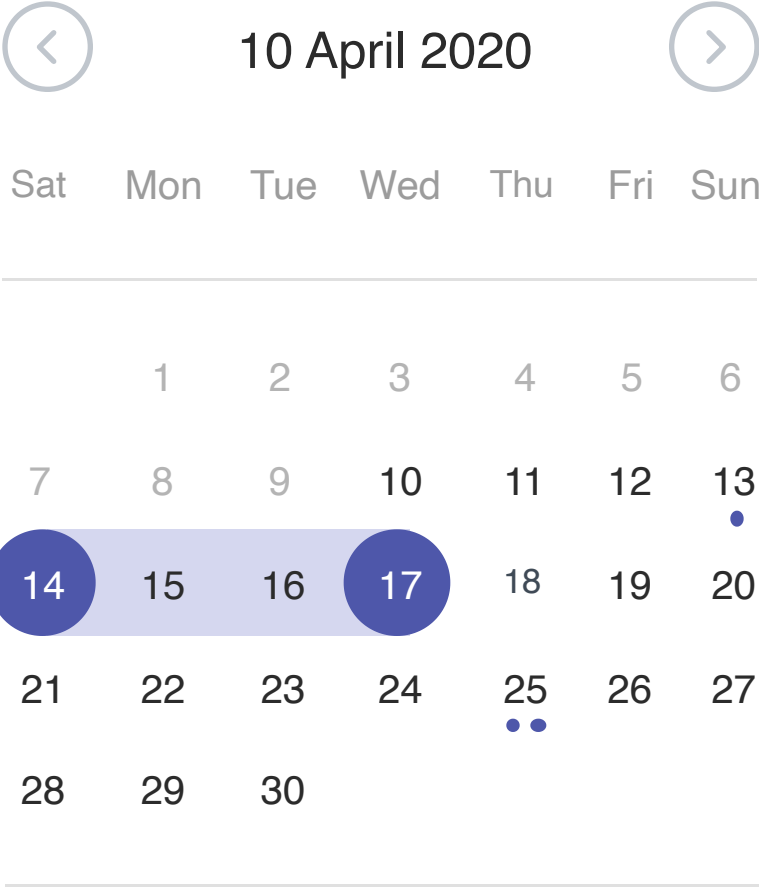
Report

Export CSV

Active Employees3

Working Days21

Source	Total		Male	Female	Unknown	All
Website	\$ 900.00	(90%)	\$ 500.00	\$ 200.00	\$ 200.00	\$ 1000.00
Social media	\$ 1200.00	(10%)	\$ 850.00	\$ 50.00	\$ 300.00	\$ 2000.00
Total	\$ 2100.00	(100%)	\$ 1350.00	\$ 250.00	\$ 500.00	\$ 3000.00



Explore:

🔍

Digital Interactions

You can access these tools:

- Digital Wireframes

- Interaction Flow & Engineering

- API Management



Dashboard

Overview

Chat

Team

Tasks

Calendar

History

Business Architecture

You can access these tools:

- Capability Modes

- Capability Assessment

- Value Streams

- Value Chains

- Organisation Model

Business Analysis

You can access these tools:

- Business Requirements

- Business Processes

- Business Rules

- Decision Modelling

- Digital Whiteboard

Information Modelling

You can access these tools:

- Conceptual, Logical & Physical Data Models

- Entity Relation Diagrams

- Schema Import/Export

- Digital Whiteboard

Revenue

Completed

Previous Period

Updated 3:00 PM April 10, 2020

Date	Completed	Previous Period
apr 1	10k	15k
apr 2	38k	18k
apr 3	25k	15k
apr 4	45k	40k
apr 5	28k	25k
apr 6	22k	20k
apr 7	38k	45k
apr 8	38k	35k
apr 9	22k	18k
apr 10	35k	40k
apr 11	18k	15k
apr 12	28k	20k

Report

Export CSV

Active Employees3

Working Days21

Source	Total		Male	Female	Unknown	All
Website	\$ 900.00	(90%)	\$ 500.00	\$ 200.00	\$ 200.00	\$ 1000.00
Social media	\$ 1200.00	(10%)	\$ 850.00	\$ 50.00	\$ 300.00	\$ 2000.00
Total	\$ 2100.00	(100%)	\$ 1350.00	\$ 250.00	\$ 500.00	\$ 3000.00

Digital Interactions

You can access these tools:

- Digital Wireframes

- Interaction Flow & Engineering

- API Management

10 April 2020

Sat	Mon	Tue	Wed	Thu	Fri	Sun
		1	2	3	4	5
7	8	9	10	11	12	13
14	15	16	17	18	19	20
21	22	23	24	25	26	27
28	29	30				

KPIs and Metrics

83%

Leads

27%

Transactions

74%

Revenu

51%

Transactions

Completed

Refund

Date	Completed	Refund
apr 1	2500	500
apr 2	2200	500
apr 3	2000	500
apr 4	2800	500
apr 5	2500	500
apr 6	2200	500

Explore:

Digital Interactions

You can access these tools:

- Digital Wireframes

- Interaction Flow & Engineering

- API Management

Strategic Planning

You can access these tools:

- Business Motivation Model

- KPIs and Metrics

- Strategic Roadmap

Heatmap Widget

≥ 0

≥ 4

≥ 8

≥ 13

≥ 17

≥ 25

≥ 36

≥ 47

≥ 59

Day	1	2	3	4	5	6	7	8	9	10	11	12	13	14	15	16	17	18	19	20	00
Mo	10	15	5	5	5	5	5	10	15	15	15	10	5	5	10	15	15	15	15	15	5
Tu	5	5	5	5	5	5	5	10	15	15	15	10	5	5	10	15	15	15	15	15	5
We	5	5	5	5	5	5	5	10	15	15	15	10	5	5	10	15	15	15	15	15	5
Th	5	5	5	5	5	5	5	10	15	15	15	10	5	5	10	15	15	15	15	15	5
Fr	5	5	5	5	5	5	5	10	15	15	15	10	5	5	10	15	15	15	15	15	5
Sa	5	5	5	5	5	5	5	10	15	15	15	10	5	5	10	15	15	15	15	15	5
Su	5	5	5	5	5	5	5	10	15	15	15	10	5	5	10	15	15	15	15	15	5