

COCA-Tool: Whole Vehicle Level

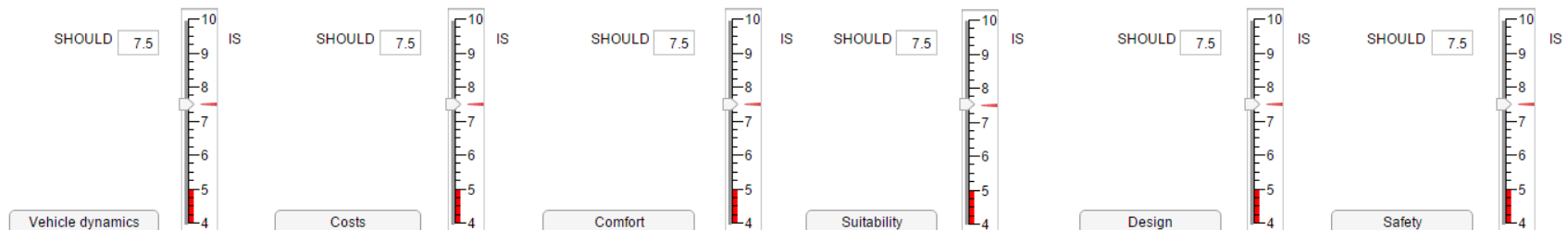
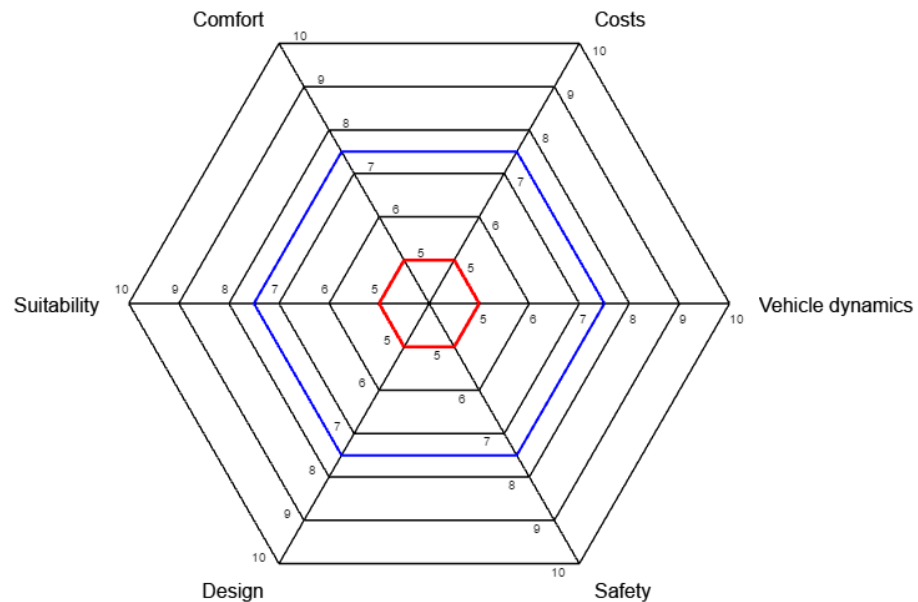
Compare vehicles

Vehicle 1

Vehicle 2

Vehicle 3

Generate Vehicle Portfolio



Choose other vehicles for comparison

Radar diagram with customer values

Compare vehicles

Vehicle 1

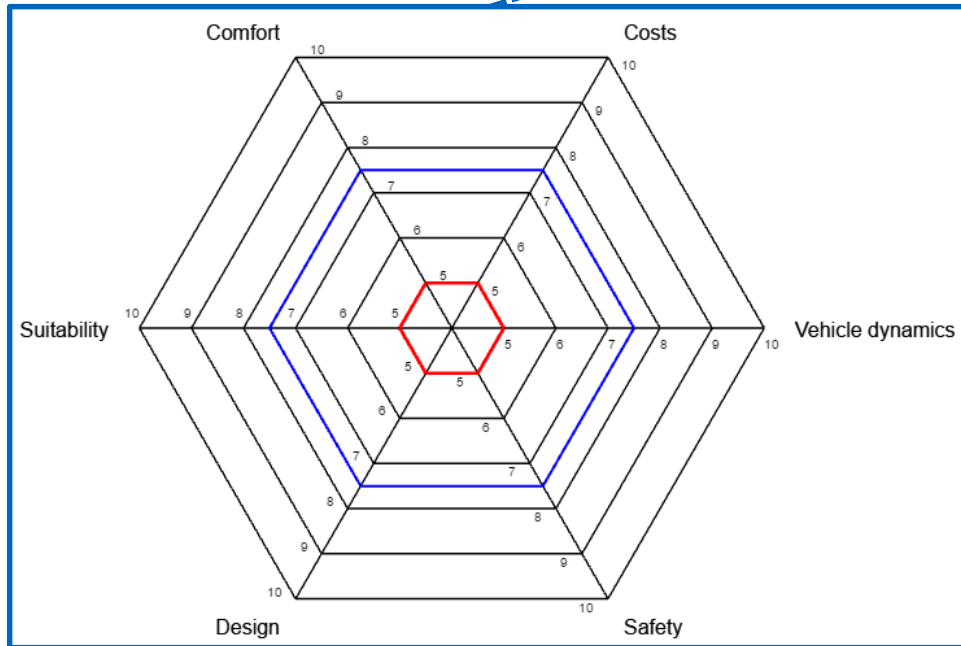
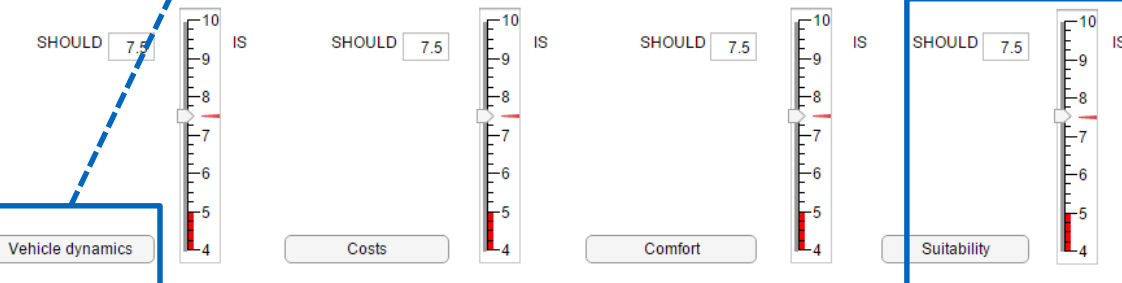
Vehicle 2

Vehicle 3

Vehicle portfolio

Generate Vehicle Portfolio

Go to properties of objectification level



Display of customer value:

- „**SHOULD**“ values can be determined on the first level (controller)
- The sum of the properties on the objectification level determines the „**IS**“ value (red marker)
- Whole vehicle level and objectification level need to coincide

COCA-Tool: Objectification Level

Radial diagram with customer values on objectification level. The sum of the values determine the value on the whole vehicle level

Save & Back

Go Back

Reset

No vehicle chosen

No vehicle Chosen

No vehicle chosen

Update Weightings

Acceleration x 1

7.5

+ top speed x 1

7.5

+ climbing ability x 1

7.5

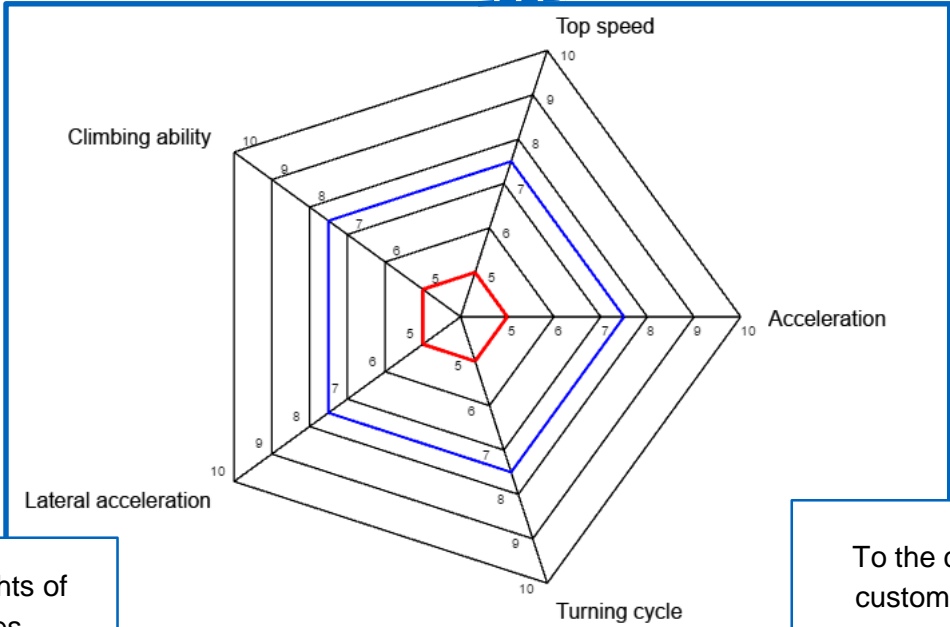
+ side acceleration x 1

7.5

+ turning cycle x 1

7.5

Adjust weights of properties



To the correlation of customer value and measurment value

7.5

7.50

Vehicle Dynamics -SHOULD

- IS

Visualization of the whole vehicle level property

7.5

10

4

Acceleration

7.5

10

4

Top speed

7.5

10

4

Climbing ability

7.5

10

4

Lateral acceleration

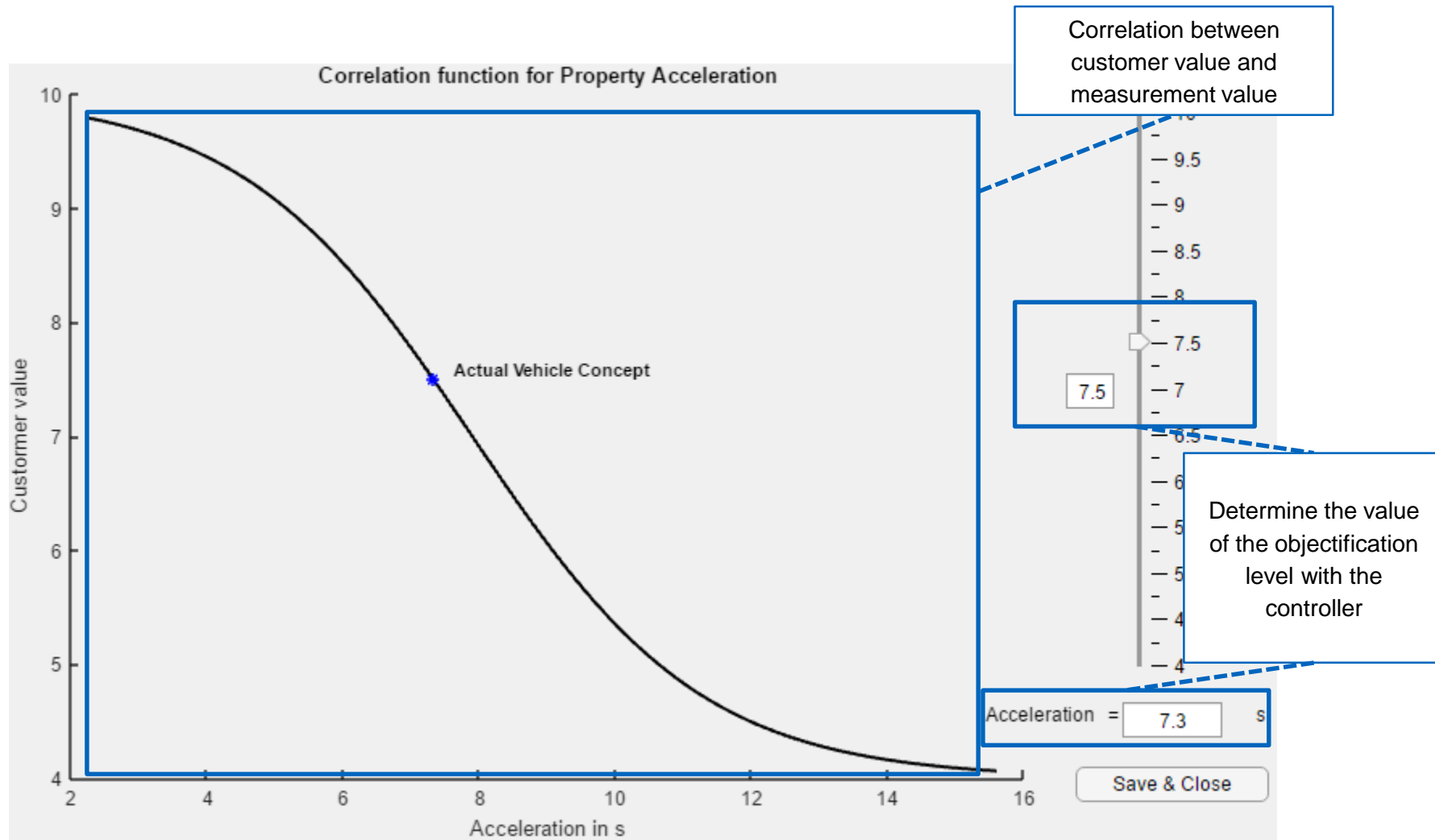
7.5

10

4

Turning cycle

COCA-Tool: Measurement value level



COCA-Tool: Vehicle Portfolio

Overview of measurement values

Vehicle Dynamics		
Acceleration (0-100)	<input type="text" value="7.3"/>	s
Maximum speed	<input type="text" value="175"/>	km/h
Turning Cycle	<input type="text" value="11.0"/>	m

Comfort		
Headroom front	<input type="text" value="1037"/>	mm
Headroom rear	<input type="text" value="997"/>	mm
Legroom rear	<input type="text" value="865"/>	mm
Acoustics	<input type="text" value="68.5"/>	dB

Costs		
Weight	<input type="text" value="1344"/>	kg
Consumption	<input type="text" value="7.4"/>	€/100 km
Asset costs	<input type="text" value="27597"/>	€

Suitability		
Trunk volume	<input type="text" value="433"/>	Liter
Range	<input type="text" value="555"/>	km
Charging time	<input type="text" value="67"/>	min
Number of seats	<input type="text" value="5"/>	-
Payload	<input type="text" value="515"/>	kg

Proportions		
Length/Height	<input type="text" value="3.085"/>	-
Height/Width	<input type="text" value="0.807"/>	-
Overhang_f/Wheelbase	<input type="text" value="0.297"/>	-
Overhang_r/Wheelbase	<input type="text" value="0.290"/>	-
Wheelbase/Wheel diam	<input type="text" value="4.171"/>	-

COCA-Tool: Comparison with other vehicles

Compare vehicles

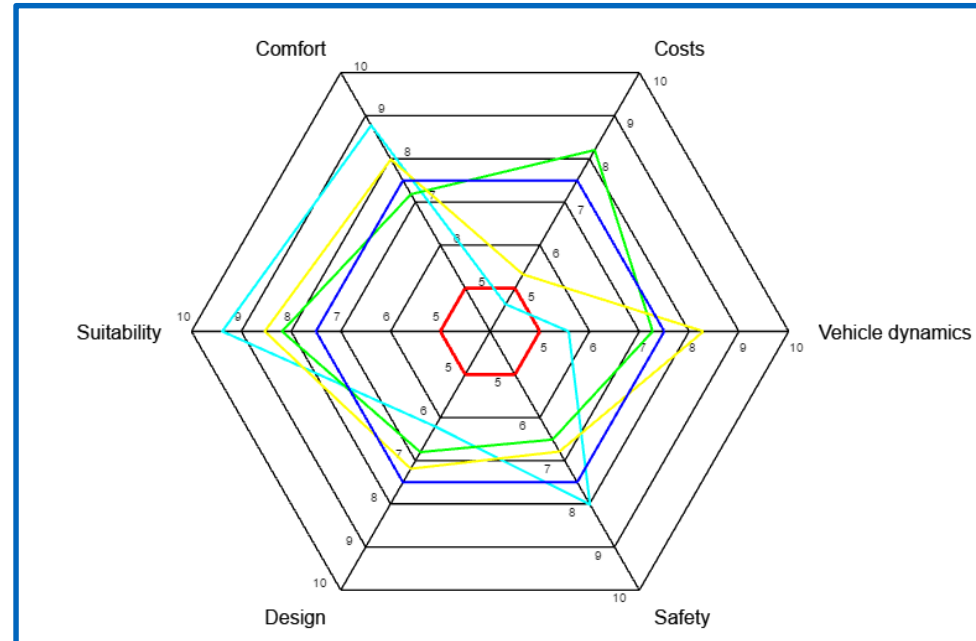
Vehicle 1 T6 Multivan 2.0 TSI ▼

Vehicle 2 Golf 1.0 TSI Comfor ▼

Vehicle 3 A4 Avant 2.0 TFSI ▼

Selection of example vehicles

Generate Vehicle Portfolio



Visualization of all vehicles in the radar diagram

