

Deal! TYPO3 for ebay and immoscout24

TYPO3 interface for the marketplaces ebay and immobilienscout24. Manage all items with TYPO3 and publish it on ebay or immobilienscout24 (is24). Deal! is ready for use with Quick Shop. See: <http://typo3-deal.de/typo3conf/ext/deal/doc/manual.pdf>



Version: 7.0.0 - 2015-08-25

Extension Key: deal

Language: en

Keywords: ebay, Quick Shop, is24, immobilienscout24

Copyright 2014-2015, Dirk Wildt - Die Netzmacher, <<http://wildt.at.die-netzmacher.de>>

Table of Contents

Deal! TYPO3 for ebay and immoscout24	1	Certification	24
Screenshots	3	Tasks / Cron Jobs	24
Backend	3	Interface for Your Extension	29
Frontend	5	Extension Manager	33
Introduction	6	Tabs	33
What does it do?	6	Marketplaces	34
What does it not do?	6	ebay	34
Limitations	7	immobilienscout24 (is24)	36
Requirements	8	Known Bugs	37
Deal! for ebay	9	Error prompts after saving a new item	37
Installation	9	Item link to ebay is broken in TYPO3 6.2	37
Test it!	9	Further Information	38
Plugins	9	Credits	38
Form for an Item – [Deal! ebay]	12	Other extensions published by Die Netzmacher	39
Interface for Your Extension	15	Helpful suggestions	40
Reference	16	Todo	41
Deal! for immobilienscout24 (is24)	20	Repair item link to ebay	41
Installation	20	Change Log	42
Page	20	Illustration Index	44
TypoScript	20	Alphabetical Index	45
Plugin	20		

Screenshots

Backend

Deal! for ebay

Edit Quick Shop Item "Base cap (blue), 9.99" on page "Items"

Item	Data sheet	Filter	Price, inventory, quantity	Images	Deal! ebay	Controlling	Search Engine
------	------------	--------	----------------------------	--------	-------------------	-------------	---------------

This item on ebay

Your item is on ebay (sandbox) disabled. See Item on ebay. #20 available, #0 sold.

Action

action Mode

Enable/update test (action will checked only, possible fees are calculated)

Item

ebay item ID (delivered by ebay) Item condition (details by ebay) Quantity

110139634234 Used 20

Category (details by ebay)

Selected Items:

Available Items:

- Deal! ebay categories for Germany/77 [From all pages]
- Antiquitäten & Kunst
- Auto & Motorrad: Fahrzeuge
- Auto & Motorrad: Teile
- Baby
- Verschiedenes

Shipping

Shipping

[INVALID VALUE ("1")]

Costs for the first item(incl. VAT) Costs for every other item (incl. VAT) From location

18.00 4.00 Passau

Time

Dispatch time (business days) Duration of the ebay offer

2 days 10 days

Payment methods

Selected Items:

Available Items:

Paypal

Cash on pickup

Siehe Beschreibung

Cash on pickup

Paypal

Siehe Beschreibung

Payment description

Tausch gegen Naturali

Du kannst auch mit N

Return policy

Return options (details by ebay) Plus individual description

accepted

Aber immer!

Prompts (by ebay and TYPO3)

14-03-24 01:01: Item is on ebay disabled. See <http://cgi.sandbox.ebay.co.uk/Base-cap-blue-/110139634234>

14-03-23 03:29: Artikel ist im ebay-Shop deaktiviert. Siehe <http://cgi.sandbox.ebay.de/Base-cap-blue-/110139634234>

14-03-23 03:29: Artikel ist im ebay-Shop deaktiviert. Siehe <http://cgi.sandbox.ebay.de/Base-cap-blue-/110139634234>

14-03-23 03:09: Artikel ist im ebay-Shop aktiviert/aktualisiert. Siehe <http://cgi.sandbox.ebay.de/Base-cap-blue-/110139633213>

14-03-23 03:07: Artikel ist im ebay-Shop aktiviert/aktualisiert. Siehe <http://cgi.sandbox.ebay.de/Base-cap-blue-/110139633213>

14-03-23 03:07: Artikel ist im ebay-Shop aktiviert/aktualisiert. Siehe <http://cgi.sandbox.ebay.de/Base-cap-blue-/110139633213>

Powered by

Helpful Links

Illustration 1: Deal! extends the Quick Shop with the tab [Deal! ebay]

You can extend every shop with the tab [Deal! ebay]

Deal! for immoblienscout24

Deal! Environment: sandbox.

Deal! User:

Deal!: immo24 message code:

immo24 message prompt: Response isn't defined: ""Die Datei "/var/www/www.typo3-extensions.de/typo3/uploa

Method: Netzmacher\Deal\Scheduler\Immo24Task::_immo24ExportAttachmentsAddFiles (#1049)

Table: tx_legimmo_mietangebot.10049.title: "Leo-Tolstoi-Straße 9"

Deal!: immo24 message code:

immo24 message prompt: Response isn't defined: ""Die Datei "/var/www/www.typo3-extensions.de/typo3/uploa

Method: Netzmacher\Deal\Scheduler\Immo24Task::_immo24ExportAttachmentsAddFiles (#1049)

Table: tx_legimmo_mietangebot.10049.title: "Leo-Tolstoi-Straße 9"

Deal!: immo24 message code:

immo24 message prompt: Response isn't defined: ""Die Datei "/var/www/www.typo3-extensions.de/typo3/uploa

Method: Netzmacher\Deal\Scheduler\Immo24Task::_immo24ExportAttachmentsAddFiles (#1049)

Table: tx_legimmo_mietangebot.10049.title: "Leo-Tolstoi-Straße 9"

Deal! ImmobilienScout24 database will cleaned up. All data will removed, which isn't known by Deal!

Deal! An e-mail is sent to:

Executed: Deal! immo24 export (deal)

Scheduled tasks

ID	Task
34	Org +ESAB XML Import (orgesab) [Admin: wildt@die-netzmacher.de]
36	Table garbage collection (scheduler) [Table: sys_log]
41	Browser - TYPO3 without PHP: geoupdate (browser) [Admin: wildt@die-netzmacher.de, table: tx_route_marker, test mode: disabled]
44	Deal! immo24 export (deal)
43	Deal! test (deal)

Execute selected tasks

Illustration 2: The executed Deal! task immo24 Export

The Deal! task "immo24 export" publishes apartment for rents on immoblienscout24.de.

Frontend

Deal! for ebay

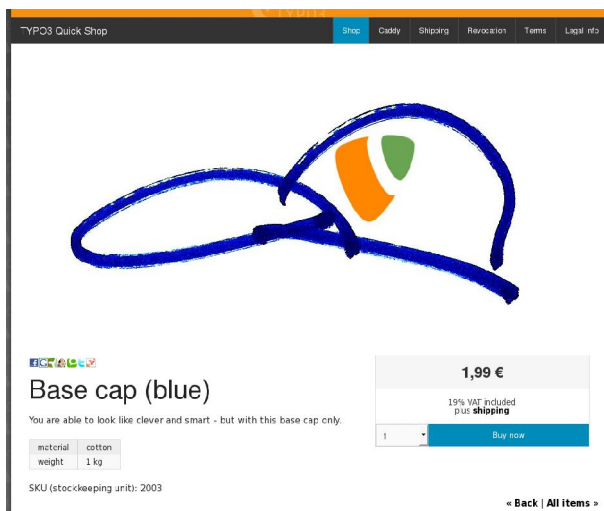


Illustration 3: The item on Quick Shop (sample)

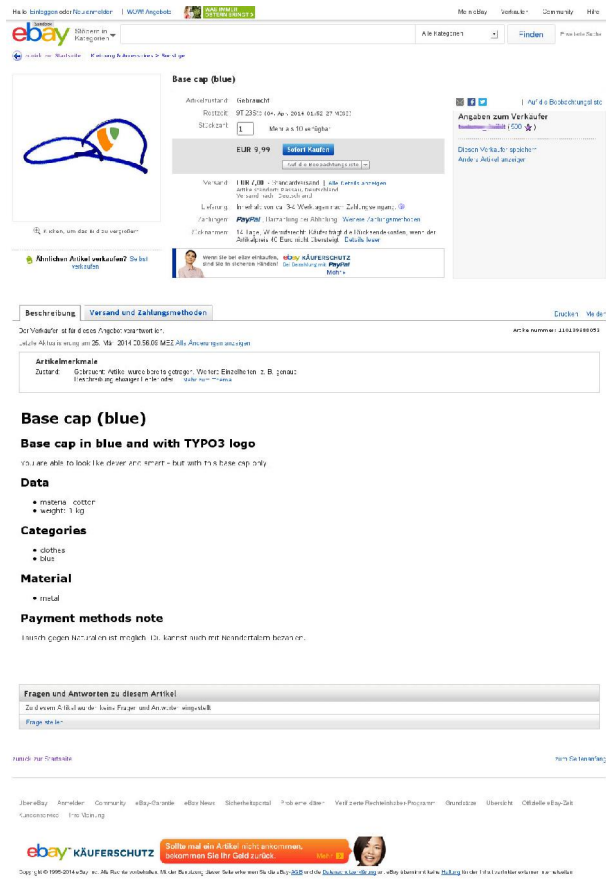


Illustration 4: The item on ebay (sample)

Deal! for immobienscout24

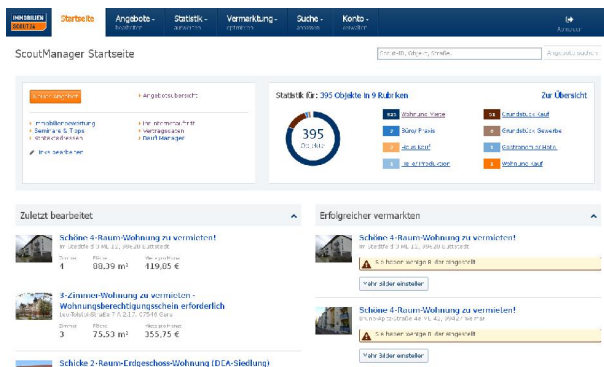


Illustration 5: Apartments for rent in the immo24 dashboard

Introduction

What does it do?

Deal! is a TYPO3 interface for the marketplaces

- ebay and
- immobilienscout24 (is24).

You can manage all items with TYPO3 and publish it on ebay or immobilienscout24 (is24).

Deal! for ebay

- publishes your items at the marketplace ebay
- updates your item on ebay automatically, if you update your item in the Quick Shop
- enables you to configure basic properties of your item for the marketplace ebay.

Deal! and Quick Shop – ebay ready-for-use

- Deal! is extending the TYPO3 Quick Shop with an interface for the marketplace ebay.
- Deal! enables you, to manage all your items with Quick Shop.

Deal! for immobilienscout24 (is24)

- publishes your items at the marketplace immobilienscout24¹
- items will updated by a cron job.

What does it not do?

Deal! isn't a web interface for managing items at ebay or at immobilienscout24 in principle.

- It doesn't substitute neither the ebay interface nor the immobilienscout24 interface.

Deal! isn't suited to manage items with complex specifications like

- complex calculated shipping costs
- cross selling
- variants

¹ This feature is limited for apartments for rent. It can extended for other real estate objects but PHP coding is needed.

Limitations

Synchronisation

Items are synchronised one way only – from DEAL! and Quick Shop respectively to ebay and immobilienscout.

- If you update your item in the Quick Shop, Deal! will update this item on ebay automatically.
- If you update a apartment for rent, a cron job of Deal! will update this item on immobilienscout24 depending on the cron job period.

Items aren't synchronised the way back – nor from ebay and neither from immobilienscout24 to TYPO3:

- If an item is sold in your Quick Shop, there isn't any effect to the marketplace ebay.
- If an item is sold on a marketplace, there isn't any effect to your Quick Shop.
- If you change the properties of an item in the marketplace like ebay, this hasn't any effect to the properties of the item in your Quick Shop

ebay

Marketplaces

Each ebay marketplace has different categories¹ and different shipping service costs.

Categories and shipping service costs are ready to use for:

- Germany - EBAY-DE/EUR (77)
- US - EBAY-US/USD (0)

See details at "Import the values for your marketplace" on page 34 below.

¹ Near by 20.000 records per marketplace

Requirements

ebay

You need ebay accounts. See "Requirements" on page 34 below.

immobilienscout24

You need immobilienscout24 accounts. See "Accounts" on page 36 below.

PHP

You need a PHP with a running Curl modul (php curl).

Quick Shop

If you like to use the Quick Shop, you need the extension Quick Shop¹.

TYPO3 Versions

Deal! is developed for and tested with

- TYPO3 6.1 and 6.2

Maybe it is running too in

- TYPO3 4.5, 4.6, 4.7

¹ See: <http://quick-shop.de/>. You can use Deal! for other shops too.

Deal! for ebay

Installation

Install and enable Deal!¹

Test it!

You can test Deal! immediately – without configuring the Extension Manager. See section "Test it!" on page 9 below.

Extension Manager

Configure Deal! with the Extension Manager.

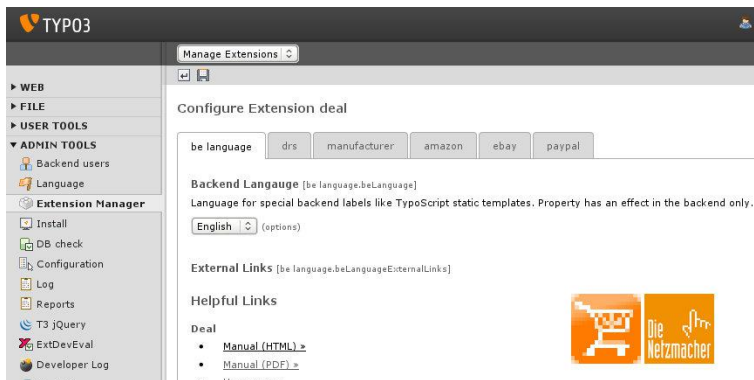


Illustration 6: Deal! extension manager

See details in the section "Extension Manager" on page 33 below.

Import values for your ebay marketplace

You are importing the needed values for your ebay marketplace supported by another Deal! Extension.

See details at "Import the values for your marketplace" on page 34 below.

Test it!

You can test Deal! immediately – without configuring the Extension Manager.

Page and plugins

Test Deal! and ebay with the developer plugins:

- Add a new page Deal!
- Add one of the both ebay plugins
 - Deal! [DEV] ebay 3 items
 - Deal! [DEV] ebay categories
- Add one of the both ebay Templates
 - Deal! [DEV] ebay 3 items
 - Deal! [DEV] ebay categories
- Configure the Templates with the TypoScript Constant Editor
 - [DEAL - DEV - EBAY 3 ITEMS]
 - [DEAL - DEV - EBAY CATEGORIES]

See details in the section "Plugins" on page 9 below.

Plugins

You don't need any ebay plugin for enable or update a Quick Shop item on an ebay marketplace.

¹ <http://typo3.org/extensions/repository/view/deal/>

Plugins are for testing and development only.

Deal! [DEV] ebay 3 items

Deal! [DEV] ebay 3 items for search with: TYPO3

TypoScript Constant Editor

- You configure the properties supported by TypoScript.
- See Constant Editor -> Category: [DEAL - EBAY DEV - GETTING STARTED]

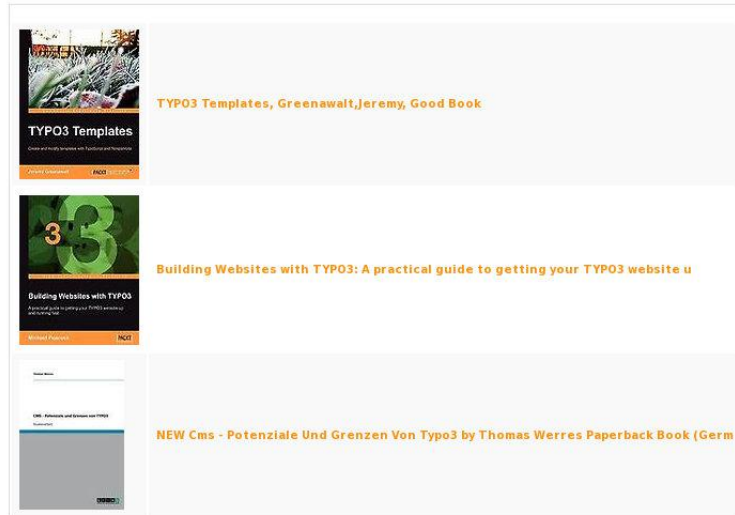


Illustration 7: Plugin Deal! ebay 3 items

Functionality

- These plugin displays 3 items from the ebay shop.
- It is a quick and easy way to check, if you can use the ebay shop within TYPO3 in principle.

Properties

- Search word for the items (like TYPO3)
- Maximum amount for the items price
- ebay shop (like EBAY-DE or EBAY-US)
- currency (like EUR or USD)

TypoScript Constant Editor

- You configure the properties supported by TypoScript.
- See Constant Editor -> Category: [DEAL - DEV - EBAY 3 ITEMS]

Requirements

- You need your application ID from ebay. See "Requirements" on page 34 below.

Deal! [DEV] ebay categories

Deal! [DEV] ebay categories

Configuring

- You configure the properties supported by TypoScript.
- See Constant Editor -> Category: [DEAL - EBAY DEV - GET CATEGORIES]

uid	pid	uid_parent	title
20081	0	20081	Antiques
550	0	550	Art
2984	0	2984	Baby
267	0	267	Books
12576	0	12576	Business & Industrial
625	0	625	Cameras & Photo
15032	0	15032	Cell Phones & Accessories
11450	0	11450	Clothing, Shoes & Accessories
11116	0	11116	Coins & Paper Money
1	0	1	Collectibles
58058	0	58058	Computers/Tablets & Networking
293	0	293	Consumer Electronics
14339	0	14339	Crafts
237	0	237	Dolls & Bears
11232	0	11232	DVDs & Movies
45100	0	45100	Entertainment Memorabilia
172008	0	172008	Gift Cards & Coupons
26395	0	26395	Health & Beauty

Illustration 8: Plugin Deal! ebay categories

Functionality

- These plugin displays categories from the ebay shop.
- It is a quick and easy way to check, if you can use the ebay shop within TYPO3 in principle.
- It is a draft for importing categories by CSV into your TYPO3 database.

Properties

- ebay marketplace (like Germany or US)
- Level limit
- Root category

TypoScript Constant Editor

- You configure the properties supported by TypoScript.
- See Constant Editor -> Category: [DEAL - DEV - EBAY CATEGORIES]

Requirements

- You need your Auth Key from ebay. See "Requirements" on page 34 below.

Form for an Item – [Deal! ebay]

The tab is called [Deal! ebay] by default. You have to save the form for any effect.

The screenshot displays the TYPO3 backend interface for editing a Quick Shop item. The left sidebar contains navigation menus for WEB, FILE, USER TOOLS, ADMIN TOOLS, and HELP. The main content area is titled 'Edit Quick Shop Item "Base cap (blue), 9.99" on page "Items"'. The 'Deal! ebay' tab is selected, showing various configuration options for the item's listing on eBay. The form includes sections for Item details (eBay item ID, condition, quantity), Category (selected and available items), Shipping (shipping method, costs, location), Time (dispatch time, duration of offer), Payment methods (selected and available items), Return policy, and Prompts. The bottom section, 'Powered by', lists helpful links and the developer's name.

Illustration 9: The tab [Deal! ebay] in the flexform of a Quick Shop item

This is the view for administrators.

Please configure the flexform view for editors by configuring a backend user group.

This item on ebay

Property	Description
This item on ebay	Status message with link to your item on the ebay marketplace.

Action

Property	Description
Action	Enable/Update: the item will be enabled or updated Cleanup: the item should be cleaned up (but this isn't possible because of ebay restrictions) Disable: the offer will be disabled
Mode	off: nothing will happen live: action will be executed, you can have ebay fees test: action will be checked only, possible fees are calculated (this isn't possible in some cases)

Item

Property	Description
Ebay item ID	ebay id of your item provided by ebay
Item condition	New New: others (see description) Refurbished by the manufacturer Refurbished by the seller Used For parts or not working
Quantity	If quantity is greater than 1, ebay customers can buy more than one item per offering. See "Shipping > Costs for every other item (incl. VAT)" below.
Category	ebay category. It isn't possible to select a category with subcategories. Categories depend on the selected ebay marketplace (see Extension Manager)

Shipping

Property	Description
Shipping	Shipping service. Shipping services depend on the selected ebay marketplace (see Extension Manager).
Costs for the first item (incl. VAT)	Costs for the shipping service for the first item including VAT.
Costs for every other item (incl. VAT)	Costs for the shipping service for each item from the second item including VAT. See "Item > Quantity" above.
From location	The location of the item / your stock / your company.

Time

Property	Description
Dispatch time (business days)	
Duration of the ebay offer	

Payment methods

Property	Description
Payment methods	Cash on pickup Paypal See description
Payment description	Payment methods are possible like: <ul style="list-style-type: none"> Payment in kind Payment with local currency

Return policy

Property	Description
Return options	Accepted (only). Details are delivered by ebay
Plus individual description	An individual description for the return options.

Log

Property	Description
Log	Log by ebay and TYPO3. You are allowed to remove the whole log.

Interface for Your Extension

Quick Shop

The interface for Quick Shop consists of the following files and parts:

- ext_tables.php
 - Requires ext_tables/tx_quickshop_products/marketplaces/ebay/ext_tables.php
- ext_tables.sql
 - Fields for extending the Quick Shop
 - MM tables needed by Deal! for the Quick Shop
- ext_tables/tx_quickshop_products/marketplaces/ebay/ext_tables.php
 - Contains the TCA configuration (flexform configuration).
 - Quick Shop fields are mapped in the "TCA ctrl" section, which are needed by Deal!
See: "Reference" on page 16 below.
- ext_tables/tx_quickshop_products/marketplaces/ebay/locallang_db.xml
 - Contains the localisation for the backend forms.

Other Shops and databases

You are welcome, to use Deal! for any other shop or database.

Please take the Quick Shop as a draft for an integration of another shop. See "Quick Shop" on page 15 above.

Reference

TCA ctrl

Deal! is an interface. It is ready to use for Quick Shop. And you should use it for every other shop too.

The section TCA ctrl is the connector and mapper of Deal! for Quick Shop and every other shop.

See "Interface for Your Extension" on page 15 above.

ebay – Overview

Property	Data type	Description
ebay	array	<p>Configuration of the Quick Shop items table (tx_quickshop_products). If you like to use Deal! for another shop, please replace tx_quickshop_products with the name of the item table of the other shop.</p> <p>Code:</p> <pre>\$TCA['tx_quickshop_products']['ctrl']['tx_deal'] = array('marketplaces' => array('ebay' => array('environment' => array('key' => \$confArr['ebayEnvironment'], // sandbox, production 'production' => array('token' => \$confArr['ebayProductionToken'] // obligate for // production environment), 'sandbox' => array('token' => \$confArr['ebaySandboxToken'] // obligate for // sandbox environment)), 'fields' => array('description' => array('datasheet' => 'datasheet', // optional (must be a TYPO3 table) 'description' => 'description', // obligate 'short' => 'short', // optional), 'ean' => 'ean', // optional 'filter' => array('category' => 'category', // optional 'dimension' => 'dimension', // optional 'material' => 'material', // optional), 'gross' => 'price', // obligate 'pictures' => 'image', // optional 'sku' => 'sku', // obligate: sku or uid 'title' => 'title', // obligate), 'manufacturer' => array('company' => \$confArr['manufacturerCompany']), 'marketplace' => \$confArr['ebayMarketplace'], 'paypal' => array('production' => array('email' => \$confArr['paypalEmail'] // optional), 'sandbox' => array('email' => \$confArr['paypalEmail'] // optional)),),),);</pre>

ebay.environment

Property	Data type	Description
ebay.environment	array	<p>All environment properties get their values from the extension manager. You have to change nothing but the name of the item table (tx_quickshop_products). Please copy an paste this code into your extension.</p> <p>Code:</p> <pre>\$TCA['tx_quickshop_products']['ctrl']['tx_deal'] = array('marketplaces' => array('ebay' => array('environment' => array('key' => \$confArr['ebayEnvironment'], // sandbox, production 'production' => array('token' => \$confArr['ebayProductionToken'] // obligate for // production environment), 'sandbox' => array('token' => \$confArr['ebaySandboxToken'] // obligate for // sandbox environment), ...), ...),);</pre>

ebay.fields

Property	Data type	Description
ebay.fields	array	<p>This is the field wrapper. Please look for the comments in the code below.</p> <p>ean: European Article Number</p> <p>If you like to use Deal! for another shop, please replace tx_quickshop_products with the name of the item table of the other shop.</p> <p>Code:</p> <pre>\$TCA['tx_quickshop_products']['ctrl']['tx_deal'] = array('marketplaces' => array('ebay' => array(... 'fields' => array('description' => array('datasheet' => 'datasheet', // optional (must be a TYPO3 table) 'description' => 'description', // obligate 'short' => 'short', // optional), 'ean' => 'ean', // optional 'filter' => array('category' => 'category', // optional 'dimension' => 'dimension', // optional 'material' => 'material', // optional), 'gross' => 'price', // obligate 'pictures' => 'image', // optional 'sku' => 'sku', // obligate: sku or uid 'title' => 'title', // obligate), ...),);</pre>

ebay.manufacturer

Property	Data type	Description
ebay.manufacturer	array	<p>The manufacturer property gets the value from the extension manager. You have to change nothing but the name of the item table (tx_quickshop_products). Please copy an paste this code into your extension.</p> <p>Code:</p> <pre>\$TCA['tx_quickshop_products']['ctrl']['tx_deal'] = array('marketplaces' => array('ebay' => array(... 'manufacturer' => array('company' => \$confArr['manufacturerCompany']), ...),),);</pre>

ebay.marketplace

Property	Data type	Description
ebay.marketplace	array	<p>The marketplace property gets the value from the extension manager. You have to change nothing but the name of the item table (tx_quickshop_products). Please copy an paste this code into your extension.</p> <p>Code:</p> <pre>\$TCA['tx_quickshop_products']['ctrl']['tx_deal'] = array('marketplaces' => array('ebay' => array(... 'marketplace' => \$confArr['ebayMarketplace'], ...),),);</pre>

ebay.paypal

Property	Data type	Description
ebay.paypal	array	<p>The paypal properties get their values from the extension manager. You have to change nothing but the name of the item table (tx_quickshop_products). Please copy an paste this code into your extension.</p> <p>Code:</p> <pre>\$TCA['tx_quickshop_products']['ctrl']['tx_deal'] = array('marketplaces' => array('ebay' => array(... 'paypal' => array('production' => array('email' => \$confArr['paypalEmail'] // optional), 'sandbox' => array('email' => \$confArr['paypalEmail'] // optional)), ...),),);</pre>

TCAdefaults

If you like to define default values for ebay properties of an item, please configure the PageTS – the page TypeScript – of the folder with the items.

See the snippet below.

Effect with enabled ebay mode only!

The ebay mode must be enabled und must not be off. If it is off, all default values won't have any effect.

Sample

```
TCAdefaults {
    // Default values for an item
    tx_quickshop_products {
        // ebay category: mattress
        tx_deal_ebaycategoryid = 131588
        // Shipping from location
        tx_deal_ebaylocation = 'Ibbenbüren'
        // ebay mode. If mode is 'off', default values won't have any effect
        tx_deal_ebaymode = test
        // Payment method
        tx_deal_ebaypaymentmethods = PayPal
        // Shipping service: DHL package
        tx_deal_ebayshippingservicecode = 17
        // Shipping costs for the first item: 18,00 EUR
        tx_deal_ebayshippingservicecosts = 18
    }
}
```

Deal! for immobilienscout24 (is24)

Installation

Install this extension.

Extension Manager

You don't need to configure anything.

Page

Add a page "Deal! immo24"

Set page properties:

- [Access] > In Menus [X] Hide
- [Behaviour] > Use as Container: Contains Plugin [Deal! immobilienscout24]

TypoScript

Add a template "+page_deal_immo24_XXX" to the page "Deal! immo24", where XXX is the id of your template.

Set template properties:

- [General] > Setup¹

```
config {
    # Code for German
    #language = de
    #locale_all = de_DE
    #htmlTag_langKey = de
    # Code for English
    language = en
    locale_all = en_GB
    htmlTag_langKey = en
}
```
- [Includes] > Include static (from extensions): [Deal [1] (deal)]

Plugin

Add a plugin "Deal! plugin immo24" to the page "Deal! immo24"

Set plugin properties:

- [Plugin] > Selected Plugin [Deal! immobilienscout24 certification]
- [Plugin] > [Live / Sandbox]
 - Mode [Sandbox]
 - Public Key: Your Auth-Sandbox-Key
 - Private Key: Your Auth-Sandbox-Secret
 - Mode [Live]
 - Public Key:
 - Private Key:

¹ Not needed, if you like the default language properties of your TYPO3 installation

Type: [TEST] Region

Set plugin properties:

- [Plugin] > [Application] > Type: [TEST] Region

Run the current page in the frontend.

If you get an empty page, please check, if the TypeScript template from above is included.

Deal! plugin immo24

sandbox

[Test] Plugin Regions with search word "Berlin"

This plugin should work proper in every case. If is display regions, everything is proper. It is a test, if a connection with immobilienscout24 is possible. A search word is obligate! If there isn't any hit, please test the plugin with the search word "Berlin".

- Berlin
- Berlin-Mitte (Mitte)
- Berlin-Charlottenburg (Charlottenburg)
- Berlin-Kreuzberg (Kreuzberg)
- Berlin-Prenzlauer Berg (Prenzlauer Berg)
- Berlin-Schöneberg (Schöneberg)
- Berlin-Friedrichshain (Friedrichshain)
- Berlin-Wilmersdorf (Wilmersdorf)
- Berlin-Neukölln (Neukölln)
- Berlin-Tiergarten (Tiergarten)
- Berlin-Steglitz (Steglitz)
- Berlin-Friedenau (Schöneberg)
- Berlin-Tempelhof (Tempelhof)

Illustration 10: Deal! plugin immo24 with the frontend result of the type [Test] region

Type: [TEST] Own logo / certificate – without a certificate

Set plugin properties:

- [Plugin] > [Application] > Type: [TEST] Own logo / certificate

Run the current page in the frontend.

You will get a warning prompt, because certificate is missing.

If you get an empty page, please check, if the TypeScript template from above is included.

Deal! plugin immo24

[Test] Plugin own logo

Error: there isn't any certificate.

Help: Your application isn't certified by immobilienscout 24. Please use this plugin in certification mode and certify the application. Tipp for debugging: take a look into the table typo3_extensions.tx_deal_immo24certificateSandbox.

Illustration 11: Deal! plugin immo24 with the frontend result of the type [Test] logo

Type: Certification

- Set plugin properties:
 - [Plugin] > [Application] > Type: Certification
- Run the current page in the frontend.
- If you get an empty page, please check, if the TypoScript template from above is included.

1. Submit immo24 user name

Deal! plugin immo24

sandbox

Plugin Certification

Certificate application

Your immo24 user name
 Obligate: your immo24 user name

Submit

The application isn't registered. Please submit the form from above. The table typo3_extensions.tx_deal_immo24certificateSandbox is empty

Illustration 12: Deal! immo 24 certification 1st step: Enter your immo24 user name.

2. Submit immo24 access data

IMMOBILIEN Der Marktführer:
SCOUT24 Die Nr. 1 rund um Immobilien

powered by

Anmelden oder kostenlos registrieren

☐ Neu bei ImmobilienScout24

E-Mail oder Benutzername
 E-Mail oder Benutzername

Passwort

[Passwort vergessen?](#)

☒ Eingeloggt bleiben?

Anmelden

oder

Mit Facebook anmelden

Einmal registrieren...
 ...und Sie suchen Ihre Wunschimmobilie leichter.

- Immobilien merken auf dem zentralen Merkzettel.
- Mehrere Suchaufträge abonnieren und verwalten.
- Auf allen Geräten die gleichen Informationen einsehen.

ImmobilienScout24 schützt Ihre Privatsphäre
 Ihre persönlichen Daten werden absolut vertraulich behandelt und keinesfalls unbefugt an Dritte weitergegeben.

Illustration 13: Deal! immo 24 certification 2nd step: login at immo24.

3. Get a certification key: Confirm the request

IMMOBILIEN Der Marktführer:
SCOUT24 Die Nr. 1 rund um Immobilien

Eine Applikation möchte sich mit Ihrem Account verknüpfen

Bitte bestätigen Sie, dass die Applikation mit Ihrem ImmobilienScout24-Account verknüpft wird.

Sind Sie nicht [Abmelden](#)

Ablehnen

Bestätigen

Illustration 14: Deal! immo 24 certification 3rd step. Confirm the application request.

4. Success prompt

Deal! plugin immo24

sandbox

Plugin Certification

Certificate application

Your immo24 user name

Success: the certificate is stored in the database.

The application is registered. This is the list of the user names:

Everything should be proper, if the user name is the user name of the immobilienscout24 account.
 If not, please remove the certificate in the TYPO3 backend.
 See table typo3_extensions.tx_deal_immo24certificateSandbox

Illustration 15: Deal! immo 24 certification 4th step: success prompt.

5. Test certificate

Set plugin properties:

- [Plugin] > [Application] > Type: [TEST] Own logo / certificate

Run the current page in the frontend.

If you get an empty page, please check, if the TypeScript template from above is included.

After checking the logo test, please reset the application type to:

- [Plugin] > [Application] > Type: Certification

Deal! plugin immo24

sandbox

[Test] Plugin own logo

This plugin should work proper, if your application is certified by immobilienscout 24. If your company logo isn't displayed, please use this plugin in certification mode and certify the application. Please check, if your immobilienscout24 account contains your company logo.

Your company logo



The URL of your logo

Certificate

Used certificate:

The application is registered. This is the list of the user names:

Everything should be proper, if the user name is the user name of the immobilienscout24 account.
 If not, please remove the certificate in the TYPO3 backend.
 See table typo3_extensions.tx_deal_immo24certificateSandbox

Illustration 16: Deal! plugin immo24 with the frontend result of the type [Test] logo

Certification

Please see Plugin > Type: Certification on page 22 above.

Please run the certification steps for the modes:

- Live
- Sandbox

Tasks / Cron Jobs

Deal! provides two tasks / cron jobs.

- One for testing
- One for export items to immobilienscout24

You enable a task by

- Modul: System > Scheduler
- Edit area: [Information]
Click the adding icon (1) of the task, you want to enable.

You manage the tasks with the TYPO3 scheduler.

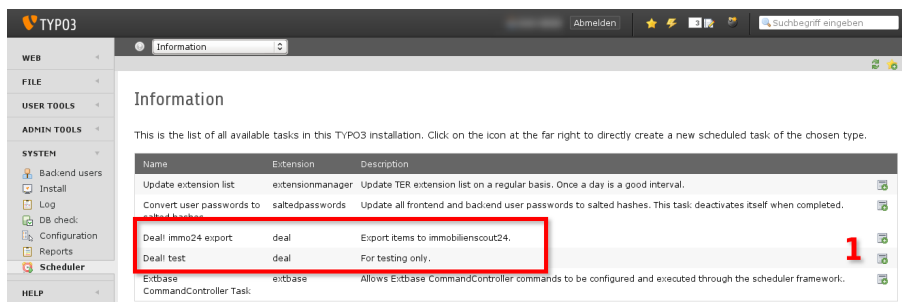


Illustration 17: Deal! tasks / cron jobs

Requirements

If you like to use the task immo24 export, you have to configure the table with your apartments-for-rent and the table with your contacts first. See "Interface for Your Extension" on page 29 below.

Deal! test (deal)

Requirements

There isn't any requirement.

Workflow

Add the task / cron job (see section above)

Configure the task like in the illustration below:

1. Disable it (it should run manually only)
2. Enter a frequency
3. Enter your e-mail-address

Scheduled tasks

Add task

Disable ☒

Class Deal! test

Type Recurring

Task group

Start (HH:MM DD-MM-YYYY) 18:37 25-08-2015

End (HH:MM DD-MM-YYYY)

Frequency (seconds or cron command) 300

Allow Parallel Execution ☐

Description

E-mail address of the administrator

Illustration 18: Configure the Deal! task Test

Execute the task like in the illustration below:

1. Select the task.
2. Klick the button [Execute selected task]
3. You should get some success prompts.

Deal! An e-mail is sent to:

Executed: Deal! test (deal)

Scheduled tasks

ID Task

Deal! test (deal)

Execute selected tasks

Illustration 19: Executed Deal! task Test

You should receive an e-mail from Deal! Please take a look in your e-mail-account.

Deal! immo24 export (deal)

Requirements

If you like to use the task immo24 export, you have to configure the table with your apartments-for-rent and the table with your contacts first. See "Interface for Your Extension" on page 29 below.

Workflow

Add the task / cron job (see section above)

Configure the task like in the illustration below:

1. Enter a frequency in seconds. For example: 300 seconds are 5 minutes.
2. Enter your e-mail-address
3. Set the report mode for e-mails
4. Set the mode: Live or Sandbox
5. Enter your keys
6. Enter the table, which contains the apartments for rent¹
7. Enter the table, which contains the fe_users²

Scheduled tasks

Edit task

Disable	<input type="checkbox"/>
Class	Deal! immo24 export (deal)
Type	Recurring
Task group	
Start (HH:MM DD-MM-YYYY)	19:56 25-08-2015
End (HH:MM DD-MM-YYYY)	
Frequency (seconds or cron command)	300
Allow Parallel Execution	<input type="checkbox"/>
Description	
E-mail address of the administrator*	
Report mode	e-mail in case of warnings and errors (recommended)
Mode	Sandbox
Live: public key*	
Live: private key*	
Sandbox: public key	
Sandbox: private key	
Table with appartments for rent	tx_legimmo_mietangebot (Mietangebot)
Table with contact persons	fe_users (Website User)
Clean up immobilienscout24 database	Remove unknown items (not known by Deal!) [recom]

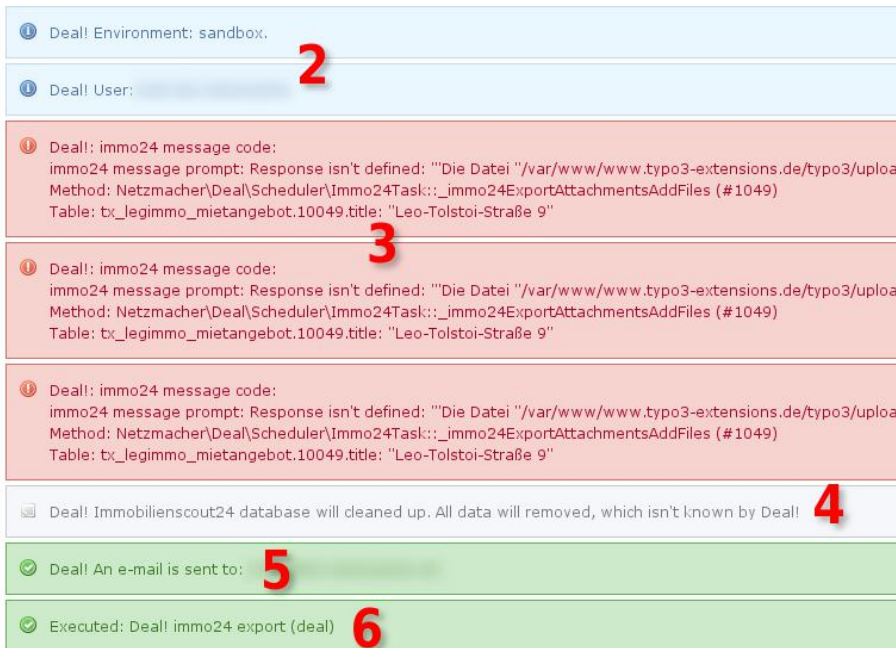
Illustration 20: Configure the Deal! task immo24 Export

¹ Table must be configured for Deal! for immobilienscout24. See "Interface for Your Extension" on page 29 below.

² Dito

Execute the task like in the illustration below:

1. Click the "Play"-Icon of the task. Or enable it by the checkbox and click the execute-button below.
2. You should get prompts with environment information.
3. In case of errors your get error prompts. In the illustration below some records had unproper links to images.
4. You should get some notice prompts.
5. In case of a sent e-mail, you get a prompt with the e-mail-address of the receiver.
6. Succes prompt.



1. Deal! Environment: sandbox.

2. Deal! User:

3. Deal!: immo24 message code:
immo24 message prompt: Response isn't defined: ""Die Datei "/var/www/www.typo3-extensions.de/typo3/uploa
Method: Netzmacher\Deal\Scheduler\Immo24Task::_immo24ExportAttachmentsAddFiles (#1049)
Table: tx_legimmo_mietangebot.10049.title: "Leo-Tolstoi-Straße 9"

3. Deal!: immo24 message code:
immo24 message prompt: Response isn't defined: ""Die Datei "/var/www/www.typo3-extensions.de/typo3/uploa
Method: Netzmacher\Deal\Scheduler\Immo24Task::_immo24ExportAttachmentsAddFiles (#1049)
Table: tx_legimmo_mietangebot.10049.title: "Leo-Tolstoi-Straße 9"

3. Deal!: immo24 message code:
immo24 message prompt: Response isn't defined: ""Die Datei "/var/www/www.typo3-extensions.de/typo3/uploa
Method: Netzmacher\Deal\Scheduler\Immo24Task::_immo24ExportAttachmentsAddFiles (#1049)
Table: tx_legimmo_mietangebot.10049.title: "Leo-Tolstoi-Straße 9"

4. Deal! Immobilienscout24 database will cleaned up. All data will removed, which isn't known by Deal!

5. Deal! An e-mail is sent to:

6. Executed: Deal! immo24 export (deal)

Scheduled tasks

	ID	Task
<input type="checkbox"/>	34	Org +ESAB XML Import (orgesab) [Admin: wildt@die-netzmacher.de]
<input type="checkbox"/>	36	Table garbage collection (scheduler) [Table: sys_log]
<input type="checkbox"/>	41	Browser - TYPO3 without PHP: geoupdate (browser) [Admin: wildt@die-netzmacher.de, table: tx_route_marker, test mode: disabled]
<input type="checkbox"/>	44	Deal! immo24 export (deal)
<input type="checkbox"/>	43	Deal! test (deal)

Illustration 21: Execute the Deal! task immo24 Export

You should receive an e-mail from Deal! Please take a look in your e-mail-account.

E-Mail Sample

DEAL! IS24-TASK

- o REPORT
- o STATISTIC
 - o TYPO3
 - o IMMOBILIENSCOUT 24
- o TECHNICAL DETAILS

REPORT

+++ INFO

Deal! Environment: sandbox.

Deal! User: *****

+++ ERROR

Deal!: immo24 message code:

immo24 message prompt: Response isn't defined: "'Die Datei "/var/www/www.typo3-extensions.de/typo3/uploads/tx_legimmo/mietangebot/a2278e_Haus_Leo_07-09.jpg" wurde nicht gefunden. Evtl. ist der Pfad oder Dateiname nicht korrekt.'"

Method: Netzmacher\Deal\Scheduler\Immo24Task::_immo24ExportAttachmentsAddFiles (#1049)

Table: tx_legimmo_mietangebot.10049.title: "Leo-Tolstoi-Straße 9"

...

+++ NOTICE

Deal! Immobilienscout24 database will cleaned up. All data will removed, which isn't known by Deal!

STATISTIC

TYPO3

```

All apartments for rent .....18
  no need for an update          ....0
All contacts .....4
  no need for an update          ....4

```

IMMOBILIENSCOUT 24

```

All apartments for rent .....18
  error                          ....0
  no need for an update          ....0
  success                        ...18
  New . . . . .                ...18
    disabled (10000)             ....0
    enabled (10000)              ...18
    disabled (10001)             ....0
    enabled (10001)              ...18
    error                        ....0
  Removed . . . . .            ....0
    error                        ....0
    success                      ....0
  Updated . . . . .            ....0
    error                        ....0
All contacts .....4
  error                          ....0
  new                            ....0
  no need for an update          ....4
  removed                       ....0
  updated                       ....0

```

+++ TECHNICAL DETAILS

UID: 44

Sitename: For TYPO3 Integrators

Site: https://typo3-quick-shop.de/

Called by: TYPO3 backend

tstamp: 2015-08-25 20:46:34 [1440528394]

maxLifetime: 1440

start: 1970-01-01 01:00:00 []

end: -

interval:

multiple: no

cronCmd: not used

Interface for Your Extension

Deal! for immobilienscout24 supports

- apartments for rent and
- contacts

Apartments for rent and contacts must be linked.

Configuration in principle

Deal! provides configuration samples at

- Resources/Private/Marketplaces/Immo24/samples/

Tree view

```

samples
├── fe_users
│   ├── ext_tables.php
│   ├── ext_tables.sql
│   └── locallang_db.xml
└── my_apartmentsforrent
    ├── ext_tables.php
    ├── ext_tables.sql
    ├── locallang_db.xml
    └── tca.php
    
```

Contacts

If you are using another table than fe_users for manage your contacts, please refer to the section fe_users below.

fe_users

Screenshot

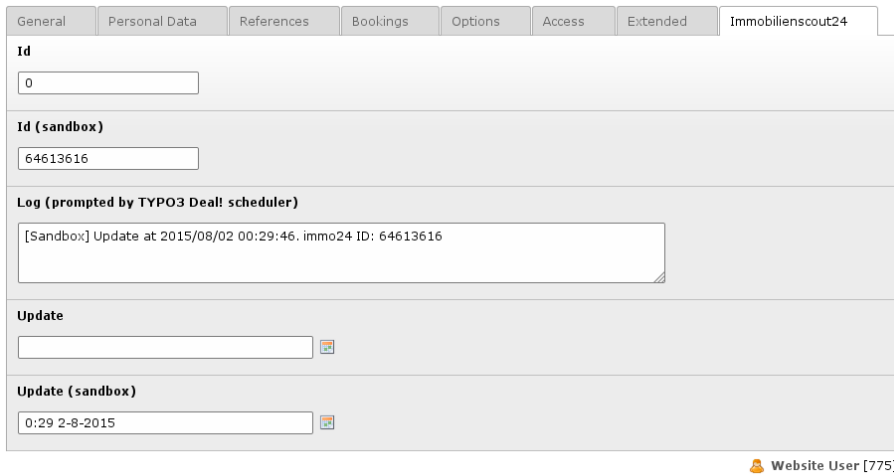


Illustration 22: Deal! extends the fe_user backend form with a div immobilienscout24

You have to extend your contact table with the fields

- immo24id
- immo24idSandbox
- immo24log
- immo24tstamp
- immo24tstampSandbox

This fields are needed to manage the export of your contacts.

Data will displayed in the backend form of a fe_user. See illustration above.

Overview

```
fe_users/
├── ext_tables.php
├── ext_tables.sql
└── locallang_db.xml
```

ext_tables.php

Configures the interface of Deal! for immobilienscout24.

Contains the field mapper for the fields of immobilienscout24 and your contact fields.

Evaluation is defined with patterns for regular expressions.

ext_tables.sql

Add some fields to the databse, which are needed by Deal! for immobilienscout24.

locallang_db.xml

Contains labels for the TCA, the backend form.

my_apartmentsforrent

my_apartmentsforrent is a placeholder for the label of your extension table.

Please replace my_apartmentsforrent with the label of your table in the samples and files from below.

Screenshot

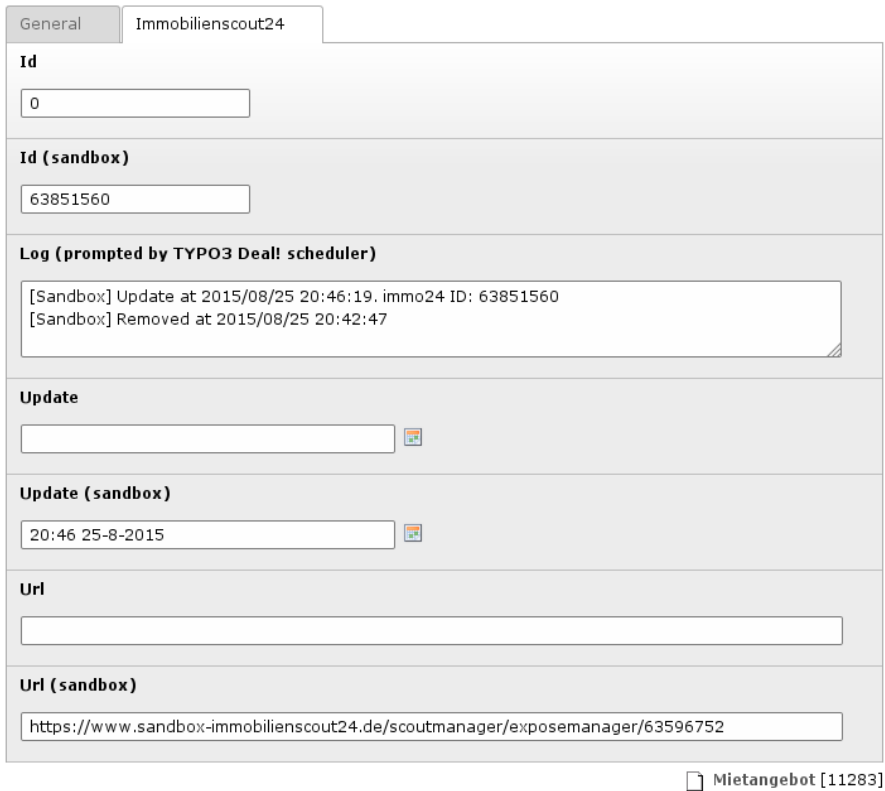


Illustration 23: Deal! extends the apartment-table backend form with a div immobilienscout24

You have to extend your apartments-for-rent-table with the fields

- immo24id
- immo24idSandbox
- immo24log
- immo24tstamp
- immo24tstampSandbox
- immo24url
- immo24urlSandbox

This fields are needed to manage the export of your contacts.

Data will displayed in the backend form of your apartments-for-rent-table. See illustration above.

Overview

```
my_apartmentsforrent/
├── ext_tables.php
├── ext_tables.sql
├── locallang_db.xml
└── tca.php
```

Configures the interface of Deal! for immobilienscout24.

Contains the field mapper for the fields of immobilienscout24 and your contact fields.

Evaluation is defined with patterns for regular expressions.

ext_tables.sql

Add some fields to the database, which are needed by Deal! for immobilienscout24.

`locallang_db.xml`

Contains labels for the TCA, the backend form.

`tca.php`

Contains the configuration for the backend form – the TCA (Table Configuration Array).

Extension Manager

Configuration of the extension manager has an effect for ebay only. It hasn't any effect for immobilienscout24.

Tabs

be language

Property	Description
Backend Language	Language for special backend labels like TypoScript static templates. Property has an effect in the backend only. Values: <ul style="list-style-type: none"> English German

drs

Property	Description
Logging	DRS – Development Reporting System. Enable the prompting to the Modul > Admin Tools > Log. SECURITY RISK! Private data like token will prompt to the log table.

manufacturer

Property	Description
Company	Name of your company

ebay

Property	Description
Environment	If no environment isn't selected, ebay is disabled. Each environment needs the keys below. BE AWARE: Production environment can effect costs on your ebay account! Values: <ul style="list-style-type: none"> [empty] Production Sandbox
Your marketplace	Country - Global ID/Currency (Site ID). See: https://developer.ebay.com/DevZone/merchandising/docs/Concepts/SiteIDToGlobalID.html BE AWARE: Categories and shipping service costs are provided by other Deal! extensions. See Manual below. Look for the section "ebay > Import values for marketplaces".
Error language	Australia (en_AU), Austria (de_AT), Belgium (Dutch) (nl_BE), Belgium (French) (fr_BE), Canada (en_CA), Canada (French) (fr_CA), China (zh_CN), France (fr_FR), Germany (de_DE), Hong Kong (zh_HK), India (en_IN), Ireland (en_IE), Italy (it_IT), Netherlands (nl_NL), Singapore (en_SG), Spain (es_ES), Switzerland (de_CH), United Kingdom (en_GB), United States (en_US)
Production Token*	OBLIGATED! Your token for the production environment. See your ebay account on https://developer.ebay.com/DevZone/account/default.aspx . See "Generate Token" on https://developer.ebay.com/DevZone/account/tokens/default.aspx . If you don't have a developer account, please register on https://developer.ebay.com/base/membership/signin/
Sandbox Token	Your token for the sandbox environment. It is obligated, if you like to use the sandbox. See your ebay account on https://developer.ebay.com/DevZone/account/default.aspx . See "Generate Token" on https://developer.ebay.com/DevZone/account/tokens/default.aspx . If you don't have a developer account, please register on https://developer.ebay.com/base/membership/signin/
Category Directory	Store ebay categories in the root directory (pid is 0). The root directory is recommended, if you are using one shop for the whole website only. Use [Item directories], if you are using more than one shop. You can use different categories per each shop. But you have to store the ebay categories for each shop manually. See manual below.

paypal

Property	Description
Production e-mail-address	The e-mail-address of your paypal account. It is needed, if you like to enable and update items on ebay. See https://www.paypal.com/
Sandbox e-mail-address	The e-mail-address of your sandbox paypal account. It is needed, if you like to test the enable and the update of your items on ebay without any fees. See https://www.sandbox.paypal.com/

Marketplaces

ebay

Costs¹

BE AWARE: all declarations are without any warranty!

If you are enabling or updating an item on ebay, you can have costs.

You will have further costs for e-payment.

You can eval the costs by Deal!, before you publish an item. Evaluation is without warranty.

Requirements

Accounts

You need the ebay accounts:

- ebay developer program²
- ebay shop³
- ebay sandbox⁴ – for testing Deal! on ebay without any fees

Keys

- <https://developer.ebay.com/DevZone/account/default.aspx>

Token

- <https://developer.ebay.com/DevZone/account/tokens/default.aspx>

Import the values for your marketplace

Supported marketplaces

Deal! provides categories and shipping service costs for each marketplace with an extra extension.

- Germany - EBAY-DE/EUR (77)
 - Deal! ebay values for marketplace Germany/77
 - Import the needed ebay values for the German marketplace! Import is done while enabling this extension.
 - See: http://typo3-deal.de/typo3conf/ext/deal_ebay_000_us/doc/manual.pdf
- US - EBAY-US/USD (0)
 - Deal! ebay values for marketplace US/0
 - Import the needed ebay values for the US marketplace! Import is done while enabling this extension.
 - See: http://typo3-deal.de/typo3conf/ext/deal_ebay_000_us/doc/manual.pdf

Non supported marketplaces

If you like to integrate a non supported marketplace into Deal!, please

- make a copy of the extension deal_ebay_000_us to deal_ebay_xxx_yy
- import the categories and shipping service codes to this extension
- maintain the Deal! files:
 - ext_tables.php
 - ext_tables.sql

¹ Without any warranty!

² <https://developer.ebay.com/base/membership/signin/>

³ <https://signin.ebay.com/>

⁴ <https://sandbox.ebay.com/> Register: <https://developer.ebay.com/DevZone/sandboxuser/>

- locallang_db.xml
- tca.php

You get a list of the needed categories by the Deal! plugin. See: "Deal! [DEV] ebay categories" on page 11 above.

You get a list of the shipping service codes at ebay.

See: <http://developer.ebay.com/DevZone/XML/docs/Reference/ebay/types/ShippingServiceCodeType.html>

If I should integrate the values for the marketplace, please send me an e-mail at <http://wildt.at.die-netzmacher.de/>.
This support isn't without fees.

Development

You can test requests supported by the API Test Tool:

- <https://developer.ebay.com/DevZone/build-test/test-tool/default.aspx>

immobilienscout24 (is24)

Costs¹

Costs are depending on your contract with immobilienscout24.

Requirements

Accounts

You need access to your personal API account. A valid immobilienscout24 account is needed.

- <https://rest.immobilienscout24.de/restapi/security/registration>

Keys

You will get the keys:

- API Key / Consumer Key
- API Secret / Consumer Secret

For Developers

Import-Export API

- Import-Export API
<http://api.immobilienscout24.de/our-apis/import-export.html>

Wiki

- Wiki of the is24 REST-API PHP SDK (German)
<https://github.com/ImmobilienScout24/restapi-php-sdk/wiki>

¹ Without any warranty!

Known Bugs

Error prompts after saving a new item

If you are saving a new item, you will get error prompts.

Reason

TYPO3 is generating the id for the new item while saving the new record and after the data are sent to the ebay interface.

Solution

Save a new item twice.

Item link to ebay is broken in TYPO3 6.2

The link to the item in the ebay shop is broken in the TYPO3 backend.

Further Information

Credits

Landesentwicklungsgesellschaft Thüringen

The German Landesentwicklungsgesellschaft Thüringen has contracted

- a part of Deal! for immobilienscout24

Website

- <http://www.leg-thueringen.de/>

Made in Nature

The German TYPO3 agency Made in Nature has contracted

- a part of Deal! for ebay

Website

- <http://made-in-nature.de/>

Other extensions published by Die Netzmacher

-  +AOE Linkhandler Configurator: Configure the AOE linkhandler supported by userinterfaces. Out-of-the-box templates for cal, org, tt_news and tt_products. Don't edit page TSconfig any longer.
<http://typo3.org/extensions/repository/view/linkhandlerconf/>
-  autositemap: A smart site-map optimised for the footer. It groups menus in columns. Great menus will get two columns. Configuration is based on TypoScript HMENU.
<http://typo3.org/extensions/repository/view/autositemap/>
-  Browser – TYPO3 without PHP. Develop your TYPO3 extension 8 times faster! You need one line TypoScript for a result list with a search form, a record browser and an index browser. Images are wrapped self-acting. SEO, Search Engine Optimization, is integrated. <http://typo3.org/extensions/repository/view/browser/>
-  Caddy – the TYPO3 shopping cart. You can use it for your own needs. You need a database with products or any other items only. You can install Caddy out of the box with one mouse click – see Quick Shop below.
<http://typo3.org/extensions/repository/view/caddy/>
-  Deal! – TYPO3 Quick Shop interface for the marketplace ebay. Manage all items with TYPO3 and publish it on ebay. Amazon is under construction.
<http://typo3.org/extensions/repository/view/deal/>
-  Flip it! offers lovely and smooth page flip transitions. It enables you to run over pages in PDF documents like in a real magazine. It is based on flash. Flipt it! can convert PDF documents to swf files automatically.
<http://typo3.org/extensions/repository/view/flipit/>
-  Green Cars (Grüne Autos) - Database optimized for ecological cars. It is a case study and demonstrates, how to get a complex database with the browser (see above) in three hours only.
http://typo3.org/extensions/repository/view/green_cars/
-  Jobmarket is a catalogue with job offers. Views, the a-z-browser, the page-browser, the search, social bookmarks and a lot of other stuff can configured by the Browser plugin with the mouse. Job Market hasn't any PHP code, it should be easy to adapt it to your needs.
http://typo3.org/extensions/repository/view/job_market/
-  Majordomo: For subscribing to and unsubscribing from a majordomo mailing list.
<http://typo3.org/extensions/repository/view/majordomo/>
-  Organiser – TYPO3 for the lobby and the organisers. Handle news, events, staff, headquarters, locations, workshops and a calendar with one extension. Sell online tickets! Install the Organiser with one mouse click!
<http://typo3-organiser.de/>
-  Quick Shop – the fastest shop in the history of TYPO3. Install it with one mouse click! Quick Shop is based on the browser (see above) and powermail.
<http://typo3-quick-shop.de/>
-  PDF Controller: Easy to install. Add to your HTML page the PDF-controller-button. Link from the button to the controller. Adjust the controller by mouseclicks. The PDF Controller supports CSS 3.
<http://typo3-pdfcontroller.de/>
-  Radial Search (Umkreissuche) – Enable the browsing through your data by geo location. 'Your data must have a latitude and a longitude. Address data can geocoded automatically by the Browser - TYPO3 without PHP.
<http://typo3.org/extensions/repository/view/radialsearch/>
-  Route – Publish your routes with GoogleMaps or OpenStreetMap. Routes have points of interest (POI). You can categorise and filter both: routes and POI. Address data can geocoded automatically.
<http://typo3.org/extensions/repository/view/route/>
-  seo_dynamic_tag: Search Engine Optimization for the title tag, the canonical tag and the meta tags author, description and keywords. Configuration by a user interface.
http://typo3.org/extensions/repository/view/seo_dynamic_tag/
-  TSconfig Pages and Users by extManager (extkey: tsconf): Configure the the eight most commonly used TSconfig porperties with the mouse - like page tree uids, activated extended view, activated clipboard, ...
<http://typo3.org/extensions/repository/view/tsconf/>

Helpful suggestions

If you have helpful suggestions please send an e-mail to <http://wildt.at.die-netzmacher.de>

Todo

Repair item link to ebay

The link to the item in the ebay shop is broken in the TYPO3 backend from TYPO3 version 6.2:

- <https://forge.typo3.org/issues/62174>

Change Log

7.0.0 New Feature

- * #67771: Interface for Immobilienscout24
 - * New table: tx_deal_immo24certificate
- * #i0036: Configuration samples
 - * fe_users
 - * my_apartmentforrent

Improvement

- * #i0035: Extension manager: update shop icon.
- * #i0034: Extension manager: tab for amazon is removed.
- * #i0033: New table tx_deal_immo24certificateSandbox
- * #i0032: File structure TYPO3 6.x

6.0.14 Improvement

- * #i0031: CI: res/images/favicon.ico
- * #i0030: state is set from alpha to beta

6.0.13 Bugfix

- * #i0029: tx_deal_ebayApi::initVarsEbayMode (#1234): Undefined value for ebay mode: ""
- tx_deal_ebayApi::initVarsEbayAction (#1178): Undefined value for ebay action: ""

6.0.12 Improvement

- * #i0028: CI
- * #i0027: Update for Quick Shop 6.0.12

1.0.4 Bugfix

- * #i0026: ext_tables.php: vat percent is moved from 0.19 to 19 and 0.07 to 7 (see #i0025)

1.0.3 Improvement

- * #i0025: Adding field vatRate / vatPercent (see #i0026)

1.0.2 Improvement

- * #i0024: Optimising labels

1.0.1 Feature

- * #i0023: Manage error code 73
- * #i0022: Manage error code 37
- * #i0021: TCA tx_deal_ebayitemid isn't read only any longer

1.0.0 Major Feature

- * #62175: Upgrade TYPO3 6.2

Bugfix

- #i0015: If backend is running in https, image URL get the https-protocol.

0.1.3 Improvements

- * #i0020: Title is moved from 'Deal! Quick Shop interface for ebay' to 'Deal! TYPO3 for ebay'

0.1.2 Improvements

- * #i0019: default values
- * #i0018: ebay error 290: you are not the owner
- * #i0017: subtype_value_field, subtypes_excludelist
- * #i0016: #i0015 is canceled
 - Reason: Without filled fields the user gets a lot of error and warning messages.
- * #i0015: required is removed from quick shop fields
- * #i0013: Extension Manager Labeling

Bugfix

- * #i0014: tx_deal_ebayApiBase::setEbayItemStatus (#1994): ebay status is undefined: ""
 - * reason: if an item isn't available any longer, ebay doesn't return any status
 - * add news status: isWoStatus

0.1.1 Improvements

- * #i0012: TCA > tx_deal_ebayaction > donothing: comment out

0.1.0 Manual

- * #i0011: Initial manual

Development

- * #i0010: Extension Manager

- * Category Directory
- * #i0009: ext_tables_static+adt.sql
 - * tx_deal_ebaycategories_000 (US)
 - * tx_deal_ebaycategories_077 (Germany)

Improvements

- * #i0008: Plugin Deal! [DEV] ebay 3 items

Cleanup

- * #i0007: Move
 - * plugins/marketplaces/ebay/samples/php/ -> plugins/marketplaces/ebay/dev/
 - * static/marketplaces/ebay/samples/php/ -> static/marketplaces/ebay/dev/
- * #i0006: Remove
 - * lib/marketplaces/ebay/samples/
 - * plugins/marketplaces/ebay/samples/php/GettingStarted_PHP_NV_XML/

0.0.3 Development

- * #i0005: ebay addItem – remove
- * #i0004: ebay addFixedPriceItem ready to use
- * #i0003: ebay addItem - step 1/2: framework

0.0.2 Development

- * #i0002: TCA for tx_quickshop_products - step 1/2: framework

0.0.1 Initial release

Illustration Index

Illustration 1: Deal! extends the Quick Shop with the tab [Deal! ebay]	3
Illustration 2: The executed Deal! task immo24 Export	4
Illustration 3: The item on Quick Shop (sample)	5
Illustration 4: The item on ebay (sample)	5
Illustration 5: Apartments for rent in the immo24 dashboard	5
Illustration 6: Deal! extension manager	9
Illustration 7: Plugin Deal! ebay 3 items	10
Illustration 8: Plugin Deal! ebay categories	11
Illustration 9: The tab [Deal! ebay] in the flexform of a Quick Shop item	12
Illustration 10: Deal! plugin immo24 with the frontend result of the type [Test] region	21
Illustration 11: Deal! plugin immo24 with the frontend result of the type [Test] logo	21
Illustration 12: Deal! immo 24 certification 1st step: Enter your immo24 user name.	22
Illustration 13: Deal! immo 24 certification 2nd step: login at immo24.	22
Illustration 14: Deal! immo 24 certification 3rd step. Confirm the application request.	22
Illustration 15: Deal! immo 24 certification 4th step: success prompt.	23
Illustration 16: Deal! plugin immo24 with the frontend result of the type [Test] logo	23
Illustration 17: Deal! tasks / cron jobs	24
Illustration 18: Configure the Deal! task Test	25
Illustration 19: Executed Deal! task Test	25
Illustration 20: Configure the Deal! task immo24 Export	26
Illustration 21: Execute the Deal! task immo24 Export	27
Illustration 22: Deal! extends the fe_user backend form with a div immobilienscout24	30
Illustration 23: Deal! extends the apartment-table backend form with a div immobilienscout24	31

Alphabetical Index

Apartments for rent	live	13	contacts	29
Interface	off	13	fe_users	30
Contacts	test	13	Tasks	24
Interface	Payment methods	13	immo24 export	26
Deal!	default	19	test	25
Fields	Paypal	13	TypoScript	20
Wrapper	Paypal	18	Interface	
Interface	TCA ctrl	18	Contacts	29
Other shops	Plugins		fe_users	30
Quick Shop	Deal! [DEV] ebay 3 items	10	Other Shops	15
TCA ctrl	Deal! [DEV] ebay categories	11	Quick Shop	15
Debugging	Production		Language	
DRS	Extension Manager	33	Backend Language	33
Default values	Quantity	13	Log	
Development	Return policy	14	DRS	33
DRS	Sandbox		ebay	14
Extension Manager	Extension Manager	33	Paypal	
ebay	Shipping	13	ebay	
Action	Costs	13, 34	Payment methods	13
Cleanup	default	19	Production	
Disable	SiteID		Extension Manager	33
Enable/Update	0	34	Sandbox	
API	77	34	Extension Manager	33
API Test Tool	Status message	13	TCA ctrl	18
Category	Time		PHP	
default	Dispatch time	13	Curl	8
Category Directory	Duration of the ebay offer	13	Plugins	
Extension Manager	Token		ebay	
Development	Developer Program	34	Deal! [DEV] ebay 3 items	10
API Test Tool	Production	33	Deal! [DEV] ebay categories	11
Environment	Sandbox	33	Quick Shop	
TCA ctrl	TCA ctrl	17	Interface	15
Error language	Errors		MM tables	15
Extension Manager	Save a new item	37	TCA	15
Form for an Item – [Deal! ebay]	Extension Manager	33	Requirements	8
Keys	fe_users		immobilienscout24	24
Developer Program	Interface	30	PHP	8
Location	Immobilienscout24		Scheduler	
default	apartments for rent	29	immobilienscout24	24
Log	Certification	22, 24	Shops	
Marketplace	Cron Jobs	24	Interface	15
EBAY-DE	e-mail	28	Synchronisation	7
EBAY-US	fe_users	30	Tasks	
Extension Manager	Installation	20	immobilienscout24	24
Germany	Plugin	20	Test	
TCA ctrl	Requirements	24	Immobilienscout24	
US	samples	29	Own logo	21
Mode	Scheduler	24	Region	21
default	Tables		TypoScript	
	apartments for rent	29	Immobilienscout24	20