

# Credit card transaction report

Q4

Q3

Q2

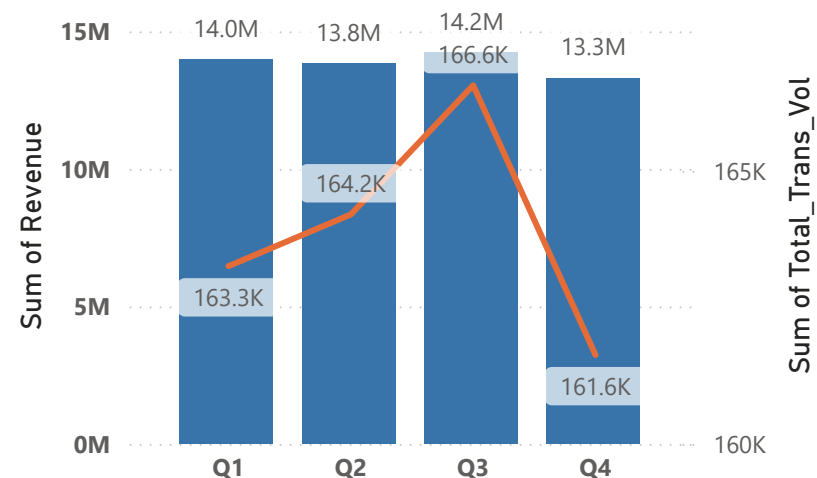
Q1

Week\_Start\_Date

All

## QTR Revenue and total transaction count

● Sum of Revenue ● Sum of Total\_Trans\_Vol



Revenue

55M

Amount

45M

Total Interest

8M

count

656K

Card_Category	Sum of Revenue	Sum of Total_Trans_Amt	Sum of Interest_Earned
Blue	46139398	36957875	6495888
Gold	2454072	2024078	373784
Platinum	1135608	953314	161629
Silver	5586332	4586746	812081
Total	55315410	44522013	7843382

F

M

Low

Med

High

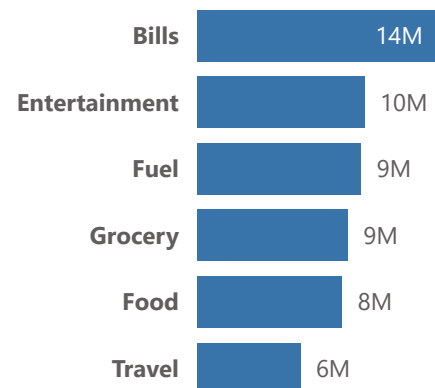
Silver

Blue

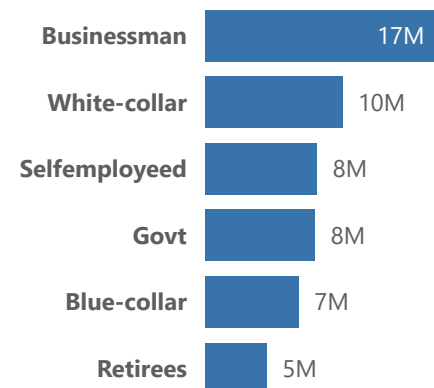
Gold

Plat...

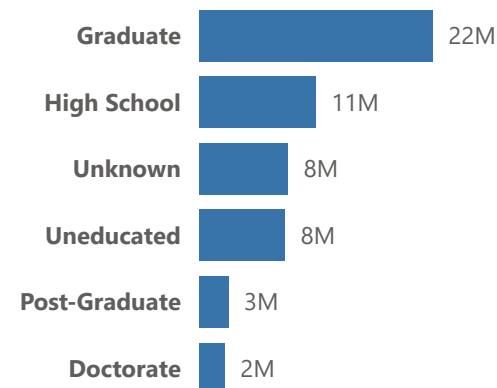
## Revenue by Exp Type



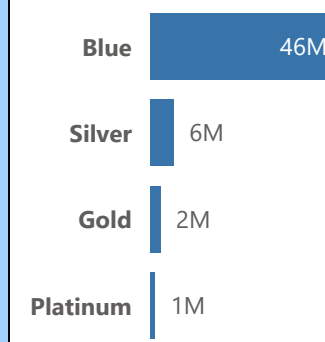
## Revenue by Job Type



## Revenue by Edu Type



## Revenue by card category



## Revenue by used chip

