

Credit Card Transaction Report

Q4

Q3

Q2

Q1

week_start_date

All

Revenue

57M

Total Interest

46M

Tran_Amount

8M

Trans... Counr

667K

Low

Med

High

F

M

Gold

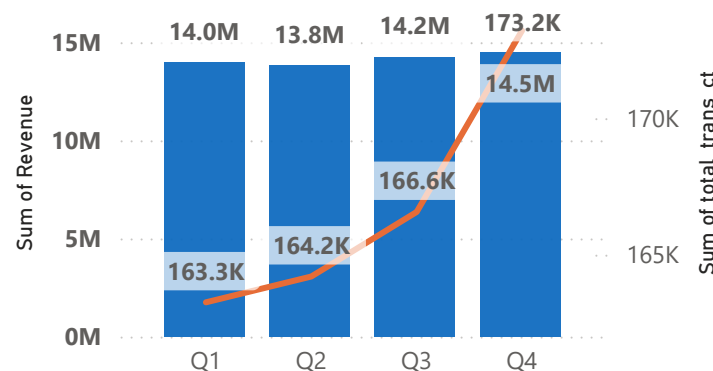
Silver

Blue

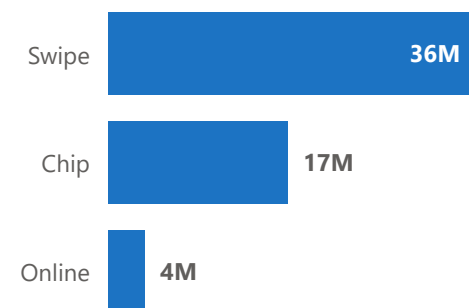
Platinum

QTR Revenue and total trans Count

Sum of Revenue Sum of total_trans_ct



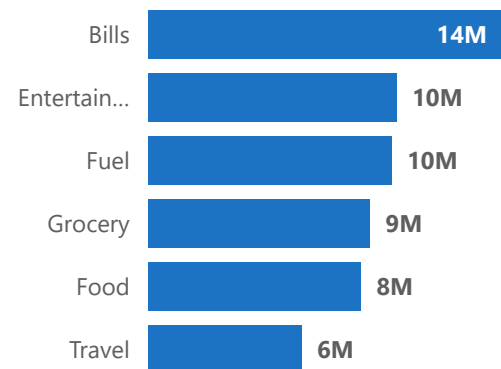
revenue by use Chip



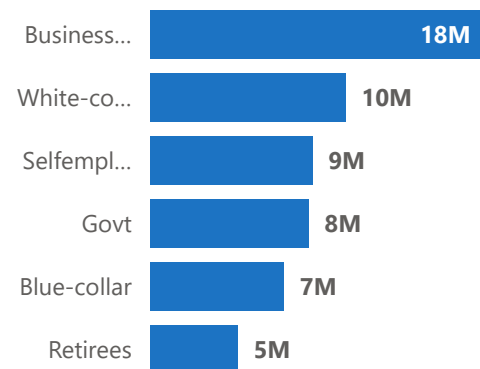
card_category Sum of Revenue Sum of total_trans_amt Sum of interest_earned

| | | | |
|----------|----------|----------|---------|
| Blue | 47188612 | 37840749 | 6614173 |
| Gold | 2533682 | 2091362 | 384755 |
| Platinum | 1135608 | 953314 | 161629 |
| Silver | 5659109 | 4647596 | 821923 |
| Total | 56517011 | 45533021 | 7982480 |

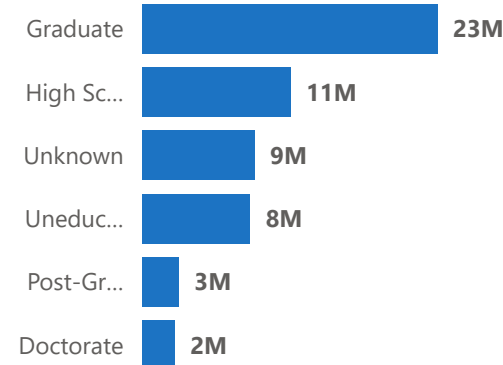
Revenue by expenditure_type



Education



Customer_job



Revenue by se Card

