



MOBILE SALES DASHBOARD



Mobile Model

All

Payment Method

All

Year, Quarter, Month, Day

2023

Dashboard

MTD Report

January

February

March

April

May

June

July

August

September

October

November

December

Total_Sales

253M



Total_Quantity

6K



Transactions

1K



Average_Price


39.73K



Year	Quarter	Total_Sales	Same Period Last Year
2023	Qtr 1	62889301	66946186
2023	Qtr 2	64392563	63949060
2023	Qtr 3	62957202	66594369
2023	Qtr 4	63075154	64500226
Total		253314219	261989840

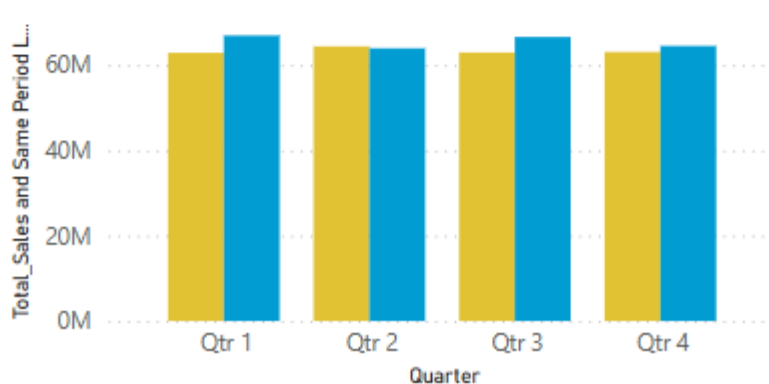
Total_Sales and Same Period Last Year by Year

● Total_Sales ● Same Period Last Year



Total_Sales and Same Period Last Year by Quarter

● Total_Sales ● Same Period Last Year



Total_Sales and Same Period Last Year by Month

● Total_Sales ● Same Period Last Year





MOBILE SALES DASHBOARD



Mobile Model

All

Payment Method

All

Year, Quarter, Month, Day

2022

Dashboard

Same Period
Last Year

January

February

March

April

May

June

July

August

September

October

November

December

Total_Sales

25M



Total_Quantity

592



Transactions

111

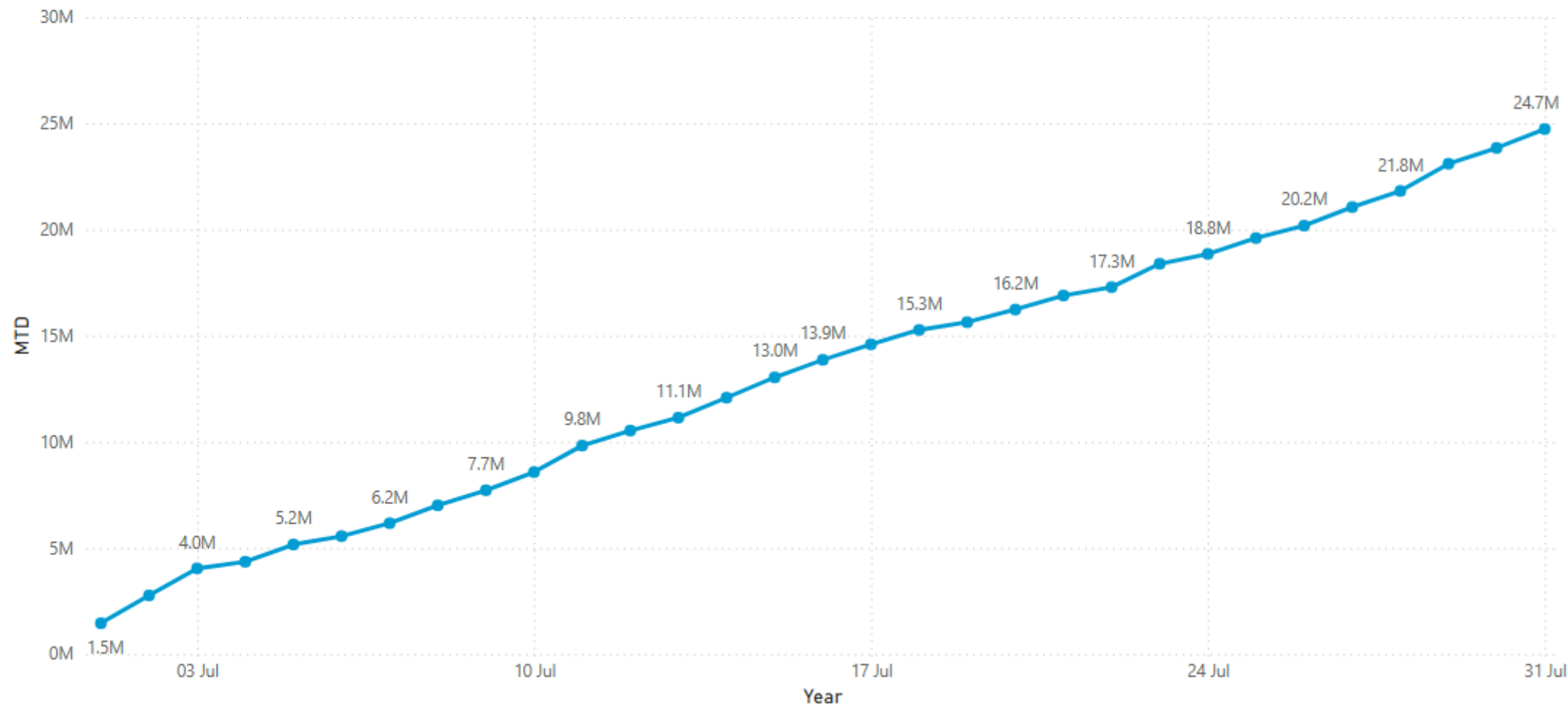


Average_Price

41.00K



MTD by Year, Quarter, Month and Day





MOBILE SALES DASHBOARD



Mobile Model

All

Payment Method

All

Year, Quarter, Month, Day

2023

Dashboard

MTD Report

January

February

March

April

May

June

July

August

September

October

November

December

Total_Sales

253M



Total_Quantity

6K



Transactions

1K



Average_Price

39.73K



Year	Quarter	Total_Sales	Same Period Last Year
2023	Qtr 1	62889301	66946186
2023	Qtr 2	64392563	63949060
2023	Qtr 3	62957202	66594369
2023	Qtr 4	63075154	64500226
Total		253314219	261989840

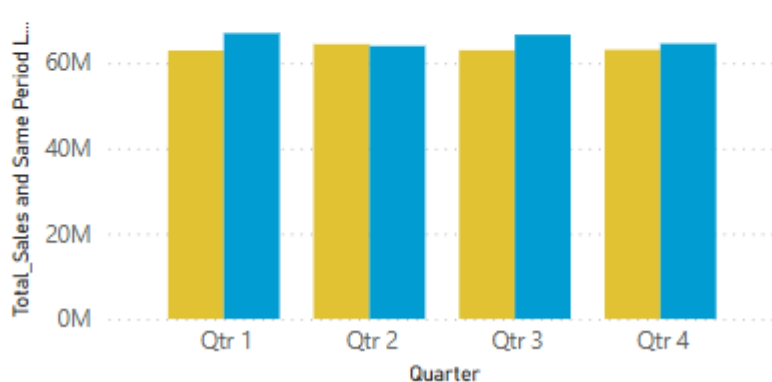
Total_Sales and Same Period Last Year by Year

● Total_Sales ● Same Period Last Year



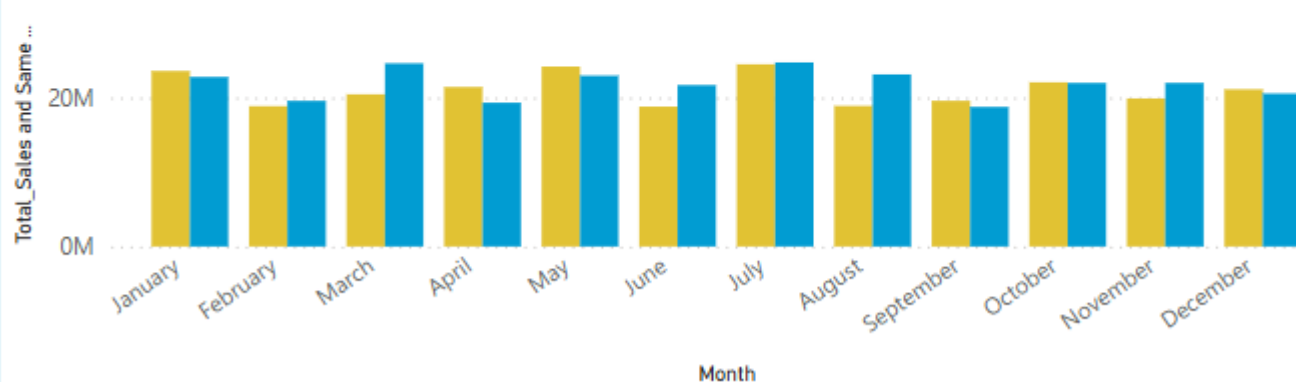
Total_Sales and Same Period Last Year by Quarter

● Total_Sales ● Same Period Last Year



Total_Sales and Same Period Last Year by Month

● Total_Sales ● Same Period Last Year





Sales_Data



Brand

City

Σ Customer Age

Customer Name

Σ Customer Ratings

Date



Mobile Model

Payment Method

Σ Price Per Unit

Rating Status

Σ Transaction ID

Σ Units Sold

Average_Price

MTD

Same Period Last Year

Total_Quantity



Custom_Calendar



Date

Day Name

Collapse ^

*



1