

Company

Year

Month

State

All

All

All

All

\$538.95M

Revenue

\$111.99M

Expenses

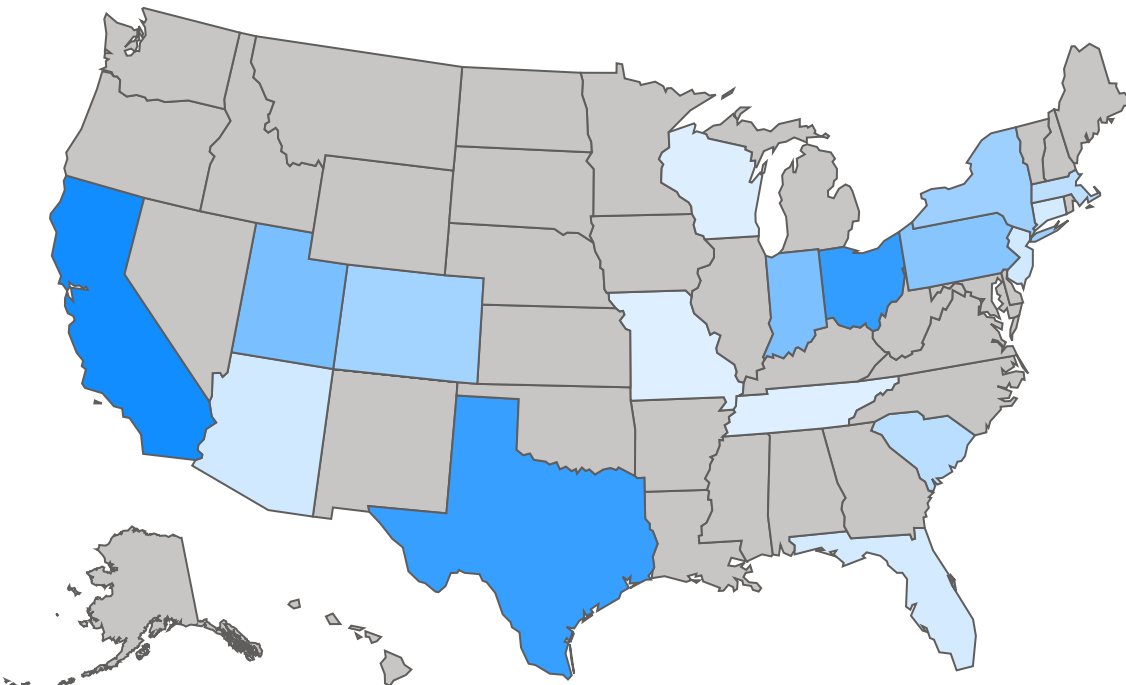
8766

EmplloveesQty

108K

CustomersQty

Revenue By State



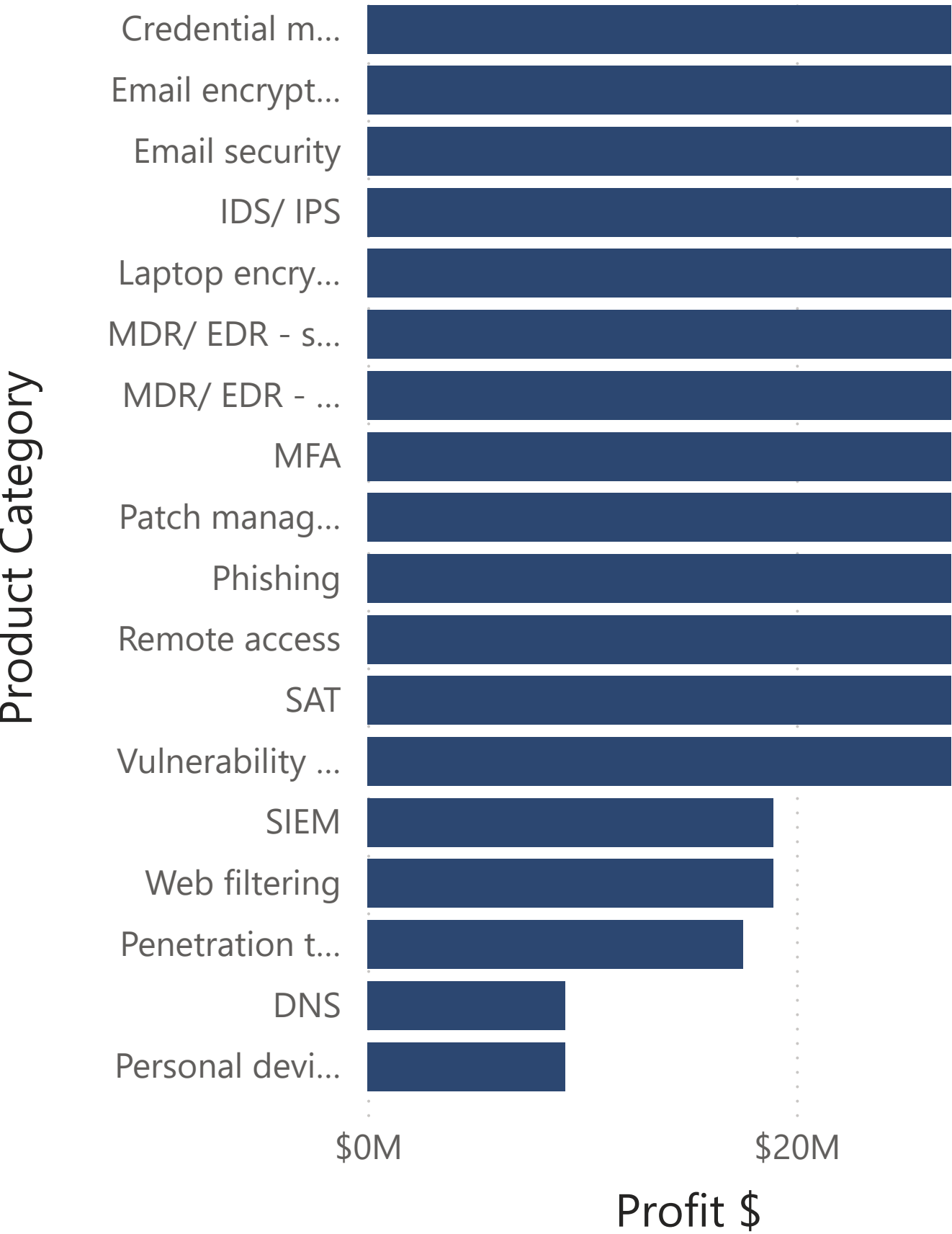
Revenue by Company

Company Name	Revenue
Horizon Investme...	\$83,378,164
DreamScape Grap...	\$65,960,849
Harbor Light Media	\$65,411,290
Glow Media	\$63,293,697
Quantum Solutions	\$49,210,994
Total	\$538,946,361

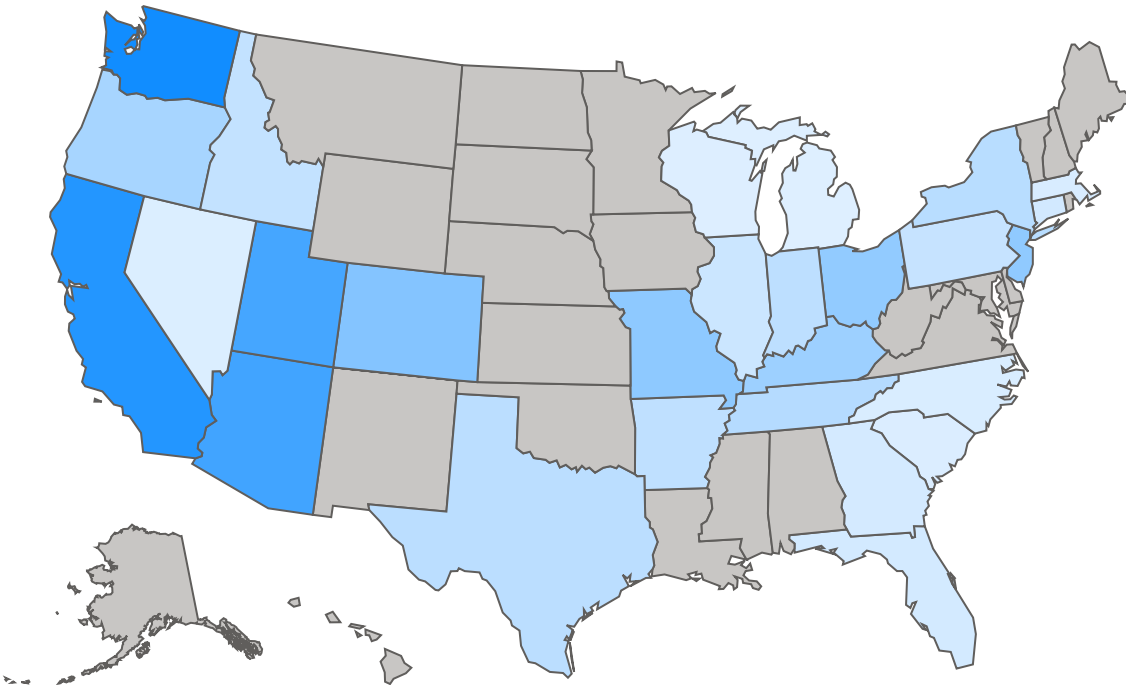
Agents Quantity by Company

Company Name	AgentsQty
Quantum Solutions	617948
Blue Ridge Enterp...	561334
Glow Media	558740
EverGreen Lawns	541777
Horizon Investme...	529242
Total	5432541

Profit \$ by Product Category



Total Employees By State



Total Employees By Company

Company Name	EmployeesQty
Catalyst Tech	414
DreamScape Graphics	406
Quantum Solutions	398
Blue Ridge Enterprises	391
Harbor Light Media	309
Total	8766

Quantity Sold by Company

Name	QtySold
Dynamo Fitness	767185
Dynamic Mobile ...	719943
Agile Dynamics	568044
Cyber Solutions	540634
CloudNine Tech	520030
Total	3832239

Revenue Details Report

Revenue overview

\$538.95M

Revenue

\$111.99M

Expenses

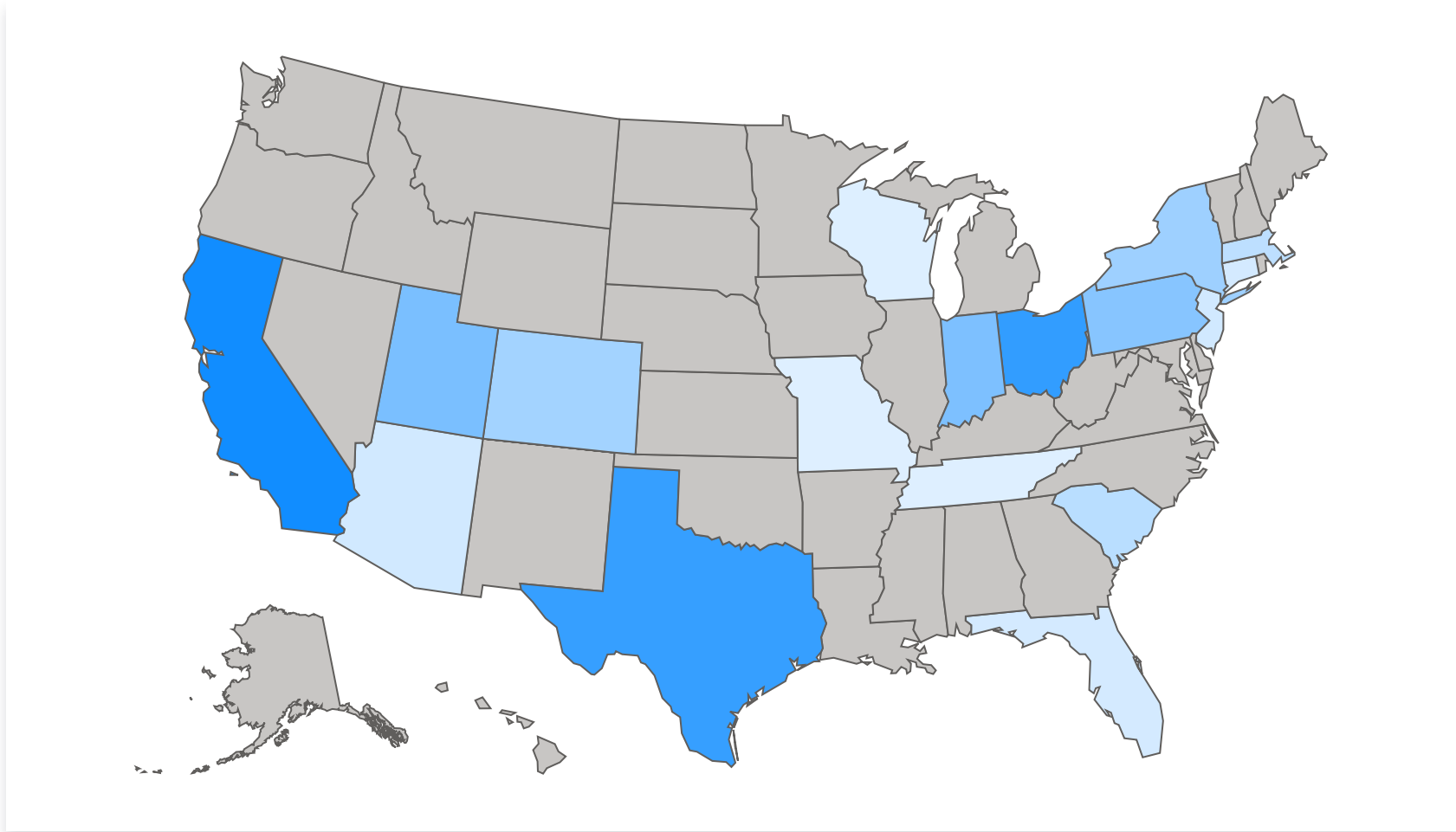

20.53%

Average Profit %

42.02%

Average Gross Margin %

Total Employees by State



Company Name

Year

Month

State

All

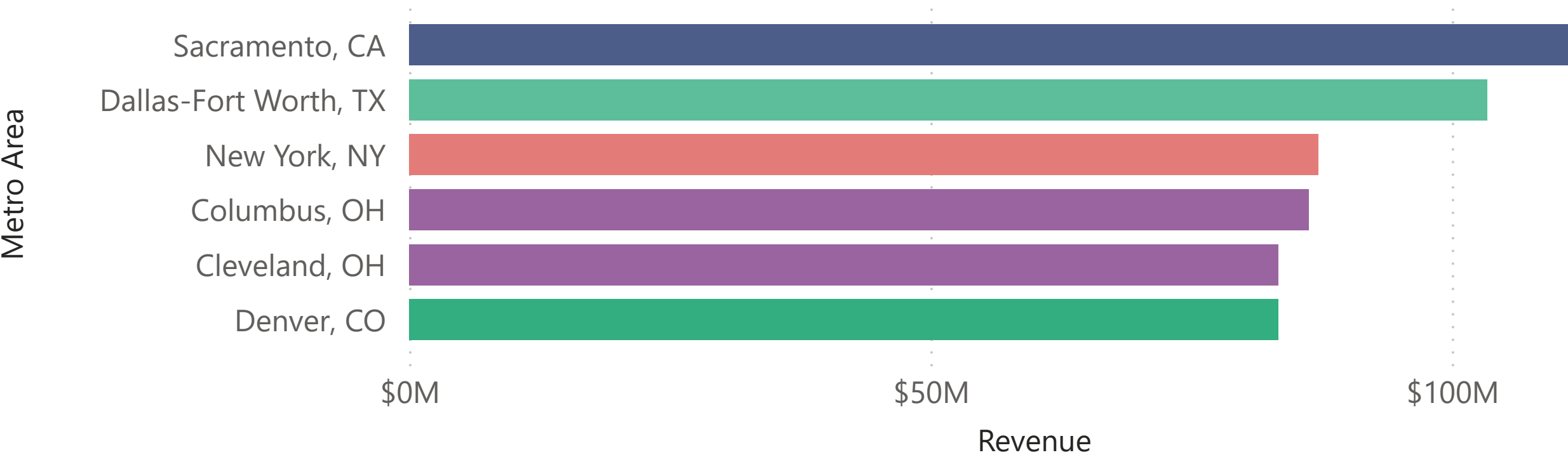
All

All

All

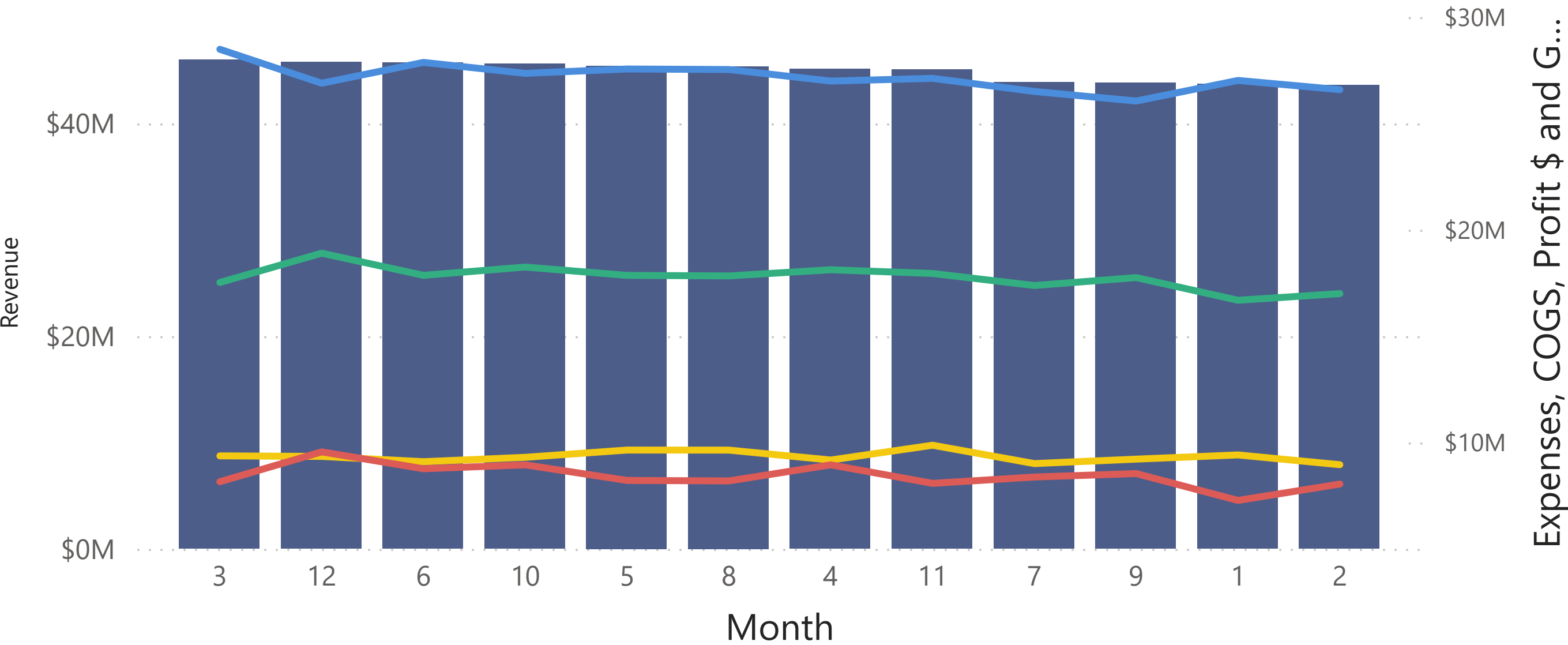
Revenue by Area

AZ CA CO CT FL IN MA MO NJ NY OH ON PA SC TN TX UT WI



Revenue, Expenses, COGS, Profit \$ and Gross Margin \$ by Month

Revenue Expenses COGS Profit \$ Gross Margin \$



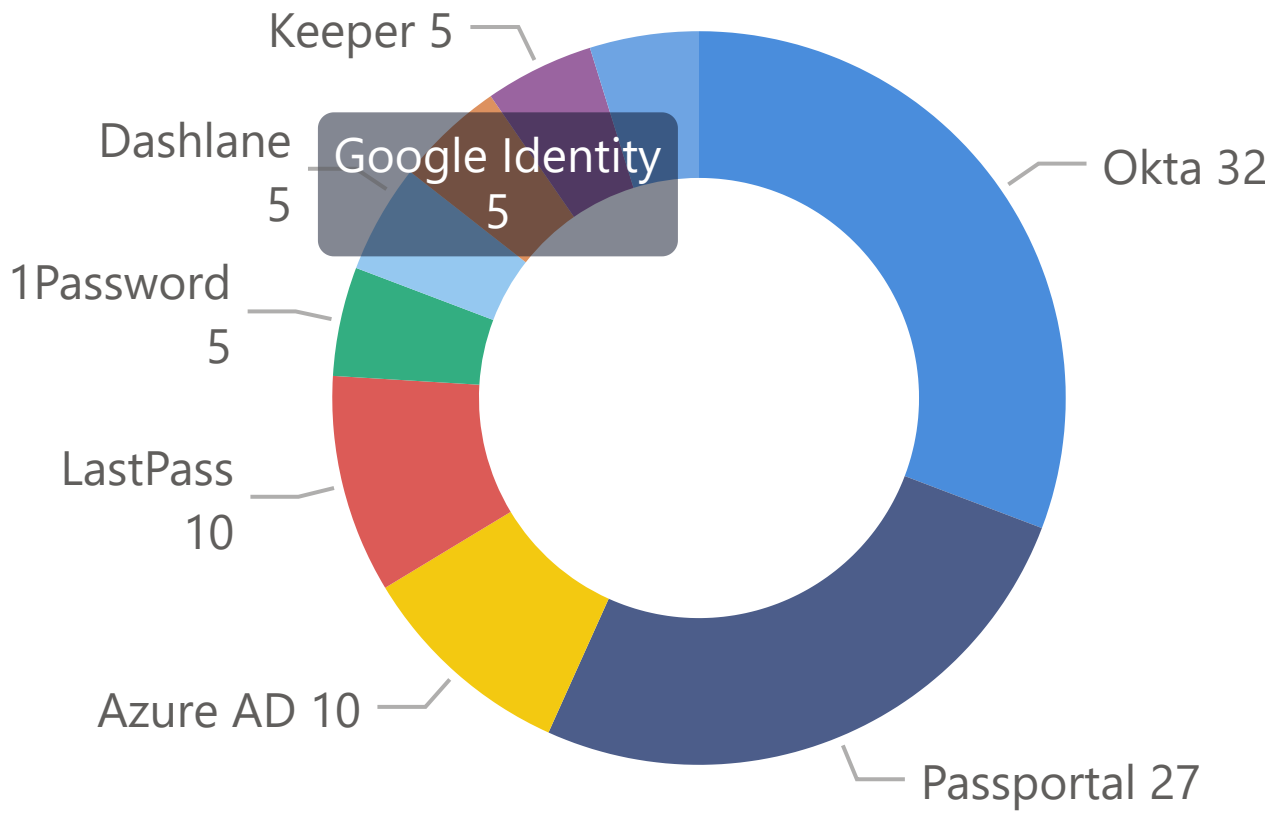
Tech Stack

Break Down

Service Categories

- Communication Services
- Identity and Access Management**
- Infrastructure Management
- Operational Management
- Other
- Productivity and Collaboration
- Security Solutions

Count comparision of service categories



Company Name

Year

Month

State

All

All

All

All

Name

Identity Management

Password / Secret Management

Agile Dynamics	Okta	Passportal
Apex Systems	Okta	Passportal
Beacon Learning Academy	Okta	Passportal
Blossom Botanicals	Okta	Passportal
Blue Ridge Enterprises	Google Identity	1Password
Catalyst Tech	Okta	Dashlane
CloudNine Tech	Okta	Passportal
Crystal Clear Water	Okta	Passportal
DreamScape Graphics	Okta	Keeper
Driftwood Studios	Okta	Passportal
Dynamo Fitness	Okta	Passportal
Echo Valley Farms	Okta	Passportal
EverGreen Lawns	Azure AD	LastPass
Flare Electronics	Okta	Passportal
Fusion Design	Azure AD	LastPass
Glow Media	Google Identity	1Password
Gravity Space Labs	Okta	Passportal
Harbor Light Media	Okta	Passportal
Horizon Investments	Okta	Dashlane
Infinity Builders	Okta	Keeper
JetStream Software	Azure AD	LastPass
Keystone Consulting	Azure AD	LastPass

Location Details Report

Locations overview

Company

All

Country

All

State

All

City

All

Metro Area

All



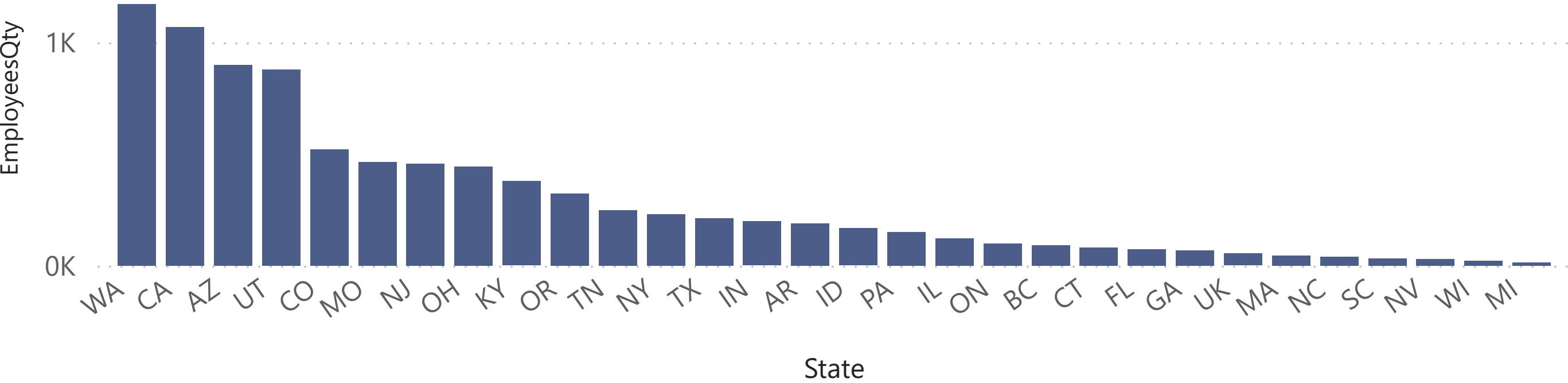
8766

EmployeesQty

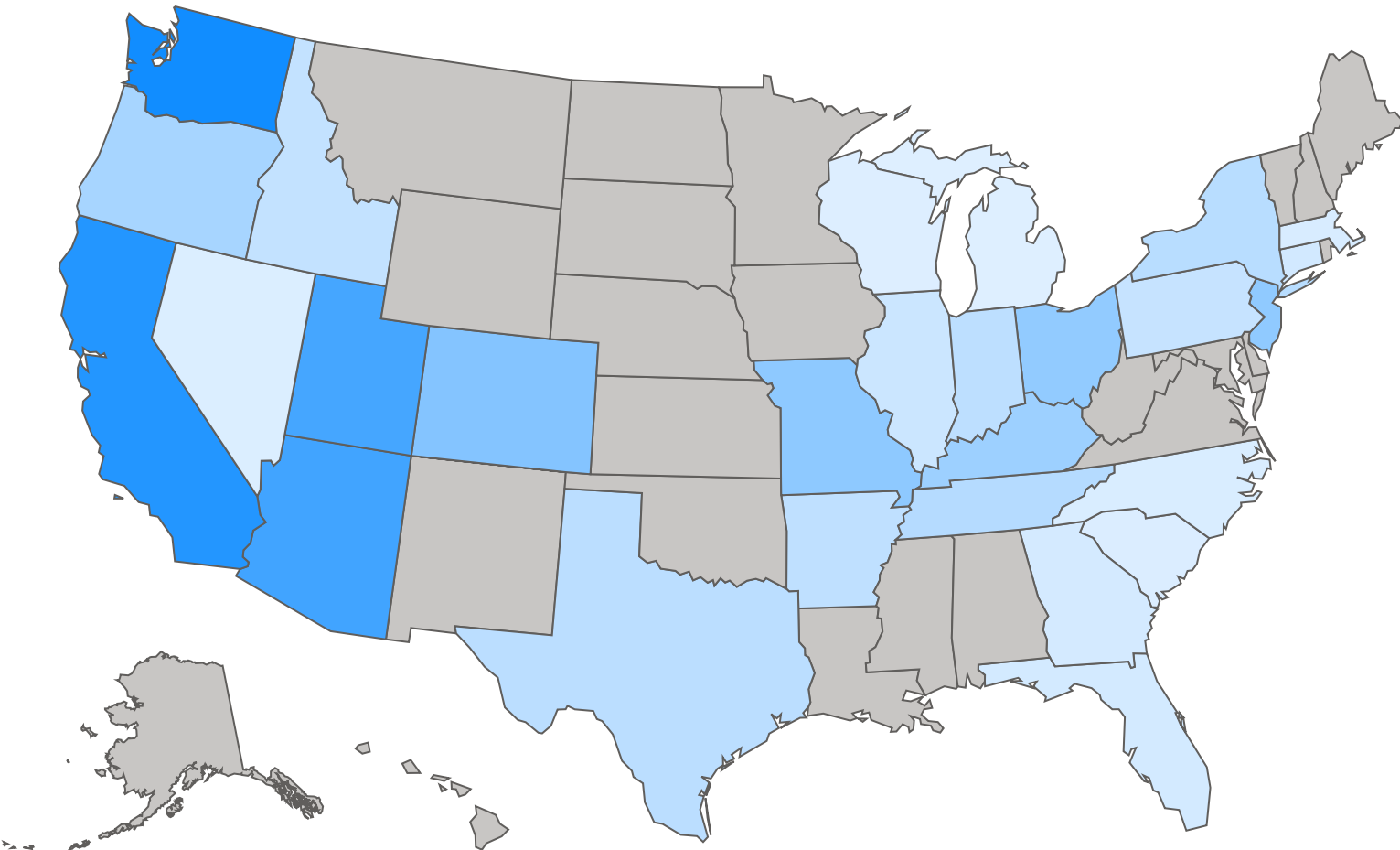
108K

CustomersQty

EmployeesQty by State



Employees by State



Revenue by Company

Company Name			State	Revenue
Name				\$4,044,387
EverGreen Lawns			NY	\$37,973,278
Infinity Builders			MO	\$38,004,376
Fusion Design			OH	\$38,450,893
Catalyst Tech			CA	\$45,371,553
Blue Ridge Enterprises			AZ	\$47,846,880
Quantum Solutions			IN	\$49,210,994
Glow Media			IN	\$63,293,697
Total			AR	\$538,946,361

Product Details Report

Product overview

Company Name

Year

Month

State



All



All



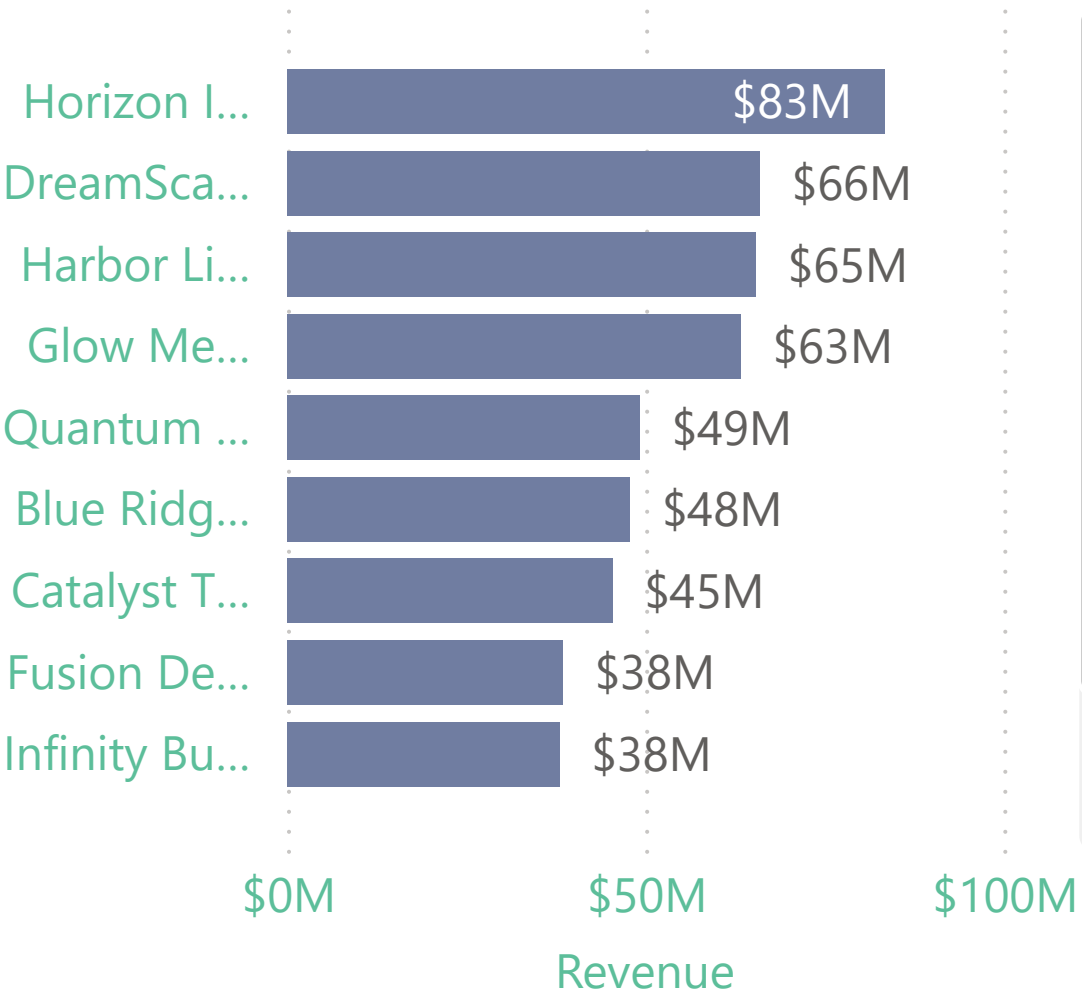
All



All



Revenue by Company



Agents Quantity By Company



Product Category



Credential management

Vendor Product



Keeper

Company Name



DreamScape Graphics
\$65,960,849

Credential management
\$160,543,396

Keeper
\$65,960,849

Email encryption
\$160,543,396

IT Glue
\$49,210,994

Email security
\$160,543,396

LastPass
\$45,371,553

Revenue
\$160,543,396

IDS/ IPS
\$160,543,396

Laptop encryption
\$160,543,396

MDR/ EDR - server
\$160,543,396

MDR/ EDR - workstation
\$160,543,396

MFA
\$160,543,396