

Employee Attendance & Remote Work Metrics Dashboard

April 22

June 22

May 22

PRESENT %
171.92...

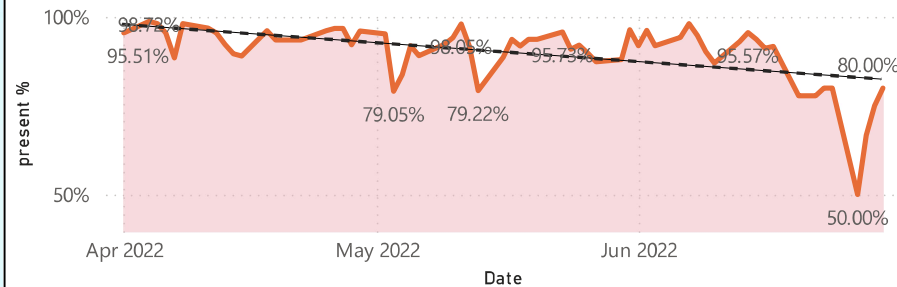
WFH %
11.97%

SL %
2.01%

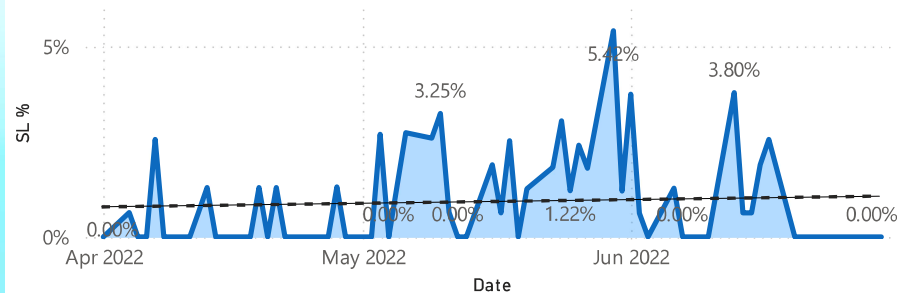
Name	present %	Present Days	WFH %	SL %
Aditya Walls	200.00%	28	7.14%	0.00%
Adriel Pace	177.42%	55	5.45%	0.00%
Adyson Moyer	179.03%	56	11.71%	0.00%
Alexander	157.14%	22	100.00%	0.00%
Alyson Huber	260.00%	13	0.00%	0.00%
Ana Little	143.33%	43	2.33%	3.33%
Andrew Cummings	166.67%	20	40.00%	0.00%
April Ayers	174.19%	54	0.00%	3.23%
Total	171.92	4102	11.97%	2.01%

Employee Code	Friday, April 01, 2022	Monday, April 04, 2022	Tu
Atq -331	HPL	WFH	W
Atq -334	P	P	P
Atq -335	P	P	P
Atq -343	P	P	P
Atq -348	P	P	P
Atq -349	P	P	P
Atq -350			
Atq -361			
Atq -362			
Total	HML	HPL	H

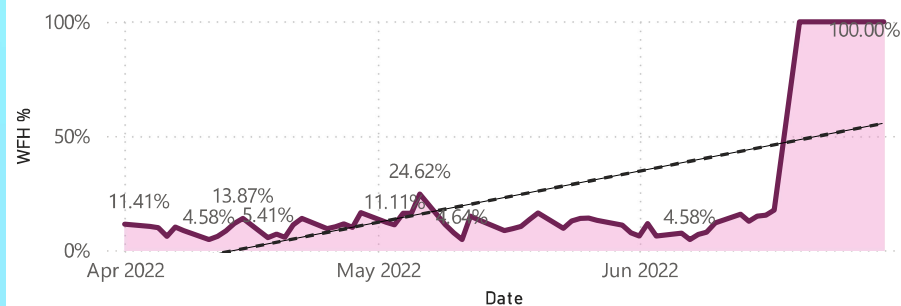
present % by Date



SL % by Date



WFH % by Date



day of weak	present %
Tue	93.49%
Mon	93.46%
Wed	92.87%
Thu	91.46%
Fri	90.88%
Total	171.92%

day of weak	SL %
Mon	1.59%
Tue	1.20%
Thu	1.03%
Wed	0.92%
Fri	0.69%
Total	2.01%

day of weak	WFH %
Fri	14.59%
Mon	10.77%
Thu	13.73%
Tue	10.13%
Wed	10.53%
Total	11.97%